## DETAILED RESULTS OF ELECTIONS TO THE PROVINCIAL ASSEMBLY OF THE PUNJAB

## COMPOSITION OF THE PROVINCIAL ASSEMBLY, PUNJAB

Year of General Elections	Muslim Seats	Seats Reserved for Non-Muslims	Seats Reserved for Women	Total Membership
1985	240	8	12	260
1988	240	8	12	260
1990	240	8		248
1993	240	8	=	248
1997	240	8	_	248

	1997				1993				1990				1988		
Si. No.	Names of contesting cand with party affiliation		Votes polled	Sl. No.	Names of contesting candi with party affiliation		Votes polled	SI. No.	Names of contesting car with party affiliation		Votes polled	SI. No.	Names of contesting candida with party affiliation	nes	Votes polled
	PP-1 Rawalpindi-1				PP-1 Rawalpindi-I				PP-1 Rawalpindi-I				PP-1 Rawalpindi-1		
Į,	Begum Zari Zafar	PML (J) (Chatha)	234		L.Haji Mohammad Saleem Shahid Saraf	ANP	36	1.	DR. MUHAMMAD AFZAL EZAZ	Ωī	39,054	ţ.	Mr. Ejaz Rafi Butt.	IND	708
2	Haji Ghulam Mustafa Awan	IND	31	2	Dr. Muhammad Afzal Ezaz	PIF	3,348	2.	Mr. Ali Asghar Kiani	PDA	21,370	2.	Mr. Tanveer Iqbal Pasha	PQM/	77
3.	SARDAR MUHAMMAD NASEEM KHAN	PML (N	37,551	3.	SYED ZAFAR ALI SHAH	PLM (	(N) 40,658	3.	Mr. Sultan Ahmad Siddiqui	IND	570	3.	Ch. Nawaz-ul-Haq	IND	5.333
4.	Syed Sakheer Hussain	PPP	12,089	4.	Syed Kabir Ali Atceq Riaz Wasti	PPP	25,557	4.	Malik Fiaz Ahmed	PAT	204	-4.	Haji Pervez Khan	IND	6.217
6	Mr. Shehbaz Ali Janjua	IND	289	5.	Mr. Abdul Rauf Awan	IJМ	443	5.	Mr. Muhammad Sarfraz	JUI (F)	191	5.	Haji Saleem Shahid	PDP	106
6.	Mr. Amir Mehmood Kiani	PTI	2,441		Mr. Muhammad Farooq Gul	HPG	290					6.	DR, MUHAMMAD AFZAL EZAZ	Ш	27,452
7.	Mr. Abdullah Khan	IND	1,884	7.	Malik Muhammad Nawaz	IND	134					7.	Syed Kabeer Ali Ateeq Riaz Wasti	PPP	23,559
8.	Mr. Muhammad Anwar Abbasi	IND	1,620									8.	Mr. Abdul Majeed Abbasi	IND	3,028
9.	Mr. Muhammad Farooq Gul Chaudary	IND	77									9, 10,	Mr. Muhammad Anwar Abbasi Mr. Muhammad Rati Butt	IND PAI	382 287
		Valid Rejected	56,216 796				70,466 439				61,389 332				67,149 567
		Total	57.012				70,905				61,721				67,716
	Registered voters		1.77,891				1.71,108			11	1,52,170				1,46,12
	Percentage of votes polled to registered voters		32.()4%)				(41,44%)				(40.56%)			(	46.34%

	1997				1993				1990				1988		-
SL No.	Names of contesting can with party affiliation		Votes polled	SI. No.	Names of contesting ca with party affiliati		Votes polled	Sl. No.	Names of contesting ca with party affiliati		Votes polled	SI.	Names of contesting cand with party affiliation		Votes polled
	PP-2 Rawalpind-H				PP-2 Rawalpindi-II				PP-2 Rawalpindi-II				PP-2 Rawalpindi-H		
	MR. AKHTAR MEHMOOD ADVOCATE	PML (N	1) 24,166	Į,	MR. BADSHAH MIR KHAN AFRIDI	PML	(N) 31,288	1.	MR. BADSHAH MIR KHAN AFRIDI	111	29,673	T <sub>e</sub> :	Mr. Akhtar Mahmood	IJI	13,104
	Mr. Badshah Mir Khan Afridi	IND	6,388	2.	Khawaja Abdul Ahad	HPG	139	2.	Malik Anjum Farooq Paracha	PDA	19,154	2.	AGHA RIAZ-UL-ISLAM	PPP	23.155
	Haji Muhammad Saleem Khan Chhema	PML (J)			Raja Abid Hussuin	IND	253	3.	Mr. Akhtar Mahmood Advocate	IND	1,276	3.	Mr. Badshah Mir Khan Afridi	IND	9.595
	Raja Altaf Hussain	PPP	10,660	4,	Mr. Talib Hussain Qureshi	IJM	11.7	4.	Maulvi Taj Muhammad	JUI (F)	951	4,	Mr. Bashir Ahmed	IND	149
	Mr. Shahbaz Ali Janjua	IND	723	5.	Malik Anjum Farooq Paracha	ppp	20,931	5.	Mr. Hamid Ayub	IND	190	5.	Mr. Javid Akhtar	IND	32
	Mirza Muhammad Akhtar Baig	PTI	889		Mr. Manzoor Akbar Turk	PIF	1.224	6.	Sh. Muhammad Yasin	PAT	146	6.	Mr. Rehmat Khan	NPP(I	C) 2,275
								7.	Raja Abid Hussain	IND	17	7. 8. 9.	Syed Rashad Abbas Kazmi Mr. Ghulam Nabi Butt Mr. Muhammed Ahmed Khan Mr. Muhammad Saced alias Pakistan	TNFJ PAI IND JAHP	59 344 3,143 87
		Valid	43,167				53.952				50.807				51,943
		Rejected	683				291				299				326
		Total	43,850				54,243 -				51,106			-	52,269
	Registered voters Percentage of votes polled		1,23,651				1,18,610				1,08,281		-12	1.	05,383
	o registered voters	(	35.46%)				(45.73%)				47.20%)			(4	9,60%)

	1997				1993				1990				1988		
SI.	Names of contesting car with party affiliation		Votes polled	No			Votes polled	SI. No.			Votes polled	SI. No.	Names of contesting cand with party affiliation		Votes
	PP-3 Rawalpindi-III		P	P-3 I	Rawalpindi-III				PP-3 Rawalpindi-III		p	P-3 R	awalpindi-III		
L.	Mr. Athar Ali Khan	IND	114	ta	CH. TANVIR KHAN	PMI	(N) 26,459	Ű,	MR, MUHAMMAD HANIF CHAUDHARY	131	19,451	4.	Akhuar Hussain	IND	
2	Begun Zari Zafar	PML () (Chath:		2.	Ch. Muhammad Afzal	IND	38	2.	Mr. Muhammad Azam Bhaui	PDA	13,189	2,	Thekedar Noor Ellahi	IND	1.25
3.	CH. TANVIR KHAN	PML (	N) 25.266	3.	Sain Abdul Haq Noshahi	IND	51	3.	Ch, Tanvir Khan	IND	8,602	3.	Ch. Shaukat Hayat	IND	1.16
4,	Haji Mohammad Pervaiz	PML (J	) 297	4.	Sardar Muhammad Saleem	PPP	15,951	4	Malik Abdul Aziz	ANP	176	4.	Ch. Gul Hamid Asghar	PAI	49
5.	Raja Mohammad Abbas	PPP (Z	AB) 243	5.	Mr. Muhammad Hanif	PIF	1.577	5.	Mr. Akhtar Hossain	IND	96	5.	Hafiz Muhammad Ayub	III	13.50
	Minhas Advocate				Chaudhry								randor regionalistando esymb	131	31,552,00
2.	Mr. Abdul Rashid Sheikh	ppp	6.734	6.	Manlana Qari Hussain Ali Tohidi	IJM	110					6.	Mr. Muhammad Azam Bhatti	IND	5,54
	Mrs. Afshan Ghazantar Advocate	PTI	1,691									7.	Mr. Muhammad Sadiq Chaudhry	IND	4
												К,	MR, NAZAR HUSSAIN KIANI	PPP	18,64
		Valid	34,426				44,186				41.514				41.14
		Rejecte	1 353				161				260				34
		Total	34,779				44,347				41774				41,48
	Registered voters		1,04.365				98,294	. 170			88,068				84,01
	Acreentage of votes polled o registered voters		(33,32%)				(45,12%)				(47,43%)				(49,379

	1997				1993				1990				1988		
SI.	Names of contesting can with party affiliation		Votes polled	SI.			Votes polled	SI. No.			Votës polled	SI No		fates	Vote
	PP-4 Rawalpindi-IV				PP-4 Rawalpindi-IV				PP-4 Rawalpindi-IV				PP-4 Rawalpindi-IV		
t.	Babu Idroes	IND	222	\$c	Syed Zakir Hussain Shah	PPP	33975	i.	MR. MUHAMMAD BASHARAT RAJA	111	45,389	te	Mr. Aftab lqbal Qureshi	IND	21
2.	Mr. Zummurad Khan (Advocate)	PPP	15,358	2.	Mr. Muhammad Aslam Zafar	NPP (	V) 230	2.	Syed Zakir Hussain Shah	PDA	24,146	2.	Professor Akbar Hussain Hashmi	IND	13
3.	Syed Jamil Kazmi	IND	251	3.:	MR. MUHAMMAD BASHARAT RAJA	PML (	N) 47,811	3.	Ch. Muhammad Afzal	IND	4.078	3.	Ch. Tanveer Khan	IN D	1.60
4.	MR. MOHAMMAD BASHARAT RAJA	PML (N)	46,253	4.	Mr. Muhammad Shoaib Nadcem	MDM	813	4.	Mr. Qeemat Khan	ANP	676	4.	Ch. Muhammad Asghar	PAI	1,35
5	Malik Ziu Kausar Zuman	PII	2.677	_				5.	Huji Iftikhar Ahmad	IND	66	5. 6. 7. 8. 9. 10. 11. 12. 13. 14. 15.	Ch. Muhammad Afzal Haji Hikhar Ahmad Haji Rehmat Ali Khokhar Hafiz Hussain Ahmad Malik Mr. Khan Bashir-ul-Hassan Khan Raja Jahandad SYED ZAKIR HUSSAIN SHAH Mr. Muhammad Khan Afsar Mr. Muhammad Yousaf Malik Malik Muhamad Yousaf Malik Malik Muhamad Yusia	IND NPP IND IJI IND IND IND IND IND	(K)1,35 2,05 15,61 4,03 5,49 27,35 13 16 1,52
		Valid Rejected	64.761 563				82,829 602				74,355 374				72,53 92
		Total	65,324				83,431				74,729				73,46
	Registered voters Percentage of votes polled		1,83,971				1,75,549				1,55,856				1.51.60
	to registered voters		35.50%)				(47,53%)				(47,95%)				(48.46%)

	1997				1993				1990				1988		
Si	The second secon		Votes polled	SI.	Names of contesting canc with party affiliation		Votes polled	SI.			Votes - polled	SL No.	Names of connesting cand with party affiliation		Votes polled
	PP-5 Rawalpindi-V				PP-5 Rawalpindi-V	=			PP-5 Rawalpindi-V				PP-S Rawalpindi-V		
ĵ.	Haji Muhammad Sabir	m	115	$\tilde{F}_{c}$	Ch. Muhammad Ayuh Khan	PIF	2,024	1,	MR. GHULAM SARWAR KHAN	PDA.	36,469	ì.	Haji Muhammad Sahir	JUI (F	9 809
2.	Haji Malik Muhammad Jan	PPP (ZA	B) 2,049	2	Haji Dildar Khan	PMI	(N) 34,154	2.	Dr. Muhammad Kamal	Ш .	35,797	2.	Dr. Muhammad Kamal	TH	28,480
3.	Khawaja Muhammad Imtiaz Advocate	PTI	1,950	3.	Syed Abadit Hussain Shah	IND	1,647	3.	Maulana Abdul Qadir	JAS	1,647	3,	Syed Shahid Hussain	ANP	400
4.	Mr. Riaz Hussain Awan	PP (SB)	246	4,	MR. GHULAM SARWAR KHAN	PPP	40,132	4.	Sheikh Umar Hayat	JUI (F)	568	4	MR. GHULAM SAWAR KHAN	PPP	43,343
5. 6. 7. 8.	Mr. Ghulam Saarwar Khan Mr. Farrukh Mehmood Mugha Mr. Muhammad Ali Shah MALIK UMER FAROOQ	HPG	26,372 78 1021 37,595	5.	Mr. Muhammad Saud	IJМ	646	5.	Syed Ijaz Hussain Shuh	PAT	297	5. 6.	Maulana Abdul Rauf Mr. Nazar Hussain Shah (Retired)	IUI (I	D) 162
		Valid Rejected	69,426 914				78,603 605				74.778 449				73,19/ 759
		Total	70,340				79,208				75,227				73.953
	Registered voters		1,54,517				1.40.673				1,27,834				1,24,54
	Percentage of votes polled to registered voters		45.52%)				(56.31%)				(58.85%)			- (	59.38%

_	1997				1993				1990				1988		
SI.	Names of contesting car with party attiliation		Votes polled	SI.	Names of contesting can with party affiliation	didates n	Votes polled	SI No			Votes polled	Si No.	Names of contesting candi	dates	Vote
1	PP-6 Rawalpindi-VI				PP-6 Rawalpindi-VI				PP-6 Rawalpindi-VI						polle
(	Ch. Mian Khan	ppp	17.246	E	Ch. Muhammad Aslam	PPP	23,756	<u> </u>	CH. NISAR ALI KHAN	131	44,507	- 2	PP-6 Rawalpindi-VI		
(	CH. NISAR ALI KHAN	PML (N	N) 37,496	1b	Khan CH. NISAR ALI KHAN	PML	(N) 37,837	2.	Ch. Muhammad Alsam.	PDA	1,757	110E	Mr. Ishtiaq Ahmad (Retired)	IND	209
	taja Farooq Akhtar Advocate	PTI	1,291	3.	Raja Fazal Haq	PIF	2,103		Khan	LOA	1401	2.	Ch. Muhammad Aslam Khan	PPP	18,23
eff	wyocate												Ch. Muhammad Sharif (Retired)	IND	16
												4.	CH. NISIR ALI KHAN Syed Tanweer	IJI	35,34
				_					ω,				Muhammad Shah Mr. Shankat Aziz Siddiqui	IND	
		Valid Rejected	56,033 1 851				63,696				46,264	7.	- Journal Posts South	1913	1.125
							480				338				57,782 600
-	era et lo	Total	56,884				64,176				46,602				58,382
Ps	egistered voters ercentage of votes palled		1.07,821				1,05,800				1,00,987	-			
to	registered voters		(52.75%)				(60,66%)				(46,15%)				99,889
												_		(3	58.45%)

s Votes polled	Si	2 0 00									
Directions.	No		Votes polled	SL No.	Names of contesting can with party affiliation		Votes polled	SL No.	Names of contesting candida with party affiliation	ies	Votes polled
		PP-7 Rawatpindi-VII			PP-7 Rawalpindi-VII				PP-7 Rawalpindi-VII		
5.	t to	CH, MUHAMMAD PPP	35.761	E	MR. SHAUKAT MAHMOOD BHATTI	Ш	39,296	ta	Mr. Sultan Zahoor Akhtar	Ш	25,939
57	2.	Mr. Shaukat Mehmood Bhatti PMI (N	35,013	2.	Chaudhry Muhammad Khalid	PDA	27,583	2.		IND	4,715
23,622	3.	Mr. Muhammad Abbas PIF Butt	2.117	3.	Mr. Harfad Hussain alias Muhammad Rafad Raja	IND	1,152	3.	MR. MUHAMMAD KHALID	PPP	34,245
(N) 38,234					-						
		0	72,891 401			E	68,031 282				64,899 55
64,655			73,292				68,313				65.45
1,27,899			1,22,802				1,14,952				1.14.78
(50.55%)			(59,68%)		-		(59.43%)				(57,03%
	571 23.622 (N) 38.234 (SB) 162 1 63.619 2.036 64.655	571 2. 23.622 3. (N) 38.234 (SB) 977 (SB) 162 1 63.619 and 1,036	53	53 I. CH. MUHAMMAD PPP 35.761	53	S3   1. CH, MUHAMMAD   PPP   35.761   1. MR, SHAUKAT   MAHMOOD BHATTI	53	S3   1. CH, MUHAMMAD   PPP   35,761   1. MR, SHAUKAT   III   39,296     KHALID	53	S3   1. CH, MUHAMMAD   PPP   35,761   1. MR, SHAUKAT   III   39,296   1. Mr, Sultan Zahour   Akhtar   2. Mr, Shaukat Mehmood Bhatti PMI (N) 35,013   2. Chaudhry Muhammad   PDA   27,583   2. Mr, Sher-Afgan Qureshi   Challid   Chaudhry Muhammad   PDA   27,583   2. Mr, Sher-Afgan Qureshi   Chaudhry Muhammad Rafad Raja   IND   1,152   3. MR, MUHAMMAD   RHALID   R	S3   1. CH, MUHAMMAD   PPP   35,761   L. MR, SHAUKAT   III   39,296   L. Mr. Sulian Zahoor   Akhtar   Akhtar

	1997				1993				1990				1988		
SI. No.	Names of contesting can with party affiliation		Votes polled	SI. No.	Names of contesting candi with party affiliation		Votes polled	St.			Votes polled	SI. No.			Vote
×	PP-8 Rawalpindi-VIII				PP-8 Rawalpindi-VIII				PP-8 Rawalpindi-VIII				PP-8 Rawalpindi-VIII		
	Mr. Hafiz-ur-Rehman Abbassi	PPP	4,422	I.	Mr. Hafiz-ur-Rehman Abbassi	PPP	17,069	E:	RAJA ASHFAQ SARWAR	DI	41,275	1.	Mr. Ayyaz Ahmad Abbasi	IND	1/37
	Mr. Khalid Mehmood Abbassi	IND	377	2,	RAJA ASHFAQ SARWAR	PML	(N) 26,983	2.	Mr. Muharram Ali Abbasi	PDA	12.505	2.	Dr. Mahmood Ahmad Malik	PAI	2.61
1	RAJA ISHFAQ SARWAR	PML (N	) 22,468	3,	Raja Zamurd Iqbal	IND	4,212	3.	Mr. Raj Muhammad Abbasi	PML (Q)	793	3.	RAJA ASHFAQ SARWAR KHAN	IND	20,69
- 3	Sardar Muhammad Sajid Khan	IND	11,211	4,	Sub. (Retd.) Muhammad Anwar Abhasi	IND	198	4.	Mr. Muhammad Sarfraz Abbasi	IND	226	4.	Raja Zahoor Ahmad	IND.	3,38
	Mr, Muhammad Irfan Abbassi	IND	872	5,	Mr. Zin-ul-Haq Abhasi	IND	50	5.	Mr. Muhammad Akabar Abassi	IND	174	5.	Col. Naseer Ahmad	ΙΠ	6,676
	Mr, Muhammad Wajid Abbassi	IND	112	6,	Mr. Ghulam Mustafa Abbasi	IND	.38					6.	Mr. Muharram Ali Abbasi	ppp	15,246
- 1	Vir. Nusrat Siraj	IND	2.278	7.	Lt. Col. (Rettl.) Naseer Ahmed	IND	3,166					7.	Mr. Muhammad Rashid	IND	4.195
					Mr. Muhammad Arfan Abbasi	IND	3,115					8.	Mr. Muhammad Riaz Satti	JUI (I	) 1.73
					Wing Commd, (Retd) Muhammad Zurin Qureshi	PIF	2,515					9,	Mr. Muhammad Irfan Abbasi	IND	205
												10.	Mr. Muhammad Aziz Abbasi	IND	167
												HL	Mr. Masood Ahmad Ahhasi	IND	311
		Valid Rejected	41,740 1,325				57,346 462				54,973 528			П	55,360 877
		Total	43,065	-			57.808				55,501				56,237
	Registered voters Percentage of votes polled		1,22,449		ů.		1,17,731			3)	,12,498			1	,12,347
	o registered voters	(	35.16%)				(49.10%)			-{4	(9.34%)			(5	0.06%)

-	1997				1993				1990				1988		
Si	Names of contesting can		Votes polled	SI. No.	Names of contesting cand with party affiliation	and the best of the	Votes polled	Sl. No.	Names of contesting cand with party affiliation		Votes polled	SI. No.	Names of contesting candida with party affiliation	iligs .	Votes polled
	PP-9 Rawalpindi-IX				PP-9 Rawalpindi-IX				PP-9 Rawalpindi-IX			15	PP-9 Rawalpindi-IX		
į.	Raja Ilyas Akhtar	IND	1,291	H	MR. SHAHID RIAZ	PML (N	32,522	1.	MR. MUHAMMAD YAMIN	331	33,547	tio	Mr. Chanan Baig	IND	9;968
2:	Raja Pervez Akhtar Satti	PPP	5350	2.	SAFTI Mr. Muhammad Ashraf	PIF	1,888	2,	Raja Muhammad Sattar Ullah	PDA	18,450	2.	Raja Alam Zaib	IND	210
3.	Raja Sultan Masood	PTI	856	3.	Raja Mr. Muhmmad Yamin	PML (J	21,444	3.	Mr. Muhammad Mushtaq	IND	545	3.	Raja Muhammad Sattar Ullah	PPP	17.11
1:	MR. SHAHID RIAZ	PML (N	26,350									<i>A</i> .	Mr. Muhammad Yasin	THE	30
7.	SATTI Mr. Abdul Majeed Haidery	IST	229									5.	MR. MUHAMMAD YAMIN	IND	24.50
5;	Lt. Col. (R) Muhammad Yamin	IND	11,833												
		Valid Rejected	45,909 1.027				55.854 374				52.542 332				52,10 55
		Total	46.936				56,228				52,874				52,60
	Registered voters		1.20.851				1,16,513				1,10,178				1,09,8
	Percentage of votes polici- to registered voters	9	(38.83%)				(48.26%)				(47,99%)				(47,925

	1997				1993				1990				1988		
SI. No.	Names of contesting can with party affiliation		Votes polled	No.			Votes polled	St. No.			Votes polled	SI.	Names of contesting cand with party affiliation		Votes
	PP-10 Rawalpindi-X				PP-10 Rawalpindi-X				PP-10 Rawalpindi-X				PP-10 Rawalpindi-X		
	Al-haj Bashir Hussain Butt	PPP (SB	) 152	Îz	CHAUDHRY MUHAMMAD RIAZ	PML	(N) 29,518	3.:	CH, MUHAMMAD RIAZ	131	38,996	î,	Thekedar Khadim Hussain	IND	263
	CH. MUHAMMAD RIAZ	PML (N		2.	Haji Raja Muhammad Ashraf	IJM	2(8)	2.	Mirza Muhammad Yaqoob	PDA	19,617	2,	CH, MUHAMMAD RIAZ	111	26,430
	Haji Raja Muhammad Ashrat	IND	139	3_	Khawaja Zahid Hussain	IND	79	3,	Haji Muhammad Ashraf	JUP (Noorani)	422	3.,	Raja Muhammad Ajmal	ppp	13,115
	Raja Muhammad Zamir Ahmed	PPP	19.829	4.	Raja Muhammad Ishaque	IND	1.412	4	Sh, Mehmood Ahmad Advocate	PAT	360	4,	Raja Muhammad Zameer Ahmed	IND	11.859
	Muhammad Nasim Dar	PTI	939	:5.	Raja Muhammad Zameer Ahmed	PPP	25,308	5.	Ch. Nisiir Ahmad	IND	234	5.	Mr. Safdar Hussain	IND	3,224
	Malik Muhammad Ayub	PML-(1)	2.132	Б.	Mr. Muhammad Fervez	IND	5,460					6.	Mr. Abdul Rahman	PAI	2,514
Ď.	Malik Muhanmad Pervaiz	IND	8.1	7.	Malik Muhammad Munir Khan	IND	813						Mirza Khaliq Hussain	NPP.	5,269
				8	Mr. Naseer Ahmad	IND	137							(K)	
		Valid Rejected	55,379 933	=			62,927 383				59,629 434				62,674 641
		Total	56.312				63,310			\\.	60,063				63,315
	Registered voters Percentage of votes polled		1.35,329				1,30,245			- 1	24.831			ı	24,736
	o registered voters	- (6	41,61%)			-	(48,61%)			.74	8,12%)			(5	0.76%)

1997				1993				1990				1988		
St. Names of contesting can to with party affiliation		Votes polled	SL No.	Names of contesting came with party affiliation	#7.11711.TO	Votes solled	SI. No.	Names of contesting cand with party affiliation		Votes polled	SI. No.	Names of contesting candidates with party affiliation		Votes polled
PP-11 Rawalpindi-XI RAJA JAVAID IKHLAS		38,663	1	PP-11 Rawalpindi-XI Ch. Sultan Mehmud	PIF IND	6.287 748	1.	PP-11 Rawalpindi-XI MR. JAVED IKHLAS Raja Pervez Ashraf	JJI PDA	41.581 19.597	1,		PPP UL 29	14,475 ,198Mr.
Mr. Sarmad Amir Raja Mr. Sultan Mehmood Syed Zakir Hussain Shah	PPP (SB	2.709 19.668 ) 354	3	Ch. Muhammad Azad Raja Pervaiz Ashraf RAJA JAVAID IKHLAS	PPP PML(N)	28,958 34,020	3.	Mr. Zahoor Alam Bhatti Mr. Muhammad Husssain Chohan	PAT IND	394 91	3. 4.		PAL	1,643
				Major (Retd.) Jamil Akhtar	APM L	Z) 215								
	Valid Rejected	61.394 984		Ú.		70,228 447				61,663 391				63,82
	Total	62.378				70,675				62,054				64.53
Registered voters		1,32,423				1.27.522				1.22.229				1,22,19
Percentage of votes polled to registered voters	. ,	(47_10%)			))	55.42%)				(52.77%)				(52.819

_	1997				1993				1990				*****	_	
SI No			Votes polled	SI No			Votes polled	SI			Votes polled	SI No		dates	Vote:
	PP-12 Attock-I				PP-12 Attock-I				PP-12 Attock-I				PP-12 Attock-1		рания
12	Syed Hassan Navid Haider	bli	1,289	t.	Mr. Amir Afzal Khan	IND	2.331	ĺ.	SARDAR MUHAMMAD	TiH	45,349		Haliz Muhamoud	2000	
2:	Mr. Muhammad Iftikhar Ahmed Khawaja	JUP.	123	2.	Mr. Hakmin Khan	PPP	23,840	2.	SADIQ KHAN Malik Hakmin Khan	PDA	21,319		Saddique	IND	302
3.	Mr. Muhammad Shahwaiz Khan	IND	15,147	3.	Mulik Syed Ijaz Hussain Bukhari	IND	12,629	3.	Mr. Mumtaz Arshad			2,	Sardar lijbal Ahmad	IND	986
4.	Malik Hakmeen Khan	ppp	14.785	4.	Sheikh Muhammad Ijaz	PIF	3,507	4		IND	2,763	3.	Sardar Muhammad Sadiq Khan	PAI	32,369
5.	Malik Muhammad Asghar	IND	418	5.	Sadiquee Mr. Muhammad Iftikhar	IJМ			Mr. Tahir Ehsan	JUP (Noorani)	1,082	4.	Syed Ashiq Kaleem	IND	542
6.	Khan Advocate MAJOR (REID.) TAHIR	PMI (N	V) 36,051	6.	Ahmed MST. MUSARRAT		431	5.	Mr. Mohammad Asghar Khan	PAT	352	5.	Sheikh Allah Ahmad	IND	777
7.	Mr. Waqas Ijaz Saddiq	IND	407	:0:	SULTAN	PML (	N) 37,085					6,	Sheikh Muhammad Ijaz	131	1,602
												× 8.	Mr. Muhammad Bahadur Khan MALIK HAKMEEN KHAN	PPP	157 36,134
		Valid Rejected	68,220 1 2,159				79.823 809				70.865		States		72,870
		Total	70,379					_			555				731
	Registered voters						80,632			0	71,420				73,601
	Percentage of votes polled to registered voters		1.47,859				1,42,414			92	33,610				.33,397
_	to registered voicis	(	(47,59%)			- (	56,62%)			(53	.45%)				5.1756)

-	1997				1993				1990				1988		
SI.	Names of contesting can		Votes polled	SE No.	Names of contesting can with party affiliation		Votes solled	St. No.	Names of contesting cand with party affiliation		Votas polled	SI. No.	Names of contesting candidate with party affiliation	US.	Votes polled
onep.	PP-13 Attock-II				PP-13 Attock-II				PP-13 Attock-II				PP-13 Attock-II		
E	MR. TAJ MUHAMMAD	PML (N)	26,918	t.	Mr. Aurangzeh Mughal	IND	518	Ť.:	MR. TAJ MUHAMMAD KHANZADA	301	24,108	Į,	Mr. Iqbal Khan	IND	082
2.	KHANZADA Ch. Muhammad	IND	1,302	21	MR. TAJ MUHAMMAD	PML(N)	17.562	2.	Haji Khan Ghalib	PDA	16,197	2,	Haji Khan Ghalib	PPP	17.619
3.	Zia-ul-Haq Haji Khan Ghalib	PPP	11,074	3.	KHANZADA Haji Khan Ghalib Khan Haji Muhammad Anwar	PPP	15,239 793	3;; 4	Qari Saced-ur-Rehman Hafiz Muhammad Saced	JUP	7,602 2,204	3. 4.		IND	3,017 2,446
	Hafiz Sueed Ahmed Mr. Muhammad Israr	IND	272	5.	Mr. Imraŭ Malik	IND	1,277	5.	Ghazi Abdul Manan	(Noora PAT	nt) 247	5.	QARI SAEED-UR-REHMAN	131	17,680
	Khattack Advocate Malik Muhammad	511	2,433	6.	Qazi Khalid Mahmood	IND	11,843	6.	Malik Sher Muhammad Khan	IND	238	6.	Qazi Khalid Mehmood	PAI	9,461
	Aslam Khan			7.	Mr. Muhammad Bahadur Khan	IND	1,916	7.	Mr. Rehmat Khan	IND	198				
				8.	Mr. Mahmood-ul-Hasan	MDM	3,242	8.	Mr. Muhammad Iqhal Khan	JUI (F	40				
		Valid Rejected	43,019 1.251				52,390 616				50,834 453				50,905 550
		Total	44.270				53,006				51.287				51,455
	Registered voters		1.16.960		~		1,13,732				1,10.870				1,10,494
	Percentage of votes polled to registered voters		(37.85%)				(46,61%)				(46.26%)				(46,57%)

>1142				1993				1990				1988		
1997  Names of contesting cane with party affiliation	CONTRACTOR OF THE PROPERTY OF	Votes notled	St. No.	Names of contesting cant with party affiliation		Votes polled	SL No.	Names of contesting cand with party affiliation	Delitary	Votes policid	SI. No.	Names of contesting candidate with party affiliation	S	Votes polled
				PP 15 Attock-IV				PP 15 Attock-IV				PP 15 Attock-IV		
PP 15 Attock-IV  MR. ASIF ALI MALIK	PML (N)	45.427	Le	Mr. Asif Ali Malik	PML (	N) 26,121	71_	MALIK ATA	ш	42,320	L	Haji Malik Ahmed Khan	IND	17
Sardar Sikandar Hayat Khan		37.007		Dr. Mazhar Masood	PIF	1,299	2.	MUHAMMAD KHAN Malik Patch Khan	PDA	38,081	2,	SARDAR SIKANDAR HAYAT KHAN	PPP	33.21
Sardar Sikandar Hayat Khan	11000			Mr. Riaz Khan	IND	24,868	3	Malik Lal Khan	IND	704	3,	Sardar Muhammad Sarfraz Khan	IND	23.74
			4.	SARDAR SIKANDAR	ppp	29,261	4.	Mr. Muhammad Siddique	JUP (Nooral	607	4.	Mr. Ghulam Sarwar Khan	IND	80
			5.	HAYAT KHAN Mr. Fatch Khan	IND	6.081	5.	Hakim Ghulam	PAT	270	5.	Malik Atta Muhammad Khan	TH	28.6
							6.	Muhammad Awan Mr. Mumraiz Khan	IND	147				
						Telesco.	-			82,129	-			86.5
	Valid Rejected	82,434 2,175				87,630 860				672				3
	Total	84,609				88,490				82,801				870
						1,48,265	_			1,45,094				1,39,
Registered voters Percentage of votes polled to registered voters		53.84%)				(59,68%)				(57.07%)				(62,6

_	1997				1993				1990				1988	_	
SI, Vo.	with party affiliation	ndidates m	Votes polled	SI. No.			Votes polled	SI		ndidates	Votes polled	SI	Names of contesting candida	ttes	Votes
	PP 18 Chakwal-III				PP 18 Chakwal-III				PP 18 Chakwal-II1				PP 18 Chakwal-III		tiones
ti d	MR. AYAZ AMIR	PML ()	V) 32,990	1.,	SARDAR GHULAM ABBAS KHAN	PPP	48,993	1,	MST. FOUZIA	III	41,099	14.	Sardar Ghulam Ahbas	Marches and	Ca21011 (TOXIC)
í	Chaudhry Ghulam Ali	IND	223	2	Mst. Fouzia Behram	IND	526	2.	BEHRAM Sardar Ghulam Abbas	PDA	39,246	2.	MST. FOUZIA	PPP	34.186
È	Haji Malik Akhtar Hussain	IND	709	.3,	Malik Muhammad Aslam	PML (	N) 34.721		Khan	PAT	434	3.	BEHRAM		40,516
	Sardar Ghulam Abbas Sardar Nawab Khan	IND PPP	21,304 6,692	4.	Awan Saithi Moulvi Pir Habib Bakhsh	MDM	524	4.	Malik Muhammad Ajayeh	IND	402		Capt. (Resd.) Muhammad Nazir Mr. Mazhar Abbas Kazmi (Resd)	IND	1,570
	Syed Pir Nisar Asghar Shah Karim	IND	3.877						Mr. Javid Akhtar alias Javaid Iqbal Mr. Muhammad Khan	JUI (F)	240 126				.70
	Mulik Muhammad Aslam Saithi	IND	6.458						alias Zafar Awan	IIND	120				
	Malik Muhammad Ajaib Gang	IND	112												
	Malik Muhammad Irfan Hussain	ΡΠ	844												
		Valid Rejected	73,209				84,764				81,547	_			76,310
		Total	76,150				5(14				579				1.024
Į	Registered voters		1,46,491				85,268				82,126			Ť	7.334
1	Percentage of votes polled o registered voters						1,43,412				1.33,242			1.3	1.729
-	regiments with		51,98%)			(	59,46%)			(	51,64%)			758	7100

-	1997				1993				1990				1988		
St	Names of contesting can		Votes polled	St.	Names of contesting care with party affiliation		Votes polled	St. No.	Names of contesting car with party affiliation		Votes policd	SI. No.	Names of contesting candida with party affiliation	ites	Votes polled
9744	PP 19 Chakwal-IV				PP 19 Chakwal-IV				PF 19 Chakwal-IV				PP 19 Chakwal-IV		
	Pir Syed Abbas	IND	18,846	1.	Mr. Zafar Awan	IND	563	)	MALIK SALEEM	Ш	42.728	ß	Syed Ejaz Abbas	PPP	15,885
	Mohi-ud-Din Syed Akhtar Hussain Shah	IND	255	2.	Mr. Muhammad Ali Khan	ppp	33,712	2.	IQBAL Sardar Mumtaz Khan	IND	30,811	2.	Mr. Muhammad Akram Qureshi	IND	1,521
	Mr. Shahid Bari Khan	PTI	1.252	3.	Malik Khuda Dad Khan	IND	537	3.	Malik Fatch Khan	IND	352	3.	Mr. Muhammad Khan Zafar Awan	IND	1,557
4.	Malik Zahid Mubariz Khan MALIK SALEEM IQBAL	IND PML (N)	1.181	4. 5.	Advocate Malik Zahid Muharaz MALIK SALIM IQBAL	MDM PML (	4,330 N) 35,878					1. 5.	MALIK SALIM IQBAL Malik Muhammad Altaf	IJI	37.425 8.569
-	THE SAME OF THE SAME OF THE SAME	Valid Rejected	62,500				75,020 735				73,891 564				64,95
		Total	63,970				75,755				74,455				66.01
	Registered voters		1,39,396				1.37,892				1,30,133				1,27,45
	Percentage of votes polled to registered voters	(	45.89%)				(54,94%)				(57,21%)	ļ!	H		(51.80%

8	

1997				1993				and the second		-				
l. Names of contesting ca	nelidanes	Votes	SI	******				1990				1988		
with party affiliati	on	polled	No			Votes polled	No		ididates on	Votes polled	SI		dutes	Vot
PP 20 Jhelum-I				PP 20 Jhelum-1				PP 20 Jhelum-I				Completely arritation		poli
Mr. Bashir Hussain Bashir Dar	IND	1,111	1.	CH. KHADIM HUSSAIN	PML(I)	36.561	1.					PP 20 Jhelum-1		-
CH. SAEED IQBAL	PML(N)	46.013	2.	Ch. Saeed Iqhal				CH. KHADIM HUSSAIN	111	36,300	I,	Pir Syed Shabhir Ali Shah	IND	6.8
Ch. Abdul Rashid Gondal	b41	3,262	3.	Malik Rashid Ahmed	PML(N IND	36,482 364	2.	Mr. Abdul Ghafaar	PDA	32,408	2.	CH. KHADIM HUSSAIN	Tro	
Ch. Lal Hussain	PML(J)		4.	Mian Naeem Bashir	PIF	6,786	3. 4.	Ch. Qurban Hussain Rana Muhammad Rafiq	IND	4.089	3.	Ch. Muhammad Riaz	UI	27.1
Raja Muhammad Zia Ashra	(Chatha)	219						Kana brunammad Kanq	IND	543	4.	Raja Ghazanfer Ali Khan	IND	14,3
Mr. Sayid Mehmood Mood	i IND	245						Mr. Zafar Iqbal	PAT	399	5.	Mr. Rashid Ahmad		
Mr. Abdul Majid Maloot	IND	522					6. 7.	Ch. Lal Hussain	IND	384	6.	Mr. Muhammad Aslam Janjua	PPP	7,3
							8.	Pir Syed Shahbir Ali Shah Mian Muhammad Nacem	IND	97	1.	Malik Feroze Khan	IND	5:
							.000	Bashir Bashir	IND	29	8.	Mian Muhammad Nacem Bashir	PDP	12.42
	Valid Rejected	67.858				80,193				71.240		37401111		
						525				74.249 75		ΨÇ		71,36
Registered voters	Total	69,429				80,718				74.324	15			
ercentage of votes polled	,	1.51.230			1	.47,084			_	1.34,155			_	72,00
registered voters	(4	45.90%)			(5	4.88%)				ee too			!	,31,54
							-			55.40%)			(5	4.74%
														_
				المتناد								Name and Address of the Owner, where		
				2.25				1990		÷		1988		
1997			TA.	1993	Datasa	Votes	SI.	Names of contesting cand	idates	Votes	Si.	Names of contesting candidat	Ċħ.	Votes
Names of contesting ea with party affiliat		Votes polled	SI No			polled	No.	with party affiliation		palled	No.	with party affiliation	×	polled
PP 21 Jhelum-II			. 12	PP 21 Jhelum-II				PP 21 Jhelum-II				PP 21 Jhelum-II	14044	
						2215	74	RAJA MUHAMMAD	H	42,315	V.	Mr. Pervez Ahmad	666	75542
Mr. Iltaaf Ahmed Kayani	PTI	1,222	0	Mr. Altaf Ahmed Kiani	IND	5.741	1.							
	PTI PML (C		2.	CH. MUHAMMAD	PPP	38,961	2.	KHALID KHAN Chaudhry Muhammad	PDA	35,803	2.	Ch, Muhammad Saqlain	IND	25,8
Mr. Iltaaf Ahmed Kayani Ch, Amjad Hussain Ch, Muhammad Saulain					PPP			KHALID KHAN	-	35,803 774		Ch, Muhammad Saqlain Ch, Mumtaz Ali		6.40 25.8

Táti	. With Jairty airtimates.														
	PP 21 Jhelum-II				PP 21 Jhelum-II				PP 21 Jhelum-II		2.		PP 21 Jhelum-II		
E	Mr. Iltanf Ahmed Kayani	PTI	1,222	6	Mr. Altaf Ahmed Kiuni	IND	5,741	1.	RAJA MUHAMMAD KHALID KHAN	Ш	42,315	Ų,	Mr. Pervez Ahmad	PPP	6,400
2.	Ch. Amjad Hussain	PML (Q	1,061	2	CH. MUHAMMAD SAOLAIN	PPP	38,961	2.	Chaudhry Muhammad Saqlain	PDA	35,803		Ch. Muhammad Saqlain	IND	25,832
3.	Ch, Muhammad Saulain	PPP	24,916	3	The state of the s	PML(N)	32,859	3.	Mr. Razzaq Hussain Malik	IND	774	3.	Ch. Mumtaz Ali	IND	131
4.	RAJA MUHAMMAD	PML (N	42,848	4.	THE RESERVE OF THE PARTY OF THE	IND	4,519	4.	Mr. Shafique Rabbani	PAT	333	4,	RAJA MUHAMMAD KHALID KHAN	101	32,577
5.	KHALID KHAN Mr. Shafique Rahani	MDM	650	5.	Raja Muhammad Nawaz Kiani	PIF	1,425					5.	Mr, Muhammad Ibrar	PAI	9,149
6.	Mr. Ghulam Sarwar Mughal (Advocate)	BNP	421												
		Valid Rejected	71,118 1 1,726		= -		83,505 663				79,225 585				74,089 987
		Total	72,844				84,168				79.810				75,076
	Registered voters		1.53,910				1,47,635		V II	U	1,37,213				1,35,595
	Percentage of votes polled to registered voters		(47_32%)			(	57.01%)				(58,17%)				(55,37%)

200	1997	= 0			1993				1990						
SI. No.	Names of contesting ca with party affiliati	ndidates on	Votes polled	SI No.			Votes.	SI	. Names of contesting can	didates	Votes	SI	Names of contesting candi	datas	Vota
	PP 22 Jhelum-III				PP 22 Jhelum-III			5,450	mit party antinauti	in.	polled	No	with party affiliation	Ontex	polle
	Mr. Asif Hameed	PPP							PP 22 Jhelum-III				PP 22 Jhelum-III		
	Mr. Imtiaz Ahmed Khan	(ZAB)	2,137	I <sub>i</sub> .	Mr. Imtiaz Ahmed Khan	IND	14,844	Í,	RAJA NASIR ALI KHAN	m	46,257	1.	Brig (Retd) Ch. Muhammad	Wester	
	Mr. Abdul Ghatoor Nawabzada Syed Shamas Haider	PPP PTI PML (N	22,210 1,924 ) 41,255	4.	Raja Safdar Ali Khan Raja Lehrasab Khan Raja Liaqat Hayat Khan Raja Nasir Ali Khan	IND PML(F) PPP IND	5,328 3,456 14,592 9,335	20	Raja Liaqat Hayat Khan Haji Zafar Ahmed Rehan Ch. Muhammad Ashraf	PDA IND PAT	31,876 1,832 743	4	Aslam Raja Muhammad Farooq RAJA NASIR ALI KHAN Syed Shafqaat Ahmed Shah	PAI IND PPP	5,17 29,85 19,11
				7.	Sahibzadi Nusrat Maqbool Mirza Saced Mehmood Beg Jhelmi	IND PIF	781 3,128						Mirza Saeed Mehmood Beg, Jhelmi (Reid). Malik Khadam Hussain	IND	7,64
				9.	Malik Amjed Sadiq NAWABZADA SYED SHAMAS HAIDER	IND PML (N)	221 29,166								
		Valid Rejected	67.526 1.926				80,851 963			-	80,708		i i		-
		Total	69,452				10000				906		~		75,619
R	egistered voters		.68,650				81,814				81.614				77,003
Pi	registered voters					1.	64,768				1.56,970				
441	registered voters	(4	11.18%)			(49	1.65%)				51.99%)			Į.	56,896
											21.22.03			(4	9.08%)

-	1997				1993				1990				1988		
SI.	Names of contesting cane with party affiliation		Votes polled	SI.	Names of contesting cand with party affiliation		Votes solled	SL No.	Names of contesting candid with party affiliation		Votes polled	SL No.	Names of contesting candidate with party affiliation	8	Votes polled
_	PP 23 Sargodha-I				PP 23 Sargodha-I				PP 23 Sargodha-I				PP 23 Sargodha-1		
t:	MR. MUHAMMAD ILYAS	PML(N)	28.364	1,	Sardar Fatch Khan Mekan	PPP	22,917	J.	MR, MAZHAR AHMED OURESHI	111	27,388	1.	SARDAR SIKANADAR HAYAT	PPP	14,692
2.	QURESHI Mrs. Musarrat Nazir	PTI	904	2.	MR. MAZHAR AHMED	PML(N)	35,289	2,	Rana Hakam Khan	PDA	13,509	2.	Mr. Abdul Latif	ЛЦ (F)	11,177
3.	Mr. Mazhar Ahmad Qureshi	IND	22,106	3.	QURESHI Mahar Muhammad Ali Afzal Jhawari	IND	2,434	3.	Mr. Abdul Latif Bhatti	IND	7,813	3.	Mr. Muhammad Waris	IND	336
4.	Malik Ahmed Ishaque	IND	1,939		Aizai mawan			4.	Malik Arif Yar Khan	IND	7,295	4.	Mr. Mazhar Ahmed Qureshi	IND	
5.	Tiwana Malik Muhammad Nacem	PML(J)	558					5.	Mr. Dost Muhammad Bhatti	IND	697	5.	Malik Col. Ahmed Jqbal Tiwana	III	12,052
	Tiwana							6. 7.	Raja Shah Jahan Mr. Javaid Hussain Shah	IND JUI(F)	347 48	6.	Mian Maqbool Ahmad Nangian	u IND	4.227
		Valid Rejected	53.871 1 2,326		1 1		60,640 580				57,097 656				56,389 609
		Total	56,197				61,220				57,753				56,998
	Registered voters		1,12,118				1.18,079				1,13,411				1.12,807
	Percentage of votes polled to registered voters		(50.12%)				(51.85%)				(50.92%)				(50,53%)

2587				1993			_							
Names of contesting ca	ndidates	Votes	CI.					1990				(1800)		
with party affiliati	on	polled		Car Country Car	ndidates	Votes		. Names of contesting car	didates	Matter				
PP 24 Sargodha-II						poned	No	with party affiliation	on	polled		contesting candi		Vo
Mr. Roy Fatch Sher	IND	500	īŁ.					PP 24 Sargodha-II						pol
Dhoodi Ar, Rabnawaz Khan Labei				Advocate	PIF	1,164	1.	SAHIBZADA GHULAM	m	24 338	90			
				Nascer-ud-Din	PML(J)	24,523	2.	NASEER-UD-DIN Haji Rab Nawaz Khan	PDA		32.5	Khan		5
han			3.	MR. MUHAMMAD	PML(N)	32,636	3.					Latt Advocate	ANP(A)	2
ahibzada Ghulam	IND	3,881		Angratii				Kalyar			3.	Haji Rah Nawaz Khan	IND 16	6,4
r. MUHAMMAD	PML(N)						5.	Qari Ahmad Khan	IND	2.964	4.	Haji Muhammad Younas	JUJ(F)	
UNIR QURESHI		- Salding Z					6.	Mr. Maqbool Hussain Khan	IND	80			IND	10
										0 2000			PPP 7	7,62
												Bokhari	IND	18
											-8.	SAHIBZADA GHULAM NASEER-UD-DIN	DI 27,	.15
											9.	Qari Ahmad Khan		89
						58 323	_					Khan	NPP(K) 1,(	.080
						550				58,164			53.0	(180
	=				5	88.873								623
centage of votes polled	1,	19,845			- 1,1	5.764				onteres.			53,7	112
gistered voters	(43	3,55%)			(50)	86%)			J	.12,787			1,12,7	76
	with party affiliati PP 24 Sargodha-H Ar. Roy Fatch Sher Phoodi Ar. Rabnawaz Khan Lahri andar Maqbool Hussain han yed Mansoor Ali Shab thibzada Gholam asceruddin Sialvi r. MUHAMMAD UNIR QURESHI	Mr. Roy Fatch Sher IND Dhoodi Mr. Rahnawaz Khan Lahri IND ardar Maqbool Hussain han yed Mansoor Ali Shah thibizada Ghalam asceruddin Sialvi r. MUHAMMAD PML(N) UNIR QURESHI  Valid Rejected Total istered voters entage of votes polled	### P24 Sargodha-II  ### Roy Fatch Sher	with party affiliation polled No.  PP 24 Sargodha-H  Art. Roy Fatch Sher IND 590 1.  Art. Roy Fatch Sher IND 318 2.  ardar Maqbool Hussain PPP 4.523 3.  ardar Maqbool Hussain IND 3,881  thibizada Ghudam IND 16,264  asceruddin Sialvi  r. MUHAMMAD PML(N) 25,022  UNIR QURESHI  Valid 50,598  Rejected 1,606  Total 52,204  istered voters  entage of votes polled	Names of contesting candidates with party affiliation polled No. Names of contesting can with party affiliation with party affiliation.  PP 24 Sargodha-II  Ar. Roy Fatch Sher IND 590 1. Syed Sahir Ali Shah. Advocate 2. Sahibzada Ghulam Nascer-ud-Din Ahan IND 3.881 I	Names of contesting candidates with party affiliation polled No. Names of contesting candidates with party affiliation  PP 24 Sargodha-II  Ar. Roy Fatch Sher IND 590 I. Syed Sabir Ali Shah. PIF Advocate Sahir Ali Shah IND 318 IND	Names of contesting candidates with party affiliation polled No. No. with party affiliation polled No. with party affiliation with party affiliation polled No. with party affiliation with party affiliation polled No. with party affiliation polled No. with party affiliation with party affiliation polled No. No. No. with party affiliation polled No. No. No. with party affiliation polled No.	Names of contesting candidates with party affiliation   Polled   No.   Names of contesting candidates with party affiliation   Polled   No.   No.   Names of contesting candidates with party affiliation   No.   No.	Names of contesting candidates with party affiliation polled No. No. with party affiliation polled No. No. with party affiliation polled No.	Names of contesting candidates with party affiliation	Names of contesting candidates with party affiliation bound of the provided by the provided with party affiliation bound of the provided by th	Names of contesting candidates with party affiliation   No.   Names of contesting candidates with party affiliation   No.   Names of contesting candidates with party affiliation   No.   No.   Names of contesting candidates with party affiliation   No.   No.   Names of contesting candidates with party affiliation   No.   No.   Names of contesting candidates with party affiliation   No.   No.   Names of contesting candidates with party affiliation   No.   No.   Names of contesting candidates with party affiliation   No.   No.   Names of contesting candidates with party affiliation   No.   No.   No.   Names of contesting candidates with party affiliation   No.   No.   No.   No.   No.   No.   Names of contesting candidates with party affiliation   No.   No.	Mames of contesting earlifiation   View with parry affiliation   View parry affiliation	Mames of contesting candidates   Votes   SI   Names of contesting candidates   Votes   No.   N

1997				1993				1990				1988		
St. Names of contesting can o. with party affiliatio		Votes polled	SI. No.			Votes polled	Sl. No.	Names of contesting candi with party affiliation		Votes polled	SI. No.	Names of contesting candidate with party affiliation		Votes: polled
PP 25 Sargodha-III				PP 25 Sargodha-III				PP 25 Sargodha-III				PP 25 Sargodha-HI		
Mr. Akhtar Saleem Qureshi Mr. Amjad Ali Khan	IND	267 28		Mr. Jamshuid Ali CH. ABDUL HAMID	PIF PML(N	514 N) 31,068	1. 2.	CH. ABDUL HAMEED Mr. Muhammad Jameel Akhtar	IJI PDA	30,330 17,323	2.	Mr. Asaf Khan Mr. Anwar Kamal Pasha	PPP	21.870 892
Ch, Liaqat Ali HAJI ALLAH YAR	IND PML(N)	25 33,766	4.	Sh, Amir Ahmed Malik Muhammad Aslam Kachela	PPP	30,041 123	3. 4.	Mian Abdul Hafeez Ch, Shaukatullah	IND IND	7,722 1,003	3. 4.	CH. ABDUL HAMEED Haji Abdul Hameed Farhar	III IND	30,684 230
Haji Ch. Muhammad Tariq	IND	27	5.	Malik Muhammad Akram Kachela	IND	86	5.	Mr. Muhammad Shahid Mansoor	IND	223	5.	Mr. Khalid Iqbal Musarrai	PAI	1,013
Haji Khalid Iqbal Musarat Haji Mohammad Iqbal	IND	27 22		Mian Anwar Khurshid Mian Muhammad Jamil Akhtar, Advocate	IND IND	158 330	6. 7.	Mr. Muhammad Saeed Ch. Muhammad Anwar	PAT	116	6. 7.	Sh. Bashir Ahmad (Retired) Mr. Abdul Rehman Shah (Retired)	IND NDP	139
Hafiz Abdul Rauf	IND	199					8.	Mr. Muhammad Anwar Khurshid	IND	71	8.	Qari Abdul Sami	JUI(F)	401
Mr. Tariq Qureshi Ms. Tayyaba Zameer Oureshi	PTi IND	734 72		~			9.	Mr. Anwar Kamal Pasha Maulana Mashkoor Hussain	IND	68 46	9. 10.	Mr. Muhammad Aslam Mr. Muhammad Aslam Dogar	IND IND	475 70
Mr. Liaqut Ali Rana Mr. Mohammad Anwar Khurshid	IND	16 52					11.	Mr. Abdul Hameed Farhat Mr. Abdul Rehman Shah	IND NDP	36 31	11,	Mr. Muhammad Akrain Mr. Muhammad Ali	IND NPP(I	49 C) 4.115
Mr. Muhammad Ayub Naaz Mirza Bashir Ahmed Malik Aziz-ul-Haq Malik Muhammad Islam	IND IND IND JMP	16 47 13,620 298					13.	Mian Wazir Ali	IND	9	i			
Mr. Mansoor Ahmad Assad alias Panoim	IND	31												
	Valid Rejected	49,247 636				62,320 497				57.167 353				59.967 616
	Total	49,883				62,817				57,520				60,58;
Registered voters Percentige of votes policit		1.34.103				1,23,241				1,19,447				1,18,795
to registered volum	É	37.19%)				(50.97%)				(48.16%)			(	51.(8)%

	2000														
	1997				1993				1990				1988		
SI.	- Committee of the contract of		Votes polled	SI. No.	Names of contesting cand with party affiliation	lidates 1	Votes polled	SI No			Votes polled	SI.		lidates	Votes
	PP 26 Sargodha-IV				PP 26 Sargodha-IV				PP 26 Sargodha-IV				PP 26 Sargodha-IV	22.	Dayles.
£.	Dr. Samar Pervaiz Ghuman	IND	65	E	Malik Haq Nawaz Awan	IND	384	1.	MEHR GHULAM	PDA	25,618	ŧ.	Mr. Ashfaq Ahmad	IND	89
	Dr. Mian Amjad Hussain Joya	IND	103	2.	Malik Muhammad Aslam Kachela	IND	202	2.	DASTGIR LAK Mehr Muhammad Hayat Khan Lak	111	23,156	2.	Ningiana Mr. Bahar Azam Farooqi	IND	286
	Malik Shahnawaz	PTI	989	3.	Malik Muhammad Akram Kachela	IND	228	3.	Dr. Nisat Ahmad Deu	IND	6,712	3.	Mr. Abid Imtiaz Chatha	PAI	1,801
	Mahr Ghulam Dastigir Khan Lak	PPP	20,486		MEHAR GHULAM DASTGIR KHAN LAK	PPP	30,322	4,	Mr. Muhammad Iqbal (Retired)	IND	654	4.	Mr. Muhammad kibal	IND	496
	MEHR MUHAMMAD ANWAR HAYAT KHAN L	4K	29,630		Mehar Liaquat Hayat Lak	PIF	1,141	5,	Haji Bahar Azam Faroogi	IND	357	5.	Malik Muhammad Aslam	IJ	18,212
0.	Mehr Mohammad Khuda Bakhsh	IND	167		Mehar Muhammad Hayat Khan S/o Mehar Muhammad Yar Khan	IND	313	6.	Mian Allah Bakhsh	PAT	196		MEHR GHULAM DASTGIR LAK	PPP	29,266
					Meher Muhammad Hayat Khan Lak S/o Mehar Yar Muhammad Khan Lak	PML (N)	26,607	7.	Mr. Aurungzeb	IND	185	7.	Mehr Muhammad Hayat Khan	IND	6,951
								8.	Mehr Muhammad Khuda Bakhsh	IND	149				
								9.	Mr. Qadir Bakhsh Tiwana	IND	38				
		Valid Rejected	51,440 964		**************************************		59.197 472				57,065 465				57,101 598
		Total	52,404				59,669				57,530	-			57,699
	Registered voters Percentage of votes polled		1,25,636			,	1.18,849				1,13,909			-	
	to registered voters	(	41.71%)			(4	50.21%)				(50.51%)				.13,664 (0.76%)

-	1997				1993				1990				1988		
N	if. Names of contesting can b. with party affiliatio		Votes polled	SI.			Votes polled	SI. No.	Names of contesting cand with party affiliation		Votes polled	SL No.	Names of contesting candidate with party affiliation	6	Votes polled
	PP 27 Sargodha-V				PP 27 Sargodha-V				PP 27 Sargodha-V				PP 27 Sargodha-V		
ı.	Mr. Asif Ali Sheikh	IND	1,273	ř.	Clr. Al-Mustansar Ahmad Cheema	IND	205	Л.	CH. FARRUKH JAVAID GHUMAN	IND	33.988		Mr. Samar Parvez Ghuman	ppp	22,853
2.	Alhaj Mian Akhtar A. Shaheen	PTI	693	2.	CH. FARAKH JAVAID GHUMAN	PML(N	25,978	2.	Haji Muhammad Ashraf	Ш	13.342	2.	Haji Rai Khuda Bakhsah	IND	651
3	Mr. Pervaiz Sultan Bhatti	IND	9,083	(3)	Rai Pervaz Sultan Bhatti	PIF	12,867	3.	Rai Asif Sultan Bhatti	PDA	11,797	3.	HAJI MUHAMMAD ASHRAF Rai Asif Sultan Bhatti	IJI	31,417
4.	Chaudhry Almustansar Ahmad Cheema	IND	125	4.	Mr. Qamar Aziz	IND	040				8				200
5.	Chaudhery Farakh Javed	IND	5.364	5.	Mian Muhammad Khalid	PPP	21,758					5.	Rai Atta Muhammad	IND	118
6.	Ghuman Chaudhery Munir Ahmad	IND	94									6.		NPP	(K) 2.097
C.	Jan	411000											Kahloon		
7.	ROTT CONSTRUCTOR STORES TO MAKE 11	PML(N)	19,966												
8	Dr. Samar Pervaiz Ghuman	IND	307												
0.	Rana Munawar Hussain	IND	3,445												
0.	Roy Atta Muhammad Bhatti	IND	1,194		× 2										
11	Sheikh Muhammad Jamil	IND	2,269		-										
12	Mr. Muharomad Khawaja Khan	IND	311												
13,	300 S00 S00 S00 S00 S00 S00 S00 S00 S00	IND	80												
		Valid	54,204				61,448				59,127				57.29
		Rejected					536				414				:483
		Total	56,423				61.984				59,541				57,78
	Registered voters		1,25,443				1.13,486				1.09.668				1,09.74
	Percentage of votes polled to registered voters		(44.97%)				(54.62%)				(54.29%)			2	(52.65%

	1997				1993				1990						
SI.	Names of contesting car with party affiliation		Votes- polled	S		ndidates on	Votes polled	SI	L Names of contesting on	ndidates	Votes polled	SI	Contracting Co	milidates	Vote
	PP 30 Sargodha-VIII		II.		PP 30 Sargodha-VIII						[Antest:	NO	with party affiliar	ion	poller
Į,	Mr. Azhar Javaid Khan	IND	107	1.	Mr. Iltaf Hussain Ranjha	IND	78		PP 30 Sargodha-VIII				PP 30 Sargodha-VIII		
2.	Ch, Sikandar Hayat Ranjha	IND	59	2.				ls:	RANJHA	Di	29,555	İz	Mr. Shah Nawaz	131	21,066
	CH. SHAHNAWAZ				Warriacti	IND	36	2.	Mr. Muhammad Aslam Midhana	PDA	16,396	2.	Mr. Qamar Hayai	IND	1,470
	RANJHA		) 23.039	3.	Chaudhary Nek Muhammad Arain	IND	1.361	3.	Mian Iftikhar Ali Kalyar	IND	6,400	3.	Ranjha MR. MUHAMMAD		
	Ch. Niak Muhammad	IND	213	4.	Haji Khadim Hussain Ghuman	IND	537	4,	Ch. Hafeez Ullah	IND	823		ASLAM Mr. Nazir Ahmad	PPP IND	26,084
5.	and the same of th	IND	133	5.	Haji Muhammad Hussain Chatta	PIF	1.166	5.	Cheema Mian Ghulam Ali	IND	310			HNEE	92
6.	Mr. Shoukat Ali Warraich	IND	192	$G_{i_{\sigma}}$	Mr. Sikandar Hayat	IND	75				50000				
	Colonel Retired Fazal- ur-Rehman Awan	IND	282	Ť,	Ranjha Mr. Shah Nawaz Ranjah	PML (	N) 18,782						=		
8.	Mr. Muhammad Aslam Midhana	PPP	21,353	8.	Mr. Amar Asil Ranja	IND	32						2.		
	Mr. Muhammad Zafar Alam Midhana	IND	151	9.	Mr. Amar Atta Bajwa	IND	162								
				10,	Mr. Abdul Razzaq Khan MR. MUHAMMAD ASLAM MIDHANA	Ind PPP	422 28,291								
		Valid Rejected	45,529 1,001				50,942 481				53,485 439				48,712
		Total	46,530				51,423					_			426
	legistered voters	1	.20,681				0.000				53,924	4.			49,138
	ercentage of votes polled registered voters		8.55%)				1.15,8(8)				1.11,149			Ì,	11,125
-	and the contraction of the contr	(5)	11.33761			(	44.41%)			(	48.52%)			-19	1.22%)

-	1997				1993				1990				1988		
SI.	Names of contesting can with party affiliatio		Votes polled	SI. No.	Names of contesting candi with party attiliation		Votes polled	St. No.	Names of contesting cane with party affiliatio		Votes polled	St. No.	Names of contesting candidate with party affiliation	cs	Votes polled
	PP 31 Sargodha-IX				PP 31 Sargodha-IX				PP 31 Sargodha-IX				PP 31 Sargodha-IX		
ĺ	MR. AHMED KHAN	PML (N	22,853	Ü.	MR. AHMAD KHAN	PMI.	(N) 19,107	Į,	MEHR AHMAD KHAN	m	25,295	1.	Ch. Muhammad Hussain	JUIG	5,838
	HARAL		999	-0	HERAL Mr. Amjad Ali Noon	ppp	18,462	2	Mr. Muhammad Khan	PDA	20,471	2.	Mr. Muhammad Afzal		(K) L63
	Mr. Ishfaq Akhtar Ch. Muhammad Iqbal	PTI IND	465 117		Rana Muhammad Ashraf	IND			Ch. Muhammd Hussain Hanira	IND	2,851	3.	MR, MUHAMMAD KHAN JASPAL	PPP	22.983
4.	Ramay Ch. Muhammad Khan	ppp	14,050	4.	Rana Abdul Ghaffar	IND	281	4.	Mr. Birbal alias Abdul Rehman	IND	665	4,	Mr. Muhammad Saleem Khan	IND	1.515
5.	Mr. Kuleem Arshad Haral	IND	88	5.	Sheikh Ghulam Abbas Ali	IND	499		Kemuu			5.	Mr, Mussrat Ahmad	Ш	3,415
6	Mr, Muhammad Mohsin	IND	6,722	6	Jee Malik Beer Bal alias Abdul Rehman	IND	271					6.	Mehr Ahmad Khan Haraf	IND	12.33
				7.0	Mehr Muhammad Akhar Heral	PIF	10,037								
					Liciai					_	10000000				47.72
		Valid Rejected	44,295 1,190				50,719 416				49,282 403				42
		Total	45,485				51.135				49,685				48,14
	Registered voters		1,22,363				1.15,945				1,07,643		Tr.		1,07.26
	Percentage of votes polled to registered voters		(37.17%)				(44.10%)				(46.16%)				(44,88%

N	ames of contesting can	didates	Voies	(2)	N	Manager of the second of the second				1990					1988			
	with party affiliatio	n	polled	SI. No.		ames of contesting cand with party affiliation		Votes polled	SI. No.			Votes polled	SI.	No	ames of contesting can with party affiliatio	didates	Vot	
					PP 3	2 Sargodha-X				PP 32 Sargodha-X			- 1	nn 33			polk	20
	Anwar-ul-Flaq Piracha	PPP	23,61	S [	Mr. A	Anwar-ul-Haq Piracha	PPP	26,861	L	MR. ANWAR-UL-HAQ	PDA	20 410			Sargodha-X			
	ul-Haq Piracha	IND	28	4 2.		IJAZ AHMED	PML(N	27,254		PIRACHA Malik Ahmad Khan Noon	Ш				rwar-uf-Haq Piracha	PPP	26,93	1
Mr. M irach	Injahid Nadeem ia	PTI	359	3.		JK BHARTH sziz-ul-Haq Piracha	IND	1.203							Fazat Rahim	IND	7	4
MR. N	MUHAMMAD SIN SHAH	PML(N)	31,306			Inhammad Javed	PIF			Mr. Muhammad Khan	IND	1.255	3. 1	dr. Khi	izar Hayat	IND	150	2
Malik	Initiaz Alimed Barth	WP	63			/aryam		5,319		Mr. Inam-ul-Haq Piracha	IND	466	1. E	R. IJA	AZ AHMED MALIK	TH	30,745	5
fran z fr. W		IND PPP(SB)	253		Addison		IND	473	6.	Syeda Nasira Naqvi Malik Hamid Zaman Bhirth	IND PAT	301 : 218 :	5. S	heikh l	Khalid Masood	IND	426	ĕ
									8.	Mr. Hamid Ali Malik Muhammad Nawaz Awan	IND IND	137 50	0;: Iv	lalik N	Sasrullah Khan	IND	276	
		Valid Rejected	56.041 774					61,110				57,447					*******	
	i.	Total	56,815					61,576				411					58,604 514	
	red voters	ī.	.31,096									57.858					59,118	
regis	tage of votes pulled stered voters	(4)	3.33%)					.22,440			1,2	20,935				T.	20,549	
							(50	0.29%)			(47	.84%)					9,04%)	
						1993				1990					1988			
SL	1997 Names of contestin	ng candidat	tës 1	Votes	SI		g candidat	tes Voi		SI. Names of contestin No. with party aff	g candidate	s Votes polled		SI. No.	1988 Names of contesting with party affil			Vou
SI. No.	Names of contestir	ng candidat	tes p	Votes offed	Si-No.	Names of contesting with party affi	g candidat	tes Voi		St. Names of contestin	g eandidate thation.			No.	Names of contesting			
	Names of contestir	ng candidat	tes p		No.	Names of contesting with party affi PP 33 Khushab-1	iliation	poli	led	St. Names of contestin No. with party aff PP 33 Khushab-I	iliation		71	No.	Names of contesting with party affil	iation		poll
No.	Names of contextir with party aff PP 33 Khushab-I Mr. M, Rafi Khan (M	ng candida Hilation falik IN	nes p		No.	Names of contesting with party affi PP 33 Khushab-1 Mr. Iftikhar Hussain	iliation P	рон	2.257	SI. Names of contestin with party aff  PP 33 Khushab-I  1. MALIK MUKHTAR AHMAD AWAN	iliation.	polled 33.18	12	No. P	Names of contesting with party affil PP 33 Khushab-1 Malik Dost Muhammad Awan MALIK MUHAMMAI	intion	ppp	poll.
No.	Names of contestir with party aff PP 33 Khushab-I	ng candidat tiliation talik IN	p	olled	No.	Names of contesting with party affi PP 33 Khushab-1 Mr. Iftikhar Hussain Awan	P Awan II	poli ppp 2	i2.257	SL Names of contestin with party aff  PP 33 Khushab-I  MALIK MUKHTAR AHMAD AWAN  Maiik Muhammad Ja Awan	iliation III vaid IN	33.18 D 23.4	78	No. P	Names of contesting with party atfal vp 33 Khushab-I Malik Dost Muhammad Awan MALIK MUHAMMAI BASHIR AWAN	intion	PPP IND UI	11. 22.
No. 1. 2.	Names of contesting with party affine PP 33 Khushab-I Mr. M. Rafi Khan (M. Muhammad Rafique) Qari Aman Ullah Mr. Muhammad Aslan	ng candidat tiliation talik IN JU n Awan P	P ND UI(F)	offed 100	No.	Names of contesting with party affi PP 33 Khushab-1 Mr. Iffikhar Hussain Awan Malik Tanveer Sultan	P Awan D	рон	i2.257	SL Names of contestin with party aff  PP 33 Khushab-I  MALIK MUKHTAR AHMAD AWAN  Malik Muhammad Ja	iliation III vaid IN	33.18 D 23.49 D 5.7	78	No. P  1. M A 2. M E 3. M 4. N	Names of contesting with party affil PP 33 Khushab-1 Malik Dost Muhammad Awan MALIK MUHAMMAI	dation	PPP IND	
1. 2. 3. 4.	Names of contesting with party after the party after PP 33 Khushab-1  Mr. M. Rafi Khan (M. Muhammad Rafique) Qari Aman Ullah  Mr. Muhammad Aslan Malik Haider Usman	ng candidat riliation talik IN JU n Awan P	P ND UI(F)	100 132 1,528	No.	Names of contesting with party affi PP 33 Khushab-1 Mr. Iftikhar Hussain Awan Malik Tanveer Sultan MALIK MUKHTAR	P Awan D	poli ppp 2	i2.257	SI. Names of contestin with party aff  PP 33 Khushab-I  1. MALIK MUKHTAR AHMAD AWAN  2. Maiik Muhammad Ja Awan  3. Maiik flikhar Hussa	iliation IN vaid IN	33.18 D 23.49 D 5.7	78	No. P  1. M A 2. M E 3. M 4. N	Names of contesting with party affile P 33 Khushab-1 Malik Dost Muhammad Awan MALIK MUHAMMAI BASHIR AWAN Malik Mukhar Ahmed Mian Muhammad Abdo	dation	PPP IND UI	22.
No. 2. 3. 4. 5.	Names of contestir with party aft PP 33 Khushab-1 Mr. M. Rafi Khan (M Muhammad Rafique) Qari Aman Ullah Mr. Muhammad Aslan Malik Haider Usman Malik Muhammad Ja	ng candidation  talik IN  JU  n Awan P  I IN	PI ND UI(F) TI ND ND	100 132 1,528 7,513	No. 1. 2. 3.	Names of contesting with party affi PP 33 Khushab-1 Mr. Iftikhar Hussain Awan Malik Tanveer Sultan MALIK MUKHTAR	P Awan D	poli ppp 2	i2.257	SI. Names of contestin with party aff  PP 33 Khushab-I  1. MALIK MUKHTAR AHMAD AWAN  2. Maiik Muhammad Ja Awan  3. Maiik flikhar Hussa	iliation IN vaid IN	33.18 D 23.49 D 5.7	78	No. P  1. M A 2. M E 3. M 4. N	Names of contesting with party affile P 33 Khushab-1 Malik Dost Muhammad Awan MALIK MUHAMMAI BASHIR AWAN Malik Mukhar Ahmed Mian Muhammad Abdo	dation	PPP IND UI	11. 22.
No. 2. 3. 4. 5. 6.	Names of contesting with party affine with party affine PP 33 Khushab-I Mr. M. Rafi Khan (M. Muhammad Rafique) Qari Aman Ullah Mr. Muhammad Aslan Malik Haider Usman Malik Muhammad Ja Awan MALIK MUKHTAR AHMAD	ng candidation  Italik IN  JU  n Awan P  IN  aved IN	PO ND UI(F) TH ND ND ND PML(N)	100 132 1,528 7,513 18,391	1. 2. 3.	Names of contesting with party affi PP 33 Khushab-1 Mr. Iftikhar Hussain Awan Malik Tanveer Sultan MALIK MUKHTAR	P Awan D	poli ppp 2	i2.257	SI. Names of contestin with party aff  PP 33 Khushab-I  1. MALIK MUKHTAR AHMAD AWAN  2. Maiik Muhammad Ja Awan  3. Maiik flikhar Hussa	iliation IN vaid IN	33.48 D 23.47 D 5.7 D 1	78 21 21 22	No. P  1. M A 2. M E 3. M 4. N	Names of contesting with party affile P 33 Khushab-1 Malik Dost Muhammad Awan MALIK MUHAMMAI BASHIR AWAN Malik Mukhar Ahmed Mian Muhammad Abdo	dation	PPP IND UI	22. 21.
No. 2. 3. 4. 5.	Names of contestir with party aft PP 33 Khushab-1 Mr, M, Rafi Khan (M Muhammad Rafique) Qari Aman Ullah Mr. Muhammad Aslan Malik Haider Usman Malik Muhammad Ja Awan MALIK MUKHTAR AHMAD	ng candidati filiation  talik IN  JU  n Awan P  IN  aved IN  R P.	ND UI(F) TI ND ND PML(N)	100 132 1.528 7.513 18,391 24,738 2,259	1: 2: 3:	Names of contesting with party affi PP 33 Khushab-1 Mr. Iftikhar Hussain Awan Malik Tanveer Sultan MALIK MUKHTAR	P Awan D	poli ppp 2. ND 1.	(2.257) (6.715) (24.206)	St. Names of contestin with party aff  PP 33 Khushab-I  MALIK MUKHTAR AHMAD AWAN  Malik Muhammad Ja Awan  Malik Iftikhar Hussa  Malik Rab Nawaz	iliation IN vaid IN	33,18 D 23,4* D 5.7 D 1	32 78 21 22 503	No. P  1. M A 2. M E 3. M 4. N	Names of contesting with party affile P 33 Khushab-1 Malik Dost Muhammad Awan MALIK MUHAMMAI BASHIR AWAN Malik Mukhar Ahmed Mian Muhammad Abdo	dation	PPP IND UI	11. 22.
No. 2. 3. 4. 5. 6.	Names of contesting with party affine with party affine PP 33 Khushab-I Mr. M. Rafi Khan (M. Muhammad Rafique) Qari Aman Ullah Mr. Muhammad Aslan Malik Haider Usman Malik Muhammad Ja Awan MALIK MUKHTAR AHMAD	ng candidatriliation  tatik IN  JU  n Awan P  IN  aved IN  R P  wan II	PO ND UI(F) TH ND ND ND PML(N)	100 132 1.528 7.513 18.391 24.738 2.259 54.661	1. 2. 3.	Names of contesting with party affi PP 33 Khushab-1 Mr. Iftikhar Hussain Awan Malik Tanveer Sultan MALIK MUKHTAR	P Awan D	poli ppp 2 nD 1 pmL(N) 2	2.257 6.715 24.206 63,178 584	SI. Names of contestin with party aff  PP 33 Khushab-I  1. MALIK MUKHTAR AHMAD AWAN  2. Maiik Muhammad Ja-Awan  3. Malik Hikhar Hussa  4. Malik Rab Nawaz	iliation IN vaid IN	33.18 D 23.4 D 5.7 D 1	78 21 22 22 3603 5553	No. P  1. M A 2. M E 3. M 4. N	Names of contesting with party affile P 33 Khushab-1 Malik Dost Muhammad Awan MALIK MUHAMMAI BASHIR AWAN Malik Mukhar Ahmed Mian Muhammad Abdo	dation	PPP IND UI	22. 21.
No. 2. 3. 4. 5. 6.	Names of contesting with party affine with party affine PP 33 Khushab-I Mr. M. Rafi Khan (M. Muhammad Rafique) Qari Aman Ullah Mr. Muhammad Aslan Malik Haider Usman Malik Muhammad Ja Awan MALIK MUKHTAR AHMAD	ng candidatriliation  talik IN  II  II  IN  IN  II  II  II  II  II	POND UI(F) TI ND ND ND PML(N) ND	100 132 1.528 7.513 18.391 24.738 2.259 54.661	No. 1. 2. 3.	Names of contesting with party affi PP 33 Khushab-1 Mr. Iftikhar Hussain Awan Malik Tanveer Sultan MALIK MUKHTAR	P Awan D	poli ppp 2 nD 1 pmL(N) 2	(2.257) (6.715) (24.206)	SI. Names of contestin with party aff  PP 33 Khushab-I  1. MALIK MUKHTAR AHMAD AWAN  2. Maiik Muhammad Ja-Awan  3. Malik Hikhar Hussa  4. Malik Rab Nawaz	iliation IN vaid IN	33,13 D 23,4* D 5.7 D 1	78 21 22 503 553	No. P  1. M A 2. M E 3. M 4. N	Names of contesting with party affile P 33 Khushab-1 Malik Dost Muhammad Awan MALIK MUHAMMAI BASHIR AWAN Malik Mukhar Ahmed Mian Muhammad Abdo	dation	PPP IND IJI IND	11. 22. 21. 1.
No. 2. 3. 4. 5. 6.	Names of contesting with party affine with party affine PP 33 Khushab-I Mr. M. Rafi Khan (M. Muhammad Rafique) Qari Aman Ullah Mr. Muhammad Aslan Malik Haider Usman Malik Muhammad Ja Awan MALIK MUKHTAR AHMAD	ng candidatriliation  talik IN  II  II  IN  IN  II  II  II  II  II	POND UI(F) TI ND ND PML(N) ND Valid Rejected	100 132 1,528 7,513 18,391 24,738 2,259 54,661 1,822	No. 1. 2. 3.	Names of contesting with party affi PP 33 Khushab-1 Mr. Iftikhar Hussain Awan Malik Tanveer Sultan MALIK MUKHTAR	P Awan D	PPP 2:	2.257 6.715 24.206 63,178 584	SL Names of contestin with party aff  PP 33 Khushab-I  1. MALIK MUKHTAR AHMAD AWAN 2. Maiik Muhammad Ja Awan 3. Malik Iftikhar Hussa 4. Malik Rab Nawaz	iliation IN vaid IN	33.18 D 23.4 D 5.7 D 1	78 78 21 22 22 25 553	No. P  1. M A 2. M E 3. M 4. N	Names of contesting with party affile P 33 Khushab-1 Malik Dost Muhammad Awan MALIK MUHAMMAI BASHIR AWAN Malik Mukhar Ahmed Mian Muhammad Abdo	dation	PPP IND III IND	11. 22. 21.

	1997				1993				1990				1988		
SL No.	Names of contesting cand with party affiliation		Votes polled	SI. No.			Votes polled	SL No.	Names of contesting cand with party affiliation		Votes polled	Sl. No.		intes	Vote
	PP 34 Khushab-II				PP 34 Khushab-II				PP 34 Khushab-II				PP 34 Khushab-II		
Te:	Alhaj Malik Saleh Muhammad Gunjia/	IND	14.414	ıŒ.	ALHAJ MALIK SALEH MUHAMMAD GUNJIAL	PML(N)	34,651	Ē	MALIK KHUDA BUKHSH KHAN	IJI	34.639	Ĺ.	Haji Malik Atta Muhammad	PAI	14,833
	Sardar Navced Haider Khan Baloch	PTI	1.217	2.	Sardar Navced Haider	IND	1.508	2.	Sardar Shujah Muhammad Khan	PDA	28,340	2.	Mr. Khaliq Dad Bandial	ppp	16,300
	Malik Khuda Bukhsh Khan Tiwana	IND	25.789	35	Malik Khuda Bukhsh Tiwana	PML(J)	28.773	3	Mr. Zatur Ahmed Bandial	PAT	13,916	X.	Sardar Shujah Muhammad	IND	17.94
	MALIK MUHAMMAD HAYAT UTRA	PML(N	34,670	4.	Mr. Muhammad Hayat Utra	IND	18,029	45	Mr. Nazar Muhammad Gahi	IND	2.592	4.	Mr. Mehbooh Ali	IND	365
				5.	Mr. Nazar Muhammad Gahi	IND	1,615	5.	Allama Muhammad Salman Salfi	IND	258	5.	MALIK KHUDA BAKHSH KHAN	IND	23,31
								6.	Mr. Ali Hussain Khan	IND	184				
		Valid	76,090				84,576				79,929				72,76
		Rejected	1,047				968				678				849
		Total	78,137			-	85,544				80.607		//		73,605
	Registered voters Percentage of votes polled		1,59,098			1	1.53,066				1,45,038		,		1,41,215
	to registered voters		(49,11%)			C.	55.89%)				(55.58%)			(	52.13%)

	1997				1993				1990				1988		
St. No.	Names of contesting can with party affiliation		Votes polled	SI. No.			Votes polled	SI			Votes -	SI. No.		ates	Votes
	PP 35 Khushab-III				PP 35 Khushab-III				PP 35 Khushab-III			П	PP 35 Khushab-III		1.0.000
	MR, TASAWAR ALI KHAN	PML(N)	35,304	1.	Mr. Ahmad Nacem Khokhar	IND	97	$J_{\infty}$	MALIK KHUDA BUKHSH WADHAL	IND	31,013	1.	Hafiz Khan Muhammad	JUI(F)	4,78
	Ch. Ishafaq Ahmed Ghulam Akbar Bhatti	IND	542 657	3,	Ch. Muhammad Ahmed CAPT DR. MUHAMMAD RAFIQUE	IND	100 31,397	2. 3.	Mr. Khan Muhammad Dr. Capt. Muhammad	PDA IJI	19,827 17,522	2.	Mr. Khan Muhammad DR. CAPTAIN MUHAMMAD	PPP IJI	24,58
	Qari Saeed Ahmed Asad Muhammad Ijaz Aheer	JUI(F) PPP	3,196 5,340		Mr. Muhammad Ejaz Aheer Malik Khuda Bakhsah Wadhal	PPP IND	20,170 16,584	4.	Rafique Mr. Shahadat Khan Mian Muhammad Siddique	IND IND	392 127		RAFIQUE Malik Maula Dad	PAI	2,82
	Malik Muhammad Rafique Naich	IND	17,704		wadnai										
		Valid Rejected	62,743 1,809				68,348 873		*		68,881 624				64,63
		Total	64,553				69,221				69.505				65.218
	egistered voters recentage of votes polled		1.58,918				1,51,940		al .		1.45.776			-	44,49
	registered voters	- (	40.61%)				(45.56%)				(47.68%)				5.14%

	1997				1993				1990				1988		
SL No.	Names of contesting can with party affiliation		Votes polled	SI. No.			Votes polled	SI			Votes polled	SI. No.	Names of contesting cand with party affiliation		Votes
	PP 36 Mianwali-I				PP 36 Mianwali-1				PP 36 Mianwali-I				PP 36 Mianwali-I		
J.	Alhaj Muhammad Altaf Ahmed Khan	PML(N	12,158	I.	Haji Adam Khan	IND	406	1.	HAJI GHULAM RASOOL KHAN	m	29,090	1,	Mr. Sana Ullah Khan	ıÑb	1,402
2,	Haji Adam Khan Khattak	IND	1_094	2.	Haji Ghulam Rasool Khan	IND	22,546	2.	Mr. Abdul Rehman Khan	IND	23,745	2.	HAJI GHULAM RASCOL KHAN	111	24,233
3.	HAJI GHULAM RASOOL KHAN SHADI KHEL	1 .70 175	17,700	3.	Khawaja Ameen-ud-Din Sialvi	ppp	1.976	3.	Mr. Muhammad Nawaz	IND	780	3,	Mr. Sultan Muhammad Salah-ud-Din Khan	IND	9,900
	Mr. Khalid Mascod Khan	IND	6.036	4,	Mr. Shafa Ullah Khan	IND	892	4.	Mr. Darya Khan	IND	621	4	Mr. Abdul Rehman Khan	IND	13,627
	Mr. Shafa Ullah Khan	IND	322	5.	MR. ABDUL REHMAN KHAN BABLI	IND	32,336	5.	Qazi Amir Abadullah Khan	PDA	254	5.	Qazi Amir Abdullah Khan	IND	992
	Mr. Abdul Rehman Khan Alias Bubli Khun	IND	8,294					6.	Mr. Asmat Ullah Khan	IND	88	6.	Mr. Muhammad Mumiaz Ahmad	IND	76
7.	Mr. Minar Khan Khattak	PTI	3,271										Aimad		
		Valid	48,875				58,156				54.578				1201-2007
		Rejected					956				732				50,230 783
		Total	50,797				59,112				55,310				51,013
	Registered voters Percentage of votes polled		1,28,504				1,23,002				1.13.428				1.12,844
	to registered voters	11	(39.52%)				(48,06%)				(48.76%)				(45.21%)

	1997				1993				1990				1988		
SI. No.	Names of contesting cand with party affiliation		Votes polled	SI. No.	Names of contesting can with party affiliation		Votes polled	SI. No.	Names of contesting cand with party affiliation		Votes polled	SI. No.	Names of contesting candid with party affiliation	ates	Votes
	PP 37 Mianwali-II				PP 37 Mianwali-II		-		PP 37 Mianwali-II				PP 37 Mianwali-II		
	НАЛ MUHAMMAD IKRAM ULLAH KHAN	IND	17,902	ĺ,	HAJI IKRAM ULLAH KHAN	IND	31,528	ĺķ	KHAN AAMIR HAYAT KHAN	IJ	34,640	1.	Khan Asghar Aziz Khan	IND	6.5
	Haji Noor Khan	PML(N	9,669	2.	Sardar Rafeeq Khan	IND	135	2.	Mr. Tariq Abbas Khan	PDA	17,297	2.	KHAN GUL HAMID KHAN	IND	24,293
	Mr. Aamer Hayat Khan Rokhri	IND	15,404	3.	Mr. Sadaqat Ullah Khan	ppp	438	3.	Khan Asghar Aziz Khan	IND	630	3.	Syed Iqrar Hussain Shah	TNFJ	4,207
	Colonel Muhammad Hasan Khan	PTI	6,353	4.	Mr. Aamir Hayat Khan	IND	26,567	4.	Mr. Shahid Hamid Khan	IND	314	4.	Mr. Shahid Hameed Khan	IND	4)4
5.	Captain (Retd.) Haq Nawaz Khan	IND	2.786					5.	Mr. Amir Abdullah Khan Salar	IND	270	5.	Mr. Tariq Abbas Khan	IND	8.722
	Mr. Muhammad Sardar Bahadar Khan	IND	375					6.	Mr. Muhammad Kifait Ullah Khan	IND	87	6.	Qazi Amir Abdullah Khan	IND	159
7.	Malik Allah Yar Khan Awan	IND	115									7.	Malik Taj Muhammad Khan	ppp	15,805
К.	Malik Muhammad Amir Awan Advocate	IND	236												
		Valid	52,840				58,668		THE STATE OF		. 53,238	П			53,665
		Rejected	1.844				719				547				660
		Total	54,684				59,387				53.785				54,325
	Registered voters		1,34,130				1,24,788				1,18,308				1.16.788
	Percentage of votes polled to registered voters		(40,76%)				(47.59%)				(45.46%)			1	46,52%

N
_
-
01

	1997				1993				1990				1988		
SI. No.	Names of contesting car with party affiliation		Votes polled	SI.			Votes polled	SI. No.			Votes polled	SI.		attes	Votes
	PP 38 Mianwali-III				PP 38 Mianwali-III				PP 38 Mianwali-III				PP 38 Mianwali-III		
	Mr. Amir Abdullah Khan Pannu Khel	IND	15,427	I.	Mr. Amir Abdullah Khan Niazi Wattakhel	IND	11.718	1.	HAJI GUL HAMEED KHAN ROKHRI	IJI	12.867	1.	Mr. Amir Abdullah Khan	JUIG	0 2,263
2. 1	Mr. Alamgir Khan	IND	740	2,	MR. INAM ULLAH KHAN	PML(N)	14.793	2.	Mr. Amir Abdullah Khan Niazi Wattakhel	IND	12,077	2.	Mr. Sardar Khan	IND	527
1. 1	Mr. Abdul Aziz Khan	NPP	1.896	3.	Haji Amir Abdullah Khan Pannukhel	IND	11,992	3.	Haji Amir Abdullah Khan	IND	11,920	3.	Sardar Rafique Khan	IND	430
	Col. (Retd.) Muhammad Aslam Khan	PTI	440	4.	Khan Amir Abdullah Khan Salar	PML(F)	120	4.	Mr. Muhammad Munir Malik	IND	7.354	4.	Mr. Abdul Sattar Khan	PPP	4,901
	ol. (Retd.) Nasim Khan	IND	9,295	5.	Sardar Rafig Khan	IND -	7.3	5.	Hali Alam Sher	IND	3,724	5.	Mr. Muhammad Amir Malik	IND	56
. N	Aalik Muhammad Ameer Bhachar	IND	259	6.	Mr. Mumtaz Ahmed Malik	IND	14,120	6.	Mian Ghulam Hayder Malik		4.004		Mr. Muhammad Mumtaz Khan Advocate	DI.	2,612
	IR, MUMTAZ AHMED MALIK	PML(N)	26,914	7.	Mian Riaz Ahmad Miana	IND	7.317	7.	Mr. Muhammad Saleem Akhtar	IND	2,018	7.	MR. MUHAMMAD NASEEM KHAN	IND	23,028
				8.	Mian Ghulam Haider	IND	77	8.	Mr. Ata Muhammad	IND	1.466	8.	Malik Muhammad Muzaffar	IND	7.513
								9.	Mr. Abdul Majeed Khan	IND	1.377		Mr. Mumtaz Ahmed Malik	IND	12,936
								10.	Mr. Inayat Ullah Khan	IND	335	UP T.	The state of the s		LECEN
								11.	Mr. Muhammad Yousaf Khan	IND	270				
								12,	Khan Asghar Aziz Khan Rokhri	IND	235	90.			
								13.	Sardar Rafiq Khan	IND	79				
								14.	Mr. Dost Muhammad Bhachar	IND	56				
		Valid	54,971				60,210				57,782				54,266
		Rejected	A SHOULE				594				622				618
		Total	56.575				60,804				58,404				54,884
	egistered voters ercentage of votes polled		1.23.834			1	,22,890				1,19,053				.17,878
to	registered voters	(	45.68%)			(4	9.48%)				(49.06%)			U	(6.56%)

	1000				1993				1990				1988		
SL No.	Names of contesting candi with party affiliation	dates	Votes polled	SI.	Names of contesting candid		Votes volled	SI. No.	Names of contesting candi with party affiliation		Votes polled	SI, No.	Names of contesting candida with party affiliation	ites	Votes polled
			***************************************	-	PP 39 Minnwali-IV				PP 39 Mianwali-IV				PP 39 Mianwali-IV		
	PP 39 Mianwali-IV Mr. Allah Nawaz Khan	IND	11,179	L	THE SECTION OF THE PROPERTY OF	IND	32	t.	MR. MUHAMMAD SIBTAIN KHAN	IND	29,582	1.	Mr. Ahmad Hayat Khan	IND	21,464
5.0	Syed Nuseer Ali Shah	HPG	1,147	2.	Haji Zia Ullah Khan	IND	6,036	2.	Malik Ghulam Shabbir	IJI	23,881	2.	Mr. Muhammad Saced Asadi	PAI	8,160
	Sahibzada Muhammad	IND	1,310	3.	Pannukhel Khan Mureed Mendhi Khan	IND	11,478	3.	Joiya Mr. Rabnawaz Khan	IND	1,049	3.	Mr. Muhammad Tufail Raza	IND	2,921
30	Safidar Shah Mr. Muhammad Sibtain	IND	15,390	4.	Mr. Khurshid Ali Shah	IND	272	4.	Mr. Muhammad Hussain	IND	957	4.	Mr. Mureed Abbas	IND	307
4.	Khan Mr. M.Saeed Ullah Khan	PTI	3,568	5.	Mr. Rab Nawaz Bhachar	IND	637	5.	Kundi Mr. Zafar Mahmood Kundi,	IND	917	5.	MALIK GHULAM SHABBIR	m	22,19
5.	Sumbal Malik Rab Nawaz Bhachar	IND PML(N	1,450	6.	Syed Nasir Ali Shah	IND IND	1,199	6. 7.	Advocate Mr. Muhammad Anwar Malik Alamgir	PAT IND	494 384	6.	Malik Muhammad Iltaf Vakil	PPP	.46
	MALIK GHULAM SHABBIR JOYA	PMLC	() Alliante	8. 9. 10.	Pannukhel Faqir Abdul Majeed Khan Mr. Muhammad Nasar Ullah	IND IND PML(N	18,258 402\ N) 20,887	8.	Mr. Khursheed Ali Shah	IND	196				
		Valid Rejecti	54,296 ad 1,554		SHADDIK 30/13		59,363 645				57.460 532				55.5
		Total	55,850				800,008				57.992	_			56.1
	Registered voters		1,12,995				1,08,501				1,04,777				1,03.9
	Percentage of votes polled to registered voters		(49,42%)				(55.31%)				(55,35%)	<u> </u>			(54.019

١	ĸ		,
A	ŗ	٠	è
'n	2		
v	7	7	•

	1997				1993				1990				1988		_
SI. Va.	Names of contesting can with party affiliation		Votes polled	SL No.	Names of contesting candi with party affiliation		Votes polled	SL No.			Votes polled	SI No.	. Names of contesting candid	ates	Vote
	PP 40 Bhakkar-1				PP 40 Bhakkar-I				PP 40 Bhakkar-I			¥!	PP 40 Bhakkar-I		
K	IR. SAEED AKBAR HAN	IND	44,962	t.	Haji Ghulam Raza Baloch Mammar	PPP	2,089	8.	MALIK AMAN ULLAH	m	42,586	0.	Mr. Ashfaq Ahmad Kharal	PPP	1.91
	fr, Ghazanfar Ahbas hinnah	PML(N)	42.079	2. 3.		IND PML(N)	51,558 31,010	2. 3.	Malik Muhammad Iqhal Mr. Ghulam Raza	IND PDA	29,784 4,156	2.	MR. SAEED AKBAR KHAN Malik Aman Ullah	III IND	41,29
		Valid Rejected	86,981 1,878				84.657 701				76,526 545			HAZ	78.95
		Total	88,859				85,358				77.071				
	egistered voters recentage of votes polled		1.51.869			1	.36,184				1,26,458				79.61
	registered voters	(	58.51%)			(6	(2.689)				(60.95%)				62.96%

	1997				1993				1990				1988		
SI.	Names of contesting cand		Votes polled	SI.	Names of contesting cand with party affiliation	William	Votes polled	SI. No.	Names of contesting cam with party affiliation		Votes polled	SI. No.	Names of contesting candida with party affiliation	ics	Votes polled
	PP 41 Bhakkar-II				PP 41 Bhakkar-II				PP 41 Bhakkar-II				PP 41 Bhakkar-II		
	Hafiz Abdul Hameed Khalid	MIP	1,686	Į,	MR. AHMAD HASSAN KHAN	IND	22,568	$\mathfrak{f}_{\hat{a}}$	MALIK GHAZANFAR ALI	m	44,021	ĵ,	Mr. Aman Ullah Khun	IND	540
	Mr. Abdul Jabbar Khan	IND	9,334	2.	Hafiz Mumtaz Ali Mr. Muhammad Arshad	IND	16.830 520	2.	Mr. Saced Akhar Khan Maulana Muhammad	IND JUI(F)	22,939 5,683	2.	Hafiz Mumtaz Ali MR. AZIZ AHMAD KHAN	IND	3,258
	Qari Aziz-ur-Rehman	JUI(F)	563	3.	Faqcer	IND	306	4	Abdullah Malik Muhammad Afzal	PDA	498	4.	Malik Ghazanter Ali	IND	44
	Mr. Muhammad Arshud Faqir		231	::40	Mr. Muhammad Ramzan Awan	PML(N		5.	Mr. Muhammad Arshad	IND	485	5.	Malik Ghulam Qadir	PAI	18,657
25	Mr. Muhammud Sanaullah Khan	IND	20,924	5.	Malik Ghazanfar Ali		797	(Ht.)	THE PARTIES AND ADDRESS OF THE PARTIES AND ADDRE			6.	Malik Muhammad Afzal Rodi	PPP	8.89
S	Mr. Muhammad Ramzan Awan	IND	767	6.	Malik Muhammad Afzal	PPP							Khel		
	Malik Ghazanfar Ali Khohawar	IND	16.452	7.	Mr. Najeebullah Khan	IND	15,540								
c	MR. NAJEEB ULLAH KHAN	PML(N	23,989												
	Mr. Noor Muhammad	bbb	598											-	78.5
		Valid Rejecte	74,544 d 2,774				78,505 888				73,626 733				67.6 6.
		Total	77,318	_			79,393				74,359				68.25
		TOTAL	-				1,43,857				1.34,835				1.34.80
	Registered voters Percentage of votes polled to registered voters		(52:28%)				(55,19%)				(55.15%)				(50.635

	,	Ċ	
	١	2	۶
		١	ζ
	Ī		
	•	-	_

	1997				1993				1990				1988		
SI. No.	Names of contesting can with party affiliation		Votes polled	SI. No.			Votes polled	SI.	Names of contesting car with party affiliation		Votes polled	SI.	Names of contesting candi with party affiliation		Vote
	PP 42 Bhakkar-III				PP 42 Bhakkar-III				PP 42 Bhakkar-HI				PP 42 Bhakkar-III		
	Malik Zulfiqar Hussain Gorsha	PPP(SB	805	ł.	Mr. Sarfraz	IND	402	L	MR. NAEEM ULLAH KHAN SHAHANI	111	40,136	J.	Hafiz Mumtaz Ali	IJ	20,492
2.	Mr. Nazir Ahmad Uttra	IND	34,397	2.	Mr. Muhammad Nawaz Chhina	PIF	2.337	2.	Mulik Nazir Ahmad Utra	PDA	19,608	2.	Syed Sabir Hussain Shah	TNE	3,840
	MR. NAEEM ULLAH KHAN SHAHANI	PML(N)	42,406	3	MALIK NAZIR AHMED UTRA	IND	43,311	3	Hafiz Mumtaz Ali	IND	8,526	3.	Syed Nazar Ahhas Naqvi	ppp	6.15
				4.	Mr. Nacemullah Khan Shahani	PML(N)	32,317	4.	Mr. Muhammad Aslam Bhatti	IND	1,065	4.	Mr. Muhammad Ayyuh	IND	1.17
								5.	Mr. Rusheed Akbar Khan	IND	354	5.	MR. MUHAMMAD ZAFRULLAH KHAN	PAI	36,68
								6.	Rana Muhammad Ayyub	IND	321		CONTROL PRIMIT		
								7.	Mr. Muhammad Shareef Babu	PAT	305				
		Valid	77,608				78,367				70,315			7	68,35
		Rejected	1,402				585				646				595
		Total	79,010				78,952				70,961				68,946
	Registered voters Percentage of votes polled		1,48,040			1	,33,500				1,24,136				,24,045
	o registered voters	(	53,37%)			(:	59.14%)				(57.16%)			(5	5.58%

-	1097				1993				1990				1988		
SI.	Names of contesting canc		Votes polled	SI.			/otes olled	SI. No.	Names of contesting candid with party affiliation		Votes polled	SI. No.	Names of contesting candidate with party affiliation		Votes polled
	PP 43 Faisalabad-I				PP 43 Faisalabad-I				PP 43 Faisalabad-l				PP 43 Faisalabad-1		
E	Ch. Muhammad Arshad	ppp	[4,351	ĵ.	Mr. M. Saced Awan	IND	1.38	L	DR. MUHAMMAD SHAFIO CHAUDHRY	131	30,108	t.	Ch. Jaffar Hussain	IND	4.257
2	Ch. Muhammad Anwar	IND	1,313	2.	Ch. Shaukai Ali	IND	95	2.		PDA	15,911	2.	Ch. Muhammad Anwar	IND	6.847
3.	Rana Muhammad Idrees	IND	71	30	Ch. Muhammad Arshad	PPP	25.464	3.	Mr. Manzoor Ahmad Zahoer	IND	4,909	3.	Mr. Khalil Ahmad Khan		K) 1.270
4.	Khan (Retired) Rana Muhammad Zubair	IND	130	4.	Ch. Muhammad Afzal Khan	IND	60	4.	Mr. Maula Bakhsh Chaudhry	IND	2,645	4.	Sardar Dildar Ahmad Cheema	IND	183
	Ebsan		0.2 4256		Ch. Muhammad Anwar	IND	289	5	Mr. Muhammad Anwar	IND	1.540	5.	Mr. Umer Khatab	IND	3,392
5.	MR. ZAHID NAZIR	IND	15.459	5.	Ch. Muhammad Saddique	IND	20			IND	163	6.	Mr. Muhammad Akhtar Bhatti	IND	1.38
6:	Syed Muhammad	IND	58	111		TESTS	9.5	12011	A1004 A100-00-00-00-00-00-00-00-00-00-00-00-00-						
	Makhdoom Gillani			-	Randhawa	UM	824	7.	Mr. Arif Touseef	IND	123	7.	Mr. Muhammad Arshad Khan	III	5.32
7.	Master Ghulam Sarwar	PTI	100	7.	Ch. Nazar lqbal Haji Talib Hussain Awan	IND	2.953	8.		IND	86	8.	Mr. Muhammad Ashraf Ameen		3,35
8.	Mr. Muhammad Aamin	UNI	201	8.		PML(N)		9.		IND	76	9.	Mr. Muhammad Akhar Awan	IND	T
9,	Muhammad Akram Afzaal	IND	2,991	9.	DR. MUHAMMAD SHAFIQUE CH.					IND	50	10.	(Retired) MR. MUHAMMAD AKRAM	PPP	14,4
Œ	Mr. Muhammad Mustansar	PML(N)	10,890	10.	Mr. Zubair Ehsan	PIF	643	10.	Ch. Muhammad Amin				AFZAAL	IND	
Ł.	Asad Mian Muhammad Afzal	IND	163	11.	Mr. Manzoor Ahmed Zahoor	PML(F)	2,678	11.	Rana Zahid Touseef alias Nazir Touseef	IND	47	11.			
2	Maj. (Retd.) Hamid Ullah	IND	76	12_	Mr. Nazir Ahmed Mughal	IND	655	12.	Malik Baghail Khan	IND	21	12.	Maula Bux Chaudhary	JAH	P 3,6
3.	Awan Mr. Nisar Hussain Awan	WP	1,875					13.	Rana Muhammad Arshid Khan	IND	18				
								14.	Mr. Muhammad Adrees Khan	IND	12	- 25			
		1201240	con Sent	_			59,434				55,709				51.3
		Valid Rejected	47,678 2,755				519				421				5
		Total	50,433				59,953				56,130				51.9
	Registered voters		1,11,.148				1,11,223				1,06,107				1,06.0
	Percentage of votes polled to registered voters		(45.37%)				(53.90%)				(52.90%)				(48,98

	1997				1993				1990				1988		
SI No	Names of contesting canc with party affiliation		Votes polled	St No.			Votes polled	SI. No.			Votes polled	SI. No.		lines	Votes polled
	PP 44 Faisalabad-II				PP 44 Faisalabad-II				PP 44 Faisalabad-II			4	PP 44 Faisalabad-II		
I.	Mr. M. Akhar Awan	IND	105	Ē	Mr. Ahmed Ali Bhani	IND	130	Ĭ,	MR. KHALIKD MAHMOOD KHAN	IJ	27.545	$\hat{f}_{\text{st}}$	Ch. Azhar Hussain	IND	164
2,	CH. AZHAR HUSSAIN Ch. Inayat Ullah Randhawa	PML(N IND	27.519	2.	Ch. Atiqullah Khan Mr. Faqir Muhammad	IND PML(F)	8,606 585	2.	Malik Nawah Sher Mr. Muhammad Ijaz Butt	PDA IND	20,634	2.	Khan Khalid Mehmood Khan	PAI	14,197
4.	Ch. Muhammad Younis Shahid	IND	81	4.	Haji Rana Muhammad Asghar Hameed	IND	142	4,	Mehr Muhammad Aslam	IND	381	4	Khawaja Abdul Hamced Butt Rana Munawar Khan	IND	1.5 28
-	Ch. Nazar Mühammad Tarar Haji Muhammad Asghar	IND	98 33	5.	Mr. Khalid Mehmood Khan Rana Muhammad Shatqat Ali	PML(N) IND	17,317	5.	Maulvi Abdul Ghafoor Ch. Azhar Hussain	IND IND	207	5.	Mr. Rasheed Ahmad Mr. Abid Ali	JAHP	
7. 8.	Khalid Mehmood Khan Rana Bakhat Bedar Khan	IND	656 13,733	7. 8.	Mr. Abid Ali MALIK NAWAB SHER	IND PPP	71 24.173	7.	Ch. Abid Ali	IND	31	7.	Mr. Abdul Ghafoor Mr. Muhammad Ismail Khan	IND	325 90
9.	Rai Shujja Tanvir Rahi	IND	ION	9. 10.	WASEER Moulvi Abdul Ghafoor Mr. Waseem Ahmed Farooqi	IND PIF	252 1.197					9. 10. 11.	Mr. Muhammad Ijaz But MALIK NAWAB SHER Mian Ghulam Dastgir Bari	IND PPP LII	132 19,798 13,136
		Valid Rejected	42.551 924				52,488 334				49.836 363		Mani Gudian Dasign Bari	rit:	48,014
		Total	43.475				52,822				50,199				48,612
	Registered voters Percentage of votes police		1,13,008			3	.10.810				1,03,383			1	.02,840
	to registered voters	(	38,47%)		8	.(4	17,67%)				(48.56%)			(4	17.27%)

	1997				1993				1990				1988		
SI. No.	Names of contesting cand with party affiliation		Votes polled	SI, No.	Names of contesting cand with party affiliation		Votes polled	SI. No.	Names of contesting candi with party affiliation	dates	Votes polled	St. No.	Names of contesting candida with party affiliation	tes	Votes polici
	PP 45 Faisalabad-III				PP 45 Faisalabad-III				PP 45 Faisalabad-III				PP 45 Faisalabad-III		
l.	Ch, Manzoor Ali	IND	245	Ϊb	Haji Muhammd Nawaz Kalyar	PML(N)	24,898	1.	HAJI MUHAMMAD NAWAZ KHAN	Ш	33,946	L	Haji Muhammad Nawaz Khan	131	21.313
2.	HAJI MUHAMMAD NAWAZ KHAN KALYAR	PML(N)	22,094	2.	Syed Iftikhar Hussain Bukhari	IND	1,864	2.	Mr. Muhammad Wasi Zafar	PDA	16,847	22	Mr. Haq Nawaz Khan	IND	1,02
2	Rana Shabbaz Ali	PPP(ZA	B) 688	3	MR. MUHAMMAD WASI	PPP	26,316	3.	Mr. Haq Nawaz Khan	IND	303	3.	Mr. Haq Nawaz Khan Niazi	IND	3,17
	Rai Muhammad Jafar Khan	IND	9.903		ZAFAR			4	Mr. Shahadat Khan	IND	238	4.		PAI	8
	Rai Muhammad Hayat Khan		574					5.	Mr. Harneedullah Khan	JAS	210	,5.	Rai Bashir Ahmad Khan	IND	3
	Rai Nascer Ahmad Shaheen		140					6.	Rai Muhammad Jaffar Khan (Retired)	IND	82	6.	Rai Faaiq Mahmood	IND	- 3
ě	Mr. Muhammad Wasi Zafar	PPP	12.546					7.	Mr. Muhammad Abdul Khaliq Shah Hashmi	IND	82	7.	Mr. Muhammad Sarfraz	IND	0
3.	Malik Khalid Mubarz Khan Awan	PTI	887					8.	Rai Hayai Khan	IND	41	8.	MR. MUHAMMAD WASI ZAFAR	PPP	22.3
	. 447.447.	Valid	47,077				53.078				51,749				49.5
		Rejected					390				376				5
		Total	49,156				53,468				52,125				50.1
	Registered voters		1,31,500				1.33,724				1,29,567				1.29.5
	Percentage of votes polled to registered voters		(37.38%)				(39.98%)				(40,23%)				(38.68

		2
	Κ	g
2		٦
	٧.	: 0

	1997				1993				1990				1988		
SI. No			Votes polled	SI.			Votes polled	SI. No.			Votes polled	SI. No.		ites	Votes polled
	PP 46 Faisalahad-IV		1		PP 46 Faisalabad-IV				PP 46 Faisalabad-IV				PP 46 Faisalabad-IV		
Ē	Ch. Tasneem Elahi	PPP	5,115	1.	Mr. Ali Akhtar Khan	IND	581	Ĺ.	MR. MUHAMMAD AKRAM CHAUDHRY	111	37.975	1.	Mr. Bahadar Ali Khan	IND	5,069
2.	Ch. Munir Ahmad Khan	IND	48	2.	Mr. Muhammad Akram Chaudhry	PML(N	1) 26,400	2.	Ch. Muhammad Zaheer-ud Din	PDA	15,607	2.	Ch, Azhar Hussain (Retd)	IND	314
3,	Ch. Nazir Ahmad Bhatti	IND	89	3.	MR. MUHAMMAD ZAHEER-UDDIN KHAN	PPP	29,896	3.	Mr. Muhammad Aslam Khan Balooch	IND	4,558	3.	CH. MUHAMMAD ZAHEER-UD-DIN	ppp	21,761
	Rana Shabbir Ahmad Khan	IND	232	4.	Malik Muhammad Anwar	PIF	591	4.	Mr. Abdel Khaliq	IND	519	4	Ch. Nazir Ahmad Bhatti (Retd.)	PAI	378
-5	Rana Talib Hussain	IND	15,079						Mr. Mumtaz Ahmad	PAT	276	5	Rai Rah Nawaz (Retd.)	IND	59
6	Rai Hag Nawaz Kharal	IND	4,692					6.	Mr. Bagar Hussain Akhtar	IND	81	6.	Rai Usman Ahmad Khan	IND	1.477
7	Rai Sakhawat Ali Khan	IND	30						NAMES OF STREET			7.	Syed Abrar Hussain Shah Bukhari	IND	60
8.	Syed Muhammad Hussain Shah	IND	280									8.	Mr. Faqir Muhammad	IND	672
9.		IND	144									9.	Mr. Muhammad Iqbal Khan	IND	72
	Mr. Muhammad Aslam	IND	194									10.	Mr. Muhammad Akram	131	21,000
100	Khan Baluch	100,000											Chaudhry		
11.	Control Contro	PML(N)	21,721									11.	Mr. Muhammad Ali	JAHI	346
	AKRAM CHAUDHART											12.	Mr. Mazhar Ali Khan	IND	590
												13.	Mian Muhammad Munir	IND	159
		Valid	47,624				57,468			14	.59,016		× ×		51,957
		Rejected	1,932				582				325				656
		Total	49,556				58,050				59,341				52,613
	Registered voters		1,17,810				1,16,455				1,14,769				1,14,725
	Percentage of votes polled to registered voters	9	(39,51%)				(49,85%)				(51.70%)			(	45.86%)

									TANK!	-			1988		
_	1997				1993				1990	lurae	Votes	SL	Names of contesting candidate	15	Votes
si.	Names of contesting candid	dates V	otes	SI.	Names of contesting candi with party affiliation	Fillian.	Votes polled	St.	Names of contesting candi with party affiliation	unics	polled	No.	with party affiliation		polled
100	with party affiliation PP 47 Faisalabad-V Rai Haq Nawaz Khan Rai Zabid Khan Mr. Ali Akbar Khan Baloch Mr. Mithammad lqbal	PPP(ZAB) PPP PTI MDM JML	646 6,008 1,789 331	1. 2. 3. 4.	PP 47 Faisalabad-V Peer Karim Ullah Shah Ch. Muhammad Azum Rai Rab Nawaz Khan Mr. Muhammad Abhas Bhutta Mirza Muhammad Ahmad	PIF IND PML(N IND	1,467 152 1) 18,518 306 682	1, 2, 3, 4,	PP 47 Faisalabad-V RAI RAB NAWAZ KHAN Malik Noor Muhammad Mr. Ghulam Mustafa Mirza Muhammad Ahmad Mr. Qaiser Nawaz Shah Khagha	III IND PDA IND	20,718 16,836 14,290 949	1. 2. 3. 4. 5.	PP 47 Faisalabad-V Raj Sakhawat Ali Raj Sohail Amir Raj Muhammad Hanil Raj Muhammad Nawaz Khan Mr. Riaz Ahmad Khan Sheikh Bakhtawar Ali	PPP IND IND IND PAI	6.991 1.901 7.686 5.104 2,253
	Mr. Muazam Jehanzeh	AQP PML(N) PPP(SB) PML(J)	168 21,228 380 18,236	6.	MIAN MANZOOR AHMED KHAN	PML(J	33,202					7. 8. 9	Mr. Muhammad Nawaz Wattoo Mirza Muhammad Ahmad MALIK NOOR MUHAMMA	IND	9.5 3.7
	Watto	Valid Rejected			1,		54,327 470 54,797	-			52,955 339 53,294				48.1
	Registered voters Percentage of votes polled to registered voters	Total	50,499 1,28,965 (39,15%)				1,27,90	1			1,22,85				(39.7

				1993				1990				1988		
St. Names of contesti o. with party at	ing candidates Miliation	Votes polled	SI. No.		ndidates on	Votes polled	S		ndidates on	Votes polled	Si	Names of contesting can	odidates	Vone
. PP 48 Faisalahad-V				PP 48 Faisulabad-VI				PP 48 Faisalabad-VI				PP 48 Faisalabad-VI	one	polle
Ch. Shahid Mehmood	- INVICE	313	, le	CH. SHAHID KHALIL NOOR	ppp	24,510	1.	CH. SAFDAR SHAKIR	IJ	23,090	L	Mr. Bashir Ahmad Khan	IND	205
CH. SAFDAR SHAK Rao Noor Ullah Khan Mr. Shahid Khalil No Mr. Muhammad Abdi Mushtaq Mchr Bashir Ahmad K	oor PPP lullah PML(	N) 29,351 742 18,266 Q) 243	3. 4.	Ch. Safdar Shakir Haji Muhammad Ashraf Mehr Bashir Ahmad Khan Mehr Maqbool Ahmed Fatiyana	PML(N PIF IND IND	2,182 2,182 254 12,683	2. 3. 4. 5.	Mr. Shahid Khalif Noor Mehr Maqbool Ahmad Mehr Muhammad Amin Syed Manzoor Hussain Sha	PDA IND IND th IND	14,907 14,038 1,538 1,334	2. 3. 4. 5.	Haji Bashir Ahmad Rana Muhammad Aslam Rao Muhammad Ashraf Mr. Riaz Ahmad Shah	IND IND IND IND	9,199 377 200
Mehr Maqbool Ahma Fatiana	ні PPP(Z	(AB) 1.316		1			6, 7.	Mr. Sujjad Ahmad Mr. Ali Sher	IND IND	830 688	7. 8. 9. 10.	Mr. Shahid Khalil Noor Mr. Abdur Rashid Mr. Liaqat Ali Dharma Mr. Muhammad Ashral Mr. Muhammad Anwar Mr. MUHAMMAD SAFDAR SHAKAR Mehr Maqbool Ahmed Fatian	IND IND PPP IND IND IJI	11.286 143 1.623 232 477 14.332
	Valid Rejecte	50,406 ed 1.528		11		56.281 474				-56,425 458				50.880 728
	Total	51.934				56,755				56,883				
Registered voters Percentage of votes po-	offed	1,38,045			1	.24.149				1.19,238	-		-	51,608
to registered voters		(37.62%)			(4	(5.72%)				(47.71%)				43.36%)
								1000				1988		
1997 Names of contestin		Votes	SI	1993 Names of contenting candi		rnes.	SI.	1990 Names of contesting candid		Wotes:	St.	1988 Names of contesting candida		Voice
Names of contesting with party affi	ng candidates filiation	Votes polled	No.	Names of contesting candi with party affiliation			No.	Names of contesting candid with party affiliation			No.	Names of connesting candida with party affiliation		Votes
Names of contestin with party affi	ng candidates Hilation	polled	No.	Numes of contesting candi with party atfiliation PP 49 Faisalahad-VII	po	olled	No.	Names of contesting candid with party affiliation PP 49 Faisalabad-VII			No.	Names of connecting candida with party affiliation P 49 Faisalabad-VII		
Names of contestin with party affi PP 49 Faisalabad-VII Chaudhry Ijaz Ahmad	ng candidates filiation	polled 7.31	No.	Names of contenting candi with party affiliation PP 49 Faisalabad-VII Mr. Tajanal Hussain Randhawa		olled	No.	Names of contesting candid with party affiliation PP 49 Faisalabad-VII CH. MAZHAR ALI GILL	4	olled	No. P	Names of contesting candida with party affiliation P 49 Faisalabad-VII tana Muhammad Farosq		policd
Names of contestin with party affi PP 49 Faisalabad-VII Chaudhry Ijaz Ahmad Doctor Sharjeel Hasha	ng candidates filiation  II I IND	731 4;659	No. 1	Numes of contenting candi with party affiliation PP 49 Faisalabad-VII Mr. Tajanal Hossain Randhawa Ch. Akbar Ali	IND IND	581 83	No.	Names of contesting candid with party affiliation PP 49 Faisalabad-VII CH. MAZHAR ALI GILL	iŭ I	27,688	No. P	Names of connesting candida with party affiliation  P 49 Faisalabad-VII tana Muhammad Farooq Rao Safdar Ali Khan	ррр	2.263
Names of contestin with party affi PP 49 Faisalabad-VII Chaudhry Ijaz Almad Doctor Sharjeel Hasha Rana Muhammad Raul Khan	ng candidates (diation)  II IND  III IND  III IND  III IND	731 4,659	No. 1	Names of contenting candi with party affiliation PP 49 Faisalabad-VII Mr. Tajanal Hussain Randhawa Ch. Akbar Ali	IND DANI	581 83 777	1. 2. 3.	Names of contesting candid with party affiliation PP 49 Faisalabad-VII CH, MAZHAR ALI GILL Rana Muhammad Faroot Saced Khan	IЛ PDA	27,688 17,560 5,055	No. P	Names of connesting candida with party affiliation  P 49 Faisalabad-VII tana Mahammad Farooq Rao Safdar Ali Khan	19PP 110:	2.263 7.309 328
Names of contestin with party affi PP 49 Faisalabad-VII Chaudhry Ijaz Alimad Doctor Sharjeel Hasha Rana Muhammad Raut Khan Rana Muhammad Usm Saced Khan	ng candidates riffation  II I IND IMP IND If HPG man IND	731 4,659 116 1,426	No.  1. No. 2. C. 3. C. 4. F.	Numes of contesting candi with party affiliation  PP 49 Faisatabad-VII  Mr. Tajamal Hussain Randlinwa Ch. Akbar Ali  Ch. Abdul Ghani RANA MUHAMMAD PAROOQ SAEED KHAN	IND IND IND PPP	581 83 777 31,162	1. 2. 3. 4.	Names of contesting candid with party affiliation  PP 49 Faisalabad-VII  CH. MAZHAR ALI  GILL  Rana Muhammad Farooq  Saced Khan  Mr. Munawar Hussain	IJI PDA JUP (Nooran	27,688 17,560 5,055	No.  P 1- R 2- B 3- M 4- 1	Names of connesting candida with party affiliation P 49 Faisalabad-VII tana Muhammad Farooq Ruo Safdar Ali Khan Mr. Muhammad Ayub	PPP III: IND	2.263 7.309 328
Names of contestin with party afri PP 49 Faisalabad-VII Chaudhry Ijaz Ahmad Doctor Sharjeel Hasha Rana Muhammad Ratii Khan Rana Muhammad Usm Saced Khan Rana Muhammad Faro Saced Khan	ing candidates: (iffation)  II  I IND  III  IND  III  IPG  man IND  OOOQ PPP	731 4,659 116 1,426 16,079	No.  1. M. 2. C. 3. C. 4. F. 5. M.	Numes of contesting candi with party affiliation  PP 49 Faisalabad-VII  Mr. Tajamal Hossain Randlawa Ch. Akbar Ali  Ch. Abdul Ghani  RANA MUHAMMAD  RANA MUHAMMAD  FAROOQ SAEED KHAN  Mr. Ghazanfar Ali  Warriach	IND IND IND PPP PIF	581 83 777 31,162 567	1. 2. 3. 4. 5.	Names of contesting candid with party affiliation  PP 49 Faisalabad-VII  CH. MAZHAR ALI  GILL.  Rann Muhammad Farooq Sacod Khan  Mr. Munawar Hussain  Ch. Niaz Ahmad Tung  Mr. Muhammad Amin  Shakir	III PDA JUP (Nooran	27,688 17,560 5,055 i) 4,240	No. P 1- R 2- B 3- M 4- C 5- C	Names of connesting candida with party affiliation  P 49 Faisalabad-VII  tana Muhammad Farooq  Rao Safdar Ali Khan  Mr. Muhammad Ayub  Mr. Muhammad Rauf  Khan	PPP III IND NPP(K)	2.263 7.309 328 1.662
PP 49 Faisalabad-VII Chaudhry Ijaz Ahmad Doctor Sharjeel Hasha Rana Muhammad Ratil Khan Rana Muhammad Usm Saced Khan Rana Muhammad Isara	og candidates- rifiation  II I IND III III III III III III III III III	7,31 4,659 116 1,426 16,079 508	No.  1. No. 2. C 3. C 4. F 5. No. 6. No.	Numes of contenting candi with party affiliation  PP 49 Faisalahad-VII  Mr. Tajanal Hussain Randhawa Ch. Akhar Ali  Ch. Abdul Ghani  RANA MUHAMMAD  FAROOQ SAEED KHAN  Mr. Ghazantar Ali	IND IND IND PPP	581 83 777 31.162 567 242	1. 2. 3. 4. 5. 6.	Names of contesting candid with party affiliation  PP 49 Faisalabad-VII  CH. MAZHAR ALI  GILL  Rana Muhammad Farooq Saced Khan  Mr. Munawar Hussain  Ch. Niaz Ahmad Tung  Mr. Muhammad Amin	IJI PDA JUP (Nooram IND	27,688 17,560 5,055 i) 4,240 ±32	No. P 1. R 2. B 3. N 4. I 5. C 6. I	Names of connesting candida with party affiliation  P 49 Faisalabad-VII  kana Muhammad Farooq  Rao Safdar Ali Khan  Mr. Muhammad Ayoh  Mr. Muhammad Rauf  Khan  Mr. Muhammad Salcem  Akhtar	PPP III. IND NPP(K) PAI	2:263 7:309 328 1:662 9:531
PP 49 Faisalabad-VII Chaudhry Ijaz Ahmad Doctor Sharjeel Hasha Rana Muhammad Ratil Khan Rana Muhammad Usm Saced Khan Rana Muhammad Faro Saced Khan Syed Sakhawat Ali Bul	ing candidates:  (iffation)  II  I IND  III  IND  III  IPG  IIII  IND  OOQ PPP  Ookhari PTI  GILL PML (N	7,31 4,659 116 1,426 16,079 508	No.  1. No. 2. C 3. C 4. F 5. No. 6. No.	Numes of contenting candi with party affiliation  PP 49 Faisatabad-VII  Mr. Tajamal Hussain Randthawa Ch. Akbar Ali  Ch. Abdul Ghani  RANA MUHAMMAD FAROOQ SAEED KHAN Mr. Ghazaufar Ali Warriach Mr. Muhammad Abdullah Ghazi	IND IND IND PPP PIF PML (F)	581 83 777 31.162 567 242	1. 2. 3. 4. 5. 6.	Names of contesting candid with party affiliation PP 49 Faisalabad-VII CH. MAZHAR ALI GILL Rana Muhammad Farooq Saced Khan Mr. Munawar Hussain Ch. Niaz Ahmad Tung Mr. Muhammad Amin Shakir Mr. Akhtar Hussain (Retired) Mr. Muhammad Rauf	III PDA JUP (Nooran IND IND	27,688 17,560 5,055 i) 4,240 532	No. P 1. R 2. B 3. N 4. I 5. C 6. I	Names of connesting candidation  P 49 Faisalabad-VII  Rana Muhammad Farooq  Ran Safdar Ali Khan  Mr. Muhammad Ayuh  Mr. Muhammad Rauf  Khan  Mr. Muhammad Salcem  Akhtar  Mr. Muhammad Sharii  Chaudhary  Mr. Muhammad Sharii  Chaudhary  Mr. Muhammad Sharii  Chaudhary  Mr. Muhammad Sharii  Chaudhary	PPP III IND NPP(K) PAI IND	2:263 7:309 328 1:662 9:531

56.181

1.13.752

(49,39%)

1993

1997

Total

Registered voters Percentage of votes polled to registered voters 50.674

1.20.454

(42,069)

51.853

1.09,716

(47.26%)

55.801

1,09,790

(50.83%)

1996	1997	W.	537	-	1993		_	1990				1988		
SI.	Names of comesting ca with party affiliati		Vates policd	No.				St. Names of contesting No. with party affil		s Votes polled		SI. Names of contesting ca No. with party affiliati		Vi
1	PP-50 Faisalabad-VIII				PP-50 Faisalabad-VIII			PP-50 Faisalabad-VII	I			PP-50 Faisalabad-VIII		
1 1	Haji Muhammad Yasin Mr. Zulfiqar Ali Chaudhry Rao Tahir Iqhal Khan Mr. Abdul Qayyum Mr. Abdul Malik MR. GHULAM RASUL Mian Khalid Habib Elahi Major Abdul Basit (Retd.)	PTI IND PPP	XB) 239 79 158 191 13;283 31,850 51 86	5,	Ch. Muhammad Aslam	IND 17,17 IND 54 PPP 11,56 IND 17 PML(N) 26,02 IND 29	8 2 3 9	MR. PERVEZ SULTAN     Ch. Muhammad Aslam     Mr. Muhammad Anwar     Mr. Muhammad Anwar     Mr. Mehdi Khan     Haji Muhammad Yasin	PD	A 16,65 5 38 5 14	57 189 17 9	Mr. Pervez Sultan     Chaudhary Sher Jang     Chaudhary Sher Jang     Chaudhry Nazir Ahmad Taf     Mr. Khalid Habib Elahi     Mr. Muhammad Arshad Khi     Mr. Muhammad Aslam     Mr. Muhammad Iqbal     Mr. Muhammad Rafique     Mr. Muhammad Shafique     Mr. Muhammad Shafique     Malik Nascein Alimad     MR. MEHDI KHAN	an IN	D 1.2 SP 2.4 D 2.4 D 7.7 P(K) 5
		Valid Rejected	45,937 901			55,71 59				58,64	5		.000	55,3
		Total	46.838			56,31	9			58,97				55.8
	Registered voters Percentage of votes pulled		1.27.371			1,23,85	5			1.18.08	4:			1.17,0
	n registered voters	(	36,77%)			(45.46%	)			(49.94%	)			(47,46
												1488		
	1997.				1993			1998			ei.	1988	a V	ides
	1997  Names of contesting cand with party affiliation		Intes	SL. No.	1993  Names of contesting candidate with party affiliation	tes Votes polici	SI, No.	Names of contesting cand with party affiliation		Votes	Sl. No.	Names of contesting candidate with party attiliation		rities
PP	Names of contesting cand			No.	Names of contesting candidate			Names of contesting cand with party affiliation PP-51 Faisalabad-IX	)	polled	No.	Names of contesting candidate with party affiliation PP-51 Faisalabad-1X	po	itled
ŀ	Names of contesting cand with party affiliation P-51 Faisalabad-IX 4. ZAHID MEHMOOD		illed -	No.	Names of contesting candidate with party affiliation  P-51 Faisalabatt-IX		No.	Names of contesting cand with party affiliation  PP-51 Faisalabad-1X  MIAN MUHAMMAD FAROOQ	IJI	39.851	No.	Names of contesting candidate with party attiliation  PP-S1 Faisalabad-1X  Ch. Zaka Ullah	IND	2,783
The	Names of contesting cand with party affiliation P-51 Faisalabad-IX 1. ZAHID MEHMOOD DRAYA Muhammad Ilyas	PML(N)	37.769 20.410	No. P	Names of contesting cardidate with party affiliation  P-51 Faisalabatt-1X  th. Khalid Pervez Gill  th. Zahid Mahmood Goraya III	polled ND 48	No.	Names of contesting cand with party affiliation PP-51 Faisalabad-1X MIAN MUHAMMAD FAROOQ Raja Khalid Usman Ch, Muhammad Siddique	)	polled	No. 1. 2.	Names of contesting candidate with party attiliation  PP-S1 Faisalabad-1X  Ch. Zaka Ullah	po	itled
The direction of the	Names of contesting cand with party offiliation P-51 Faisalabad-IX I. ZAHID MEHMOOD JRAYA	PML(N)	37.769 20.410 491 352	No. P	Names of contesting cardidate with party affiliation  P-51 Faisalabatt-IX  th. Khalid Pervez Gill  th. Zahid Mahmood Goraya  th. Nazir Ahmad Goraya  II	nolled  ND 48  ND 328  ND 103  ND 80	No.	Names of contesting cand with party affiliation  PP-51 Faisalabad-1X  MIAN MUHAMMAD FAROOQ  Raja Khalid Usman Ch, Muhammad Siddique Nascem  Mian Abdul Qayyum	UI. PDA	39,851 20,294	No. 1. 2.	Names of contesting candidate with pany attiliation  PP-51 Faisatabad-IX  Ch. Zaka Ullah  Sardar Dildar Ahmad Cheema  Mr. Sadiq Ali  Mr. Muhammad Alzal (Retired)  Mr. Muhammad Akram Cheema	IND IND IND IND IND NPP(K	2,783 54 587 387 744
Than do do do	Names of contesting cand with party affiliation P-51 Faisalabad-IX L ZAHID MEHMOOD DRAYA L Muhammad Hyas L Khan Muhammad Zal Khan L Muhammad Ashraf L Muhammad Saced htar	PML(N) 2 PPP 2 PTI	37.769 20.410 491 352 209	No.  P 1. C 2. C 3. M 4. M 5. M 7. M 8. N	Names of contesting candidate with party affiliation  PP-51 Faisalabatt-1X  The Khalid Pervez Gill  The Zahid Mahmood Goraya  The Nazir Ahmad Goraya  The Rashid Saajid Gill  The Muhammad Saced Akhar II  The Muhammad Monus  The	nolled  ND 48  ND 328  ND 103  ND 80	No. 1. 2. 3. 4.	Names of contesting cand with party affiliation  PP-51 Faisalabad-1X  MIAN MUHAMMAD FAROOQ  Raja Khalid Usman Ch, Muhammad Siddique Nassem  Mian Abdul Qayyum	IJI PDA IND	39,851 20,294 12,584	1. 2. 3.	Names of contesting candidate with party attiliation  PP-S1 Faisalabad-1X  Ch. Zaka Ullah  Sardar Dildar Ahmad Cheema  Mr. Sadiq Ali  Mr. Muhammad Alzal (Retined)	IND IND IND IND IND IND IND	2,783 54 587 387 744 197 25,010 39,704
Than do do do	Names of contesting cand with party affiliation P-51 Faisalabad-IX L ZAHID MEHMOOD DRAYA L Muhammad Hyas L Khan Muhammad zal Khan L Muhammad Ashraf L Muhammad Saced thar L Muhammad Nacem	PML(N) :	37.769 20,410 491 352 209 175	No.  P 1. C 2. C 3. M 4. M 5. M 7. M 8. N	Names of contesting candidate with party affiliation  PP-51 Faisalabatt-1X  The Khalid Pervez Gill  The Zahid Mahmood Goraya  The Nazir Ahmad Goraya  The Rashid Saajid Gill  The Muhammad Saced Akhar II  The Muhammad Monus  The	ND 48 ND 328 ND 103 ND 80 ND 450 PPP 32,728 PIF 5,879	No. 1. 2. 3. 4.	Names of contesting cand with party affiliation  PP-51 Faisalabad-1X  MIAN MUHAMMAD FAROOQ  Raja Khalid Usman Ch, Muhammad Siddique Nassem  Mian Abdul Qayyum	IJI PDA IND	39.851 20,294 12,584 160 88	1. 2. 3. 4. 5.	Names of contesting candidate with party attiliation  PP-51 Faisalabad-IX  Ch. Zaku Ullah  Sardar Dildar Ahmad Cheema Mr. Sadiq Ali  Mr. Muhammad Alzal (Retined) Mr. Muhammad Akram Cheema Mr. Muhammad Munir Ahmad	IND IND IND IND IND IND IND IND IND PPP	2,783 54 587 387 744 197 25,010 39,704
CE 3C Ch An	Names of contesting cand with party affiliation P-51 Faisalabad-IX L ZAHID MEHMOOD DRAYA L Muhammad Hyas L Khan Muhammad zal Khan L Muhammad Ashraf L Muhammad Saced thar L Muhammad Nacem	PML(N) 2 PPP 2 IND IND IND IND Rejected	352 209 175	No.  P 1. C 2. C 3. M 4. M 5. M 7. M 8. N	Names of contesting candidate with party affiliation  PP-51 Faisalabatt-1X  The Khalid Pervez Gill  The Zahid Mahmood Goraya  The Nazir Ahmad Goraya  The Rashid Saajid Gill  The Muhammad Saced Akhar II  The Muhammad Monus  The	nolled  ND 48  ND 328  ND 103  ND 80  ND 450  PPP 32,728  PML(N) 34,669  74,285	No. 1. 2. 3. 4.	Names of contesting cand with party affiliation  PP-51 Faisalabad-1X  MIAN MUHAMMAD FAROOQ  Raja Khalid Usman Ch, Muhammad Siddique Nassem  Mian Abdul Qayyum	IJI PDA IND	39.851 20.294 12.584 160 88	1. 2. 3. 4. 5.	Names of contesting candidate with party attiliation  PP-51 Faisalabad-IX  Ch. Zaku Ullah  Sardar Dildar Ahmad Cheema Mr. Sadiq Ali  Mr. Muhammad Alzal (Retined) Mr. Muhammad Akram Cheema Mr. Muhammad Munir Ahmad	IND	54 587 387 744 197 25,010 39,704 69,4664 70,111
CI- OC Christian African Afric	Names of contesting cand with party affiliation P-51 Faisalabad-IX L ZAHID MEHMOOD DRAYA L Muhammad Hyas L Khan Muhammad zal Khan L Muhammad Ashraf L Muhammad Saced thar L Muhammad Nacem	PML(N) 2 PPP 2 PTI IND IND IND Valid Rejected Total 6	37.769 20.410 491 352 209 175	No.  P 1. C 2. C 3. M 4. M 5. M 7. M 8. N	Names of contesting candidate with party affiliation  PP-51 Faisalabatt-1X  The Khalid Pervez Gill  The Zahid Mahmood Goraya  The Nazir Ahmad Goraya  The Rashid Saajid Gill  The Muhammad Saced Akhar II  The Muhammad Monus  The	nolled  ND 48  ND 328  ND 103  ND 80  ND 450  PPP 32.728  PPF 5.879  PML(N) 34.669  74.285  578	No. 1. 2. 3. 4.	Names of contesting cand with party affiliation  PP-51 Faisalabad-1X  MIAN MUHAMMAD FAROOQ  Raja Khalid Usman Ch, Muhammad Siddique Nassem  Mian Abdul Qayyum	IJI PDA IND	39.851 20.294 12.584 160 88	1. 2. 3. 4. 5.	Names of contesting candidate with party attiliation  PP-51 Faisalabad-IX  Ch. Zaku Ullah  Sardar Dildar Ahmad Cheema Mr. Sadiq Ali  Mr. Muhammad Alzal (Retined) Mr. Muhammad Akram Cheema Mr. Muhammad Munir Ahmad	IND	2,783 54 587 387

	1997	_			1993				1990				1988		
SI. Vo.	Names of contesting car with party affiliand		Votes polled	SI No		dates	Votes policed	St. No.			Votes polled	SI,		lates	Vote
	PP-52 Faisalabad-X				PP-52 Faisalabad-X				PP-52 Faisalabad-X				PP-52 Faisalabad-X		-
Ų.	Mr. Allab Ahmad Khan	ppp	18,450	Ĩ.	MR, AFTAB AHMED KHAN	PPP	36,268	1.	MR. TALIB HUSSAIN S/O SHAH MUHAMMAD	m	33,847	î,	MR. AFTAB AHMAD KHAN	ppp	34,35
į,	Ch. Muhammad Yasin	IND	3,710	2.	Mr. Bashir Muhammad Khan	PIF	446	2.	Mr. Aftab Ahmad Khan	PDA	24,334	2.	No. 1 and 1 Miles No.		a041
	MR. TALIB HUSSAIN		N) 36.957	3.	The state of the s	IND	378	3.	Mr. Muhammad Iqbal	IND	5,805	3.	Mr. Javaid Niaz Manj Mr. Muhammad Azhar Khan	IND	580
	Mr. Ahdul Razzay Khan	IND	237	4.	Mr. Muhammad Alzal Chaudhary	PML	(N) 34.038	4.	Mr. Bashir Muhammad Khan	IND	2.197	4.	Mr. Muhammad Afzal Lumberdar	IND	280
	Mujahid Captain Rana Rehmat Ali Khan	IND	382						Mr. Muhammad Bashir Awan	IND	963	5.	Mr. Muhammad Iqbal Ayubi	IND	30,282
									Mr. Muhammad Bashir Anjum	IND	313		er en		
								5	Mr. Muhammad Aslam Sajid	IND	230				
									Mr. Muhammad Younas	IND	1.10				
									Mr. Talib Hussain S/o Wali Muhammad	IND	99				
								(0,	Mr. Abdul Razzaque	IND	33				
		Valid	59,736				71,130				67,931			_	65,668
		Rejected	d 1,070				493				498				1,013
		Total	60.806				71,623				68,429				66,681
	Registered voters Percentage of votes polled		1.40520				1,37,563				1.31,543	T			1,31,355
	in registered voters		(43,27%)				(52.07%)				(52.02%)				50.76%)

-	1997				1993				1990				1988		
S			Votes policil	SI.			Votes polled	Sl. No.	Names of contesting cand with party affiliation		Voies polled	SL No.	Names of contesting candidate with party affiliation		Votes polled
-	PP 53 Faisalabad-XI				PP 53 Faisulabad-XI				PP 53 Faisalnhad-XI				PP 53 Faisalabad-X1		
ĩ	Mr. Aman Ullah Khan	ppp	2,722	î.	MR. AMAN ULLAH	ppp	27,081	Į,	CH, ABDUL MAJID	111	46,846	l:	MR. AMANULLAH KHAN	bbb	15.410
2.	CH. MUHAMMAD SIDDIOUE DHILLUN	(ZAB) PML (N)	35,715	2.	KHAN Chaudri Munawar Ahmad	IND	12,885	2,	Mr. Amanullah Khan	PDA	18,937	2.	Ch. Abdul Majeed	IND	14.135
3.	ADVOCTE Ch. Munawar Ahmad	ppp	13,256	3.	Mr. Tariq Mehmood Butt,	IND	421	3:	Mr. Muhammad Iqbal	IND	1,094	3.	Ch. Muhammad Saddique	JASE	
		0.00	253	4.	Advocate Mr. Muhammad Siddiq	PML(N	25,490	4.	Mr. Navced Ahmad Gill	PAT	462	4.	Ch. Munawar Ahmad	IND	947
4.	Haji Zulfiqar Ali Khan	IND PPP(SB)	143	5.	Malik Muhammad Yousal	IND	128	5.	Ch. Shahid Habib	JUP	124	5.		IND	
5.	There are transfer and the second sec	IND	46	-1.	Tetalia tetaliana					(Nooras	ni):	6,	Mr. Dilmir Ahmad Randhawa	IND	
6.	Syed Shafaat Hussain Jafri	PTI	583									7.	Rana Ghulam Sarwar Bahar	IND	639
7.	Mr. Shaukat Ali Sipra Mr. Muhammad Yousaf	IND	402											IND	8.97
8.	Mr. Munammad Tousai Malik	1131.7	1.400.00									8.	Rana Muhammad Sadiq	HND	5.930
9.	Mudassar Hussain	IND	119									9.	Mr. Riaz Ahmad Mr. Ghulam Abbas	IND	
0.	Munawar Hussain Ramay	IND	111									10.		PAL	
II.	Mian Muhammad Aslam	IND	30									12		IND	
12.	Mian Muhammad Ralique	IND	51									13	The second of th	INE	
1.69	Advocate											14		INI	
		Valid	53,481				66,005				67,463	1			65.18
		Rejected					507				345	() 			70
		Total	54,593				66,512				67,808	e e			65.88
	Registered voters		1.36.299				1,32,981				1,26,833				1,26,70
	Percentage of votes polled to registered voters		40.05%)				(50.02%)				(53.46%)	i .			(\$2,00%

	1997				1993				1990				1988		
SI. No.	Names of contesting can with party affiliatio		Votes polled	SI. No.			Votes polled	Si. No.			Votes polled	SI	Names of contesting candi	dates	Vote
	PP 54 Faisalabad-XII				PP 54 Faisalabad-XII				PP 54 Faisalabad-XH				PP 54 Faisalabad-XII		155000
Į.	Mr. Hameed Asghar	IND	11,527	Î.	Ch. Muhammad Salcem Baiwa	IND	46	L	MR. MUHAMMAD	m	30,175	ŧ	Ch. Muhammad Siddique	IND	8.51
	Mr. Sakeem Jahangir Chauha Mr. Sohail Iqbal Bajwa	PPP IND	9,280	2.	Mr. Tariq Mehmood Bajwa MR. MUHAMMAD AFZAL	PPP PMI (N	28,681	2.	AFZAL SAHI Mr. Muhammad Iqbal Bajwa	PDA	14.161		Son of Subey Khan Ch. Muhammad Saldar	IND	1,668
4.	Mr. Kashif Ziu Wahla	PTI	1,146	4.	SAHI Mr. Muhammad Iqbal Bajwa				Mr. Saleem Jahangir Chatta		12,161	3	Syed Muhammad Afzat Shah	IND	1.82
	MR. MUHAMMAD AFZAL SAHI	PML(N)			Mr. Muhammad Iqhal Darar	PIF	1.481		Mr. Ashiq Hussain Mr. Muhammad Saleem Bajwa	PAT IND	274 138	4. 5.	Mr. Ashiq Hussain Mr. Urfan Asad	IND IND	- 1,365 99
					Mr. Muhammad Pervaiz Mr. Muhammad Mukhtar	IND	198 66		Syed Ahmad Shah Saced	JUP(No	orani) 125 48	6. 7.	Mr. Umer Farooq MR. MUHAMMAD AFZAL SAHI	PPP	13,611 19,866
													Mr. Muhammad Hayat Mr. Muhammad Siddique Son of Muhammad Ramzan	IND PAI	1,193
													Malik Muhammad Pervaiz Mehr Munir Ali Haral	IND	688
		Valid Rejected	50,669 1,185		3		61,010 351				57,082 280				50,970
		Total	51,854				61,361				57,362				51,732
	Registered voters Percentage of votes pulled		1,3(1,099		£	1	.27,257				1.20,517				.20.512
	o registered voters	(	39.85%)			(4	8.22%)				(47.60%)				12,93%)

-	1997				1993				1990				1988		
S			Votes polled	SI			Votes polled	SI. No.	Names of contesting can with party affiliation		Votes polled	St. No.	Names of contesting candida with party affiliation		Votes polled
	PP 55 Faisalabad-XIII				PP 55 Faisalahad-XIII				PP 55 Faisalabad-XIII				PP 55 Faisalabad-X111		
1.	Mr. Allah Rakha Nadeem	IND	116	1.	Alhaj Khalid Mehmood	IND	399	1.	MR. QAMAR ZAMAN AWAN	DI	30,231	1,	Mr. Imam Din	IND	62
à	Mr. Amanuallh Khan	PPP(ZA	B) 437	2.	Mr. M. Liaquat Kamal	IND	217	2.	Mr. Sajjad Akbar	PDA	27.098	2.	Mr. Tajammal Iqbal (Retired)	ш	792
gr.	Mr. Jamal Abdul Naser Sando	PML(J)	100	3.	Mr. Bashir Ahmad Nabha	IND	62	3.	Mr. Shah Muhammad	PAT	287	3.	Mr. Javaid Iqbal	PAI	3.34
7	Ch. Khalid Anwaar Advocate		359	34.	Chaudhary Munawar Hussain	IND	136	4.	Mr. Liagat Ali Kamal	JUP(N	ioonmi) 165	4.		IND	10
4.	Chaudhary Muhammad	IND	20	5.	RAJA RIAZ AHMAD	PPP-	30,655	5.	Mr. Ghulam Farid	IND	146	50	MR. SAJJAD AKBAR	ppp	31.97
J.	Arshad	nab	2011	274											
(f.)	Raja Riaz Ahmad	PPP	18,950	6.	Mr. Qamar-ur-Zaman Awan	PML(N	) 29,706	6.	Mr. Jamal Abdul Nasir Sando	IND	89	6.	Mr. Liaqat Ali Kamal	IND	2
ν.	Mr. Saijad Akbar	IND	267	7	Mr. Muhammad Riaz Shahid	PIF	1,500					7.	Mr. Muhammad Ismail	IND	5
	MR. MUHAMMAD	PML(N)										8.	Mr. Muhammad Riaz Shahid	IND	20,34
9	AFZAL KHAN	4 (44)													
).	Muhammad Sagib Malik	IND	- 136									9,	Mr. Muhammad Tufail Khan (Retired)	TNE	j 7
0.	Mirza Muhammad Ashraf Mughal	IND	14												
		2002-0	50 (W)				62,675				58,016				56,76
		Valid	52,801				292				372				43
		Rejected	607				360000				2,0,5				-
		Total	53,408				62,967				58,388				57.2
	Registered voters		1,29,832				1,23,573				1,16,583				1.15.5
	Percentage of votes polled to registered voters		(41.13%)				(50.96%)				(50,08%)				(49.51)

	1997				1993				1990				1988		
SI. Vo.	Names of contesting can with party affiliation		Votes polled	SI. No.			Votes polled	St.	Names of contesting cand with party affiliation		Votes polied	SI.		ates	Votes
	PP 56 Faisalahad-XIV				PP 56 Faisalabad-XIV				PP 56 Faisalabad-XIV				PP 56 Faisalabad-XIV		
È	Ch. Bashir Ahmad Ansari	IND	820	j J.	Haji Noor Muhammad Ansari	PPP	20,329	$\mathbf{t}_{\mathrm{e}}$	MR, MUHAMMAD DIN	ΝĪ	29,205	$t_{\rm c}$	Mr. Bashir Ahmad Ansari (Refired)	IND	115
2.	Haji Malik Zulfiqar Ali	PPP(Z/	AB) 267	2.	SAHABZADA HAJI MUHAMMAD FAZAL KARIM	PML(N)	28,813	2.	Haji Noor Muhammad	PDA	19,652	2.	Haji Noor Muhammad	PPP	22,549
	SAHIBZADA HAJI MUHAMMAD FAZAL KARIM	PML(N	1) 28,402	3.		PIF	1,087	3.	Mr. Muhammad Siddique	IND	370	3.	Mr. Khizer Hayat (Retired)	JUI(D)	90
	Malik Muhammad Sharif Mahr Ali Muhammad	PPP	10,820 956		Mian Muhammad Iqbal	PML(F)	1.885	5, 6, 7, 8, 9, 10, 11,	Mr. Muhammad Iqhal Malik Raja Muhammad Yaqooh Khan Mr. Ghulam Rasool Mr. Muhammad Umer Mr. Bashir Ahmad Ansari Haji Hamid Ali Mughal	PAT JAS IND IND IND IND IND	07ani) 211 113 105 66 66 64 43 6	5. 6. 7. 8.	Mr. Zulfiqur Ali (Retired) Mr. Abdul Ghanni Mr. Muhammad Ashraf Sheikh Mr. Muhammad Jameel Ansari MR. MUHAMMAD DIN Mr. Muhammad Sharif	IND IND PAI NPP(K IJI JASP	68 47 1,692 3) 287 22,836 385
		Valid Rejecter	41,271 d 448				52.114 283				49,709 305				48,069 713
		Total	41.719	7			52,397				50.212	П			48,782
	Registered voters Percentage of votes polled		1.01.579				99,814				95.554			9	94,549
	to registered voters		(41.07%)			(5	52.49%)			(	52.55%)			(5	1.59%)

	1997				1993				1990				1988		
-	St. Numes of contenting car No. with party all illustic		Votes polled	SI. No.			Votes polled	SI. No.	Names of contesting cardi with party affiliation		Votes polled	St. No.	Names of comesting candidate with party affiliation		Votes polled
	PP 57 Faisntahad-XV				PP 57 Faisalabad-XV				PP 57 Faisalabad-XV				PP 57 Falsalabad-XV		
į	L. Ch. Muhammad Ashraf	IND	36	L.	Mr. Ijaz Ahmad B:ut	IND	81	i.	MR. TAHIR AHMAD SHAH	Ш	34,240	A,	Haji Muhammad Aslam	IND	7,193
700	Shad Haji Tufail Muhammad	PPP(ZAI	3) 244	2.	KHAWAJA MUHAMMAD ISLAM	PML(N	34.631	2.	Mr. Mehmood-ul-Hassan Dar	PDA	16,155	2.	Sh. Muhammad Hanif	JASP	59
7	Khawaia Ashig Mehmood	IND	.53	3	Dr. Muhammad Boota	IND	96	3:	Sh. Muhammad Ibrahim	IND	707	3.	Mr. Tahir Ahmad Shah	131	15,55
4	KHAWAJA MUHAMMAD ISLAM			4	Mr. Fazal Hussain Rahi	ppp	23,199	4.	Qari Muhammad Saced Chishti	JUP (Nooras		4.	Mr. Abdul Hamid	IND	66
5	Doctor Muhammad Boota	IND	.38	5.	Mr. Muhammad Ashraf Shad	IND	556	5.	Mr. Changaiz Ahmad Khan	PAT	124	5	Mr. Abdul Mustafa Muhammad Safdar Ali Qadri Rizvi	(K)	20
,	Mr. Tahir Ahmad Shah	ppp	10.540	6.	Mian Tufail Ahmad Zin	PIF	390	Ď.	Mr. Ahmad Raza Khan	IND	46	6.	Qari Muhammad Saeed Chishti	PAI	6,9
: S1	Mr. Abdur Rauf Khan	PTI	756	200				7.	Mr. Muhammad Ilyas Qama		39	7.	Mr. Muhammad Boota	IND	15
0	Mr. Muhammad Mushtau	IND	62					8.	Mr. Muhammad Zafar	IND	33	8.	Mr. Muhammad Obcid Ullah	IND	57
9	Mian Shaukat Hussain	IND	96									9.	MR, MEHMOOD-UL-HASSAI DAR		20,6
	Paganwala											10.	Mr. Nacem-ur-Rehman Khan	IND	
					*			_				11.	Mr, Yousaf Ali	JAHI	P 4
		Valid	46,618				58.953				51,907				53.0
		Rejected					212				294				4
		Total	47,057				59,165				52.201				53,4
	Registered voters		1,19,899				1,16,575				1,09,476				1,07,8
	Percentage of votes polled to registered voters	9	29,24%)				(50.75%)				(47,68%)				(49.57

	1997				1993				1990				1988		
SI. No.	Names of contesting cane with party affiliation		Votes polled	SI. No.			Votes polled	SI. No.			Votes polled	SI. No.		lates	Votes
	PP 58 Faisalabad-XVI				PP 58 Faisalabad-XVI				PP 58 Faisalabad-XVI				PP 58 Faisalabad-XVI		
L,	Haji Ehsan Elahi Kahloon	IND	47	ij.	Alhaj Mian Zulfiqar Ali Shuhid	IND	45	L	CH. MUHAMMAD NAZEER AHMAD	IJI	31,306	ĵ,	Mr. Ahmad Saeed Khan	IND	(72
2.	Haji Zulfiqar Ali Kamoka	IND	5,955	2.	MR. BADARUDDIN CHAUDHARY	PPP	36,424	2.	Mr. Bader-ud-Din Ch.	PDA	27,440	2.	Mr. Amanat Ali Malik	PAI	1,402
4.	Huji Ghulam Nabi SYED ZESHAN ELAHI SHAH	IND PML(N	476 34,509	3. 4.	Ch. Muhammad Nawaz Ch. Matloob Hussain Kamoka	IND	95 609	4.	Haji Zulfiqar Ali Mr. Muhammad Bakhsh	IND IND	4,296 742		Ch, Abdul Qadir Dogar Haji Zulfiqar Ali Kamoka	III IND	15,472 80
5.	Mr. Shoukat Ali Anaud Advocate	МЈАНР	219	5.	Syed Zeshan Elahi Shah	PML(N)	32,954	5.	Mr. Ghulam Nahi	IND	280	5.	(Retired) Haji Muhammad Gulzar	IND	215
	Mr. Abdul Hameed Chaudhary Mr. Muhammad Ifrikhar Ahmad Khan	PPP	723 15,614	6. 7.	Mr. Umar Draz Ahmed Azad Mr. Muhammad Irshad Akhtar	IND	96 110		Mr. Muhammad Azam Butt Mr. Muhammad Nacem	IND PAT	202 191		Syed Ishtiaq Ali Shah Mr. Shams-us-Zaman	IND	3,512 789
8.	Mr. Muhammad Bakhsh	NLP	ЯX	К.	Malik Muhammad Bakhsh Janjua	IND	236	8.	Mr. Muhammad Irshad Akhtar	JUP (Noorani	136	8.	MR. UMAR DRAZ KHAN	ppp	38,180
						Ģ		10, 11, 12,	Mr. Muhammad Sadiq Mr. Shahid Nazir Mst. Kauser Parveen Mr. Zulfiqar Ali Shahid Mr. Absan-ul-Haq	IND IND IND IND JUI(F)	41 26 24 20 19	9.	Mr. Muhammad Sarwar Jayaid	NPP	(K) 717
		Valid Rejected	57,631 916				70,569 348				64,723 445				60,539 594
		Total	58,547				70.917				65,128				61,133
	Registered voters Percentage of votes polled		1,48,575			ā	.41.443			- 1	,29,455	-			1.28,558
	to registered voters	= 3	(39.40%)			(5	60.14%)			C.	50.31%)			6	47.55%)

	1997				1993				1990				1290		
SL No.	Names of contesting ca with party affilian		Votas polled	SI. No			Votes polled	Sl. No.	Names of contesting cand with party affiliation		Votes polled	SL. No.	Names of contesting candidate with party affiliation		Votes polled
	PP-59 Faisalabad-XVII				PP-59 Faisalabad-XVII				PP-59 Faisalabad-XVII				PP-59 Faisalabad-XVII		
2. 0	Mr. Aughar Ali Quaiser Th. Fazal Hussain Ruhi Th. Muhammad Din Julfian Waley	IND IND PTI	50 4,587 683	2	Mr. Ahmed Saced Awan CH. SHER ALI Haji Akhar Ali	PPP PMI IND	27,141 (N) 29,190 185	1. 2. 3.	CH. SHER ALI Mr. Muhammad Ismail Mr. Shaukat Baig	PDA IND	28,305 25,520 284	1. 2. 3.	Ch. Ghutam Nahi Ch. Mohammad Din Haji Khalid Pervatz	NPP (K IND PAL	6,033 677
	aji Salamat Ali Ansari	IND	178		Mr. Muhammad Ramzan Safri	PIF	420	4.	Qari Muhammad Saced Chishti	JUP (Nooran		4.	Mr. Abdur Rashid (Retired)	IND	104
H	aji Muhammad Ismail	PPP	11.125		Mr. Muhammad Ghous Qadri	IJM	162	5.	Sheikh Muhammad Rashid	PAT	163	5.	Mr. Abdul Latif	JAHP	
	ANA SANA ULLAH HAN	PML (N	33,668					6,	Mr. Jan Muhammad Ansari	IND	56	6.	Mr. Abdul Qayyum Awan	ni	11,551
M	r. Muhammad Asif	IND	21					7.	Mr. Muhammad Ashraf	IND	41	7.	MR. FAZAL HUSSAIN RAHI	PPP	32,298
								8. 9.	Mian Muhammad Shafi Ch. Muhammad Iqbal Ansari	IND	36 29	8.	Mr. Mahmood Hussain	IND	89
								10.	Haji Muhammad Amin Bhatti	IND	7				
								II.	Al-Haj Mian Zulfiqar Ali Shahid	IND	.3.				
		Valid Rejected	50,312 592				57,098 265				54,694 284	/1			52,77. 75
		Total	50,904		_		57.363				54.978				53,53
	gistered voters		1,21,517				1.14,392				1,07,416				1,06,66
	reentage of votes polled registered voters	.(	(41.89%)				(50,15%)				(51.18%)				(50,197

40.7	٠,	
1		4

	1997				1993				1990				1988		
SI.	Names of contesting ea with party affiliati	ndidates on	Votes polled	SI No			Votes polled	SI, No.			Votes polled	SI	Names of contesting cand	lidates	Votes
	PP-60 Faisalahad-XVIII				PP-60 Faisalabad-XVIII				PP-60 Faisalahad-XVIII				PP-60 Faisalabad-XVIII		Promet
1.	Mr. Zulfiqar Ali Bhutto	IND	128	J.	Mr. Shaukat Ali Hussani	ppp	23,108	П,	MR. MUHAMMAD ANWAR ALI KHAN	IJI	24,224	J,	Haji Muhammad Saced	IND	56
2.	Ruja Safdar Hussam	PPP	5.292	2.	MR. MUHAMMAD ANWAR ALI KHAN BALOCH	PML	(N) 25,032	2.	BALOOCH Raja Safdar Hussain	PDA	19.435	2.	RAJA SAFDAR HUSSAIN	PPP	24.362
	Mr. Sajjad Haider Khan Mr. Abdur Ruzag	PTI	838	3,	Mr. Muhammad Hussain Abdullah	IND	175	3.	Mr. Muhammad Ashraf Sindhu	IND	419	3.	Mr. Zahid Famoq	PAI	417
5	MR. MULIAMMAD SADDIQUE SALLAR Mr. M. Hamayon Khan	MIP PML (N		4.	Mr. Muhammad Zubair Bun	MDM	2,307	4. 5.	Haji Ghulam Nahi Mr. Muhammad Nawaz Nasim Wahila	IND PAT	386 175	4. 5.	Mr. Shams-uz-Zaman Qari Abdul Qadir Hamid	IND	424 40
	Shaheed Mr. Mehmood Hussain	IND	103					6.	Prof. Zuffiqar Zafar	JAS	129	6.	Mr. Mohammad Siddiqu Salar	(E)	19.788
	Mr. Muntaz Ali Cheema	IND	7.417					8.	Ch. Muhammad Sadiq Al-Haj Mian Zulfigar Shahid	IND JUI (F)	19 12	7.	Mr. Mohammad Arif Mr. Noor Mohammad Khan	IND	148 146
		Valid Rejected	40,037 405				5(),712 29()				44,799 224				45,381 275
		Total	40.442				51,002				45.023				45,656
	Registered voters Percentage of votes polled		1,05,094				1,00,497				92,478				
	o registered voters		38,48%)				(50.75%)				(48.69%)			14	91.470

	1997				1993				1990				1988		
	St. Names of contesting en No. with party affiliat		Votes polled	S No			Votes police	SI. No:	Names of contesting canc with party affiliation		Votes policid	SL No.	Names of contesting candidate with party affiliation	8:	Votes polled
	PP-61 Jhang-I				PP-61 Jhang-I				PP-61 Jhang-1				PP-61 Jhang-1		
	I. Al-Haj Qazi Satdar Ali	PML (N	8,038	1.	Mr. Ahsan Raza	IND	264	I.	MR, ALI HASSAN RAZA QAZI	PDA	31,832	Ä,	Afhaji Qazi Saldar Ali	IND	13.407
-	. Haji Muhammad Nacem Fakhri	IND	190	2,	Mr. Ahmad alias Ahman	IND	127	2.	Maulana Manzoor Ahmed Chiniori	UT	27,674	2	Mr. Buklish Elahi	IND	854
3	Sardar Bilal Sacod Bakhshi	IND	119	37	Mr. Amir Hussain Syed	IND	125	3.	Haji Abdul Mateen Khan	IND	957	3.	Mr. Parvez Ahmed Kari	IND	48
H	Syed Ali Raza Zaidi	IND	2,297	4-	Mr. Aurung Zuih	GAP	128	4.	Mr. Muhammad Ramzan	IND	825	4-	Mr. Khurshid Aslam	IND	201
5		PPP (SB			Mr. Haider Abbas	IND	261	5.	Ch. Abdul Rehman Tariq	IND	216		Syed Iqhal Husain Shah	IND	
6,	Mr. Abdul Muced Khan	PTI	741	6.	Mr. Zahid Aslam	IND	204	6.	Mr. Abid Hussain Makhdoomzada Ansari	IND	141	6.	Syed Quisar Ali Ruza	IND	4.557
7.	Mr. Ali Hassan Raza Qazi	PPP	15,370	7,	Mr. Sultan Mehmood	PIF	3,169	7,	Mr. Monzzum Ashraf	PDP	82	7.	Mr. Abid Hussain Makhdoomzada	IND	1,100
8.	Malik Rab Nawaz Advocate	IND	514	8.	Mr. Abid Hussain Ansari	IND	264	8.	Mr. Muhammad Nacem Fakhri	IND	71	8.	Mr. Fazal Abbas	PAI	8,38
9,	MAULANA MANZOOR AHMAD CHINIOTI	IND	25,934	9,	MR. ALI HASSAN RAZA	PPP	33,076	9.	Syed Ahsan Raza	IND	32	9.	Qari Muhammad Yamin Gohar	IND	618
				10:	Mr. Muhammad Ali Asif	IND	266					10.	Mr. Muhammad Yousaf Wohra	IND	385
				EE.	Mr. Muzammal Hussain	IND	76					11.	MAULANA MANZOOR AHMAD CHINIOTI	IJţ	16.078
				12.	Maulana Manzoor Ahmed Chinioti	IJМ	21.602					12.	Mian Ahmad Ali Nekokara	bbb	10,798
												13,	Mian Mumtaz Ali	IND	1.03
		Valid	55,915				59,562				61,830				58,040
		Rejected	1,800				459				464				60
i		Total	57.715				60,021				62,294				58,650
	Registered voters Percentage of votes polled	1	.42.901				1,37,251				1,30,949				1,30,68
	to registered voters		40.38%)				(43.73%)				(47,57%)				(44.88%

12	F 164				1993				199	Ch.						
No.		g candidat iliation	es Vote polle		St. Names of contesting ca No. with party affiliat	andidates	Votes		St. Names of contest	ting candid	-1000 AZ	-10		988		
	PP-62 Jhang-II				PP-62 Jhang-II	ion	polled	N	with party a	Miliation	pol.	tes led	SI. Names of cont No. with part	esting candi y affiliation	dates	
E	MR. IMTTAZ AHMAE LALI	D INI	25.0	617	I. Mr. Ismail	TMD	18.0		PP-62 Jhang-II				PP-62 Jhang-H		-	-
2.	Haji Mehr Amjid Ali La Syed Muhammad Sibta				2. Mr. Imtigz Ahmad Lati	IND	15		MR. DOST MUHA! LALI		1 21	.581	I. MR. DOST MUHA	MMAD	IND	
200	Shah	iin IND	2.0		<ol> <li>Mr. Dost Muhammud Lali</li> </ol>	IND	21,99		Malik Ghulam Abba Mehr Muhammad Sa	s Pi deem IN		.563 .578	2. Syed Mohammad S	iboula Char	IND	
					<ol> <li>Malik Zufar Abbas</li> <li>MALIK GHULAM ABBA</li> </ol>	IND S IND	63 26,366	7 4.	Mehr Sarfraz Lali			593	Mr. Mohammad Kh     Malik Ghulum Abh;	urshid	IND	
		Valie Reje		72			49,279	)					4. With Chulam Abh;	ıs	PPP	
		Total	46,21	19			467				47.	315 378	0			
- 1	Registered voters Percentage of votes polle	ad .	1.07.38	(9)			49,746				47.6	593				14
(	to registered voters		(40.03%	3			47.21%)				1.03.4	70			7	1,0
						,	17.4176)				(46,09	%)			(4	
																Ť
													A			
				5100												
	1997				1993				1000							
	Names of contesting ca	ndidates	Votes	St.	Names of contesting candida			St. 1	1990 Names of contesting can	ditines	Venice	er.	1988			
O.	Names of contesting ca with party affiliati	indidates	Votes polled	No.	Names of contesting candida with party affiliation	ntes Von		NO.	Names of contesting can with party affiliation		Votes polled	Si.	1988  Names of contesting car with party affiliat	ndidates	Voie	
	Names of contesting ca with party affiliati P-63 Jhnng-III	ioa	polled	No.	Names of contesting candida with party affiliation PP-63 Jhang-III	poli	ed	PP	Names of contesting can with party affiliation			No.	Names of contesting on	nstidates on		
PF Ch Am	Names of contesting on with party affiliati P-63 Jinng-III i. Muhammad ni-ud-Din Rajoka	PTI		No.	Names of contesting candida with party affiliation PP-63 Jhang-III Haji Muhammad Hayat P Jappa	poli ML(N) 27	ed	PP.  I. SA	vames of contesting can with party affiliation 63 Jhang-HI RDARZADA HAMMAD TAHIR			No.	Names of contesting on with party affilian	10(1)		cel
Ch. Am	Names of contesting ca with party affiliati P-63 Jinng-III i. Muhammad nin-ud-Din Rajoka . Muhammad Hanif ni Rajoka	PTI IND	polled	No.	Names of contesting candida with party attiliation  PP-63 Jhang-III  Haji Muhammad Hayat P Jappa  Sardarzada Zafar Abbas Syed II	poli ML(N) 27	7.058	PP. I. SA ML	vames of contesting can with party affiliation 63 Jhang-HI RDARZADA HAMMAD TAHIR	m	polled	No.	Names of contesting on with party affiliant PP-63 Jhang-III Haji Muhammad Hayat	IND	polle	17
Ch. Am	Names of contesting ca with party affiliati P-63 Jinng-III i. Muhammad nin-ud-Din Rajoka Muhammad Hanif ni Rajoka i Shams-ul-Haq	PTI IND	490 773 5,978	No. 1. 2. 3. 5	Names of contesting candida with party attiliation  PP-63 Jhang-III  Haji Muhammad Hayat P Jappa  Sardarzada Zafar Abbas Syed II	poli ML(N) 27	.270	PP- I. SA ML SH 2. Haj	Names of contesting can with party affiliation 63 Jhang-III RDARZADA HAMMAD TAHIR	IND	26.506	No.	Names of contesting can with party affilian PP-63 Jhang-H Haji Muhammad Hayat Mr. Khan Lal Khan	IND	polle 13.6	17
Ch. Am Ch. Irlan Haji	Names of contesting ca with party artiflati P-63 Jinng-III i. Muhammad nin-ud-Din Rajoka i. Muhammad Hanif nit Rajoka ii Shams-ul-Haq JI MUHAMMAD YAT	PTI IND IND PML(N)	490 773 5,978 26,367	No. 1. 2. 3. 5	Names of contesting candida with party attiliation  PP-63 Jhang-III  Haji Muhammad Hayat P Jappa  Sardarzada Zafar Abbas Syed II  SYED MUHAMMAD P	poli ML(N) 27 ND I	7.058 .270	PP-  I. SA ML SH 2. Haj  3. Mr.	Vames of contesting can with party affiliation 63 Jhang-III RDARZADA HAMMAD TAHIR AH i Muhammad Hayat	IND	26.506 25.156	No. 1. 2. 3.	Names of concesting can with party affiliant PP-63 Jhang-III Haji Muhammad Hayat Mr. Khan Lal Khan Mr. Khushal Ahmad Khan SARDARZADA ZAFAR	IND IND	polle	17
Ch. Am Ch. Irfan Haji	Names of contesting ca with party affiliati P-63 Jinng-III i. Muhammad nin-ud-Din Rajoka i. Muhammad Hanif mi Rajoka ii Shams-ul-Haq II MUHAMMAD	PTI IND IND PML(N)	490 773 5,978	No. 1. 2. 3. 5	Names of contesting candida with party attiliation  PP-63 Jhang-III  Haji Muhammad Hayat P Jappa  Sardarzada Zafar Abbas Syed II  SYED MUHAMMAD P IAHIR SHAH	poli ML(N) 27 ND I	7.058 .270	PP-  I. SA ML SH 2. Haj  3. Mr.	Names of contesting can with party affiliate 63 Jhang-III RDARZADA HAMMAD TAHIR AH i Muhammad Hayat Sarfraz Khan	IND IND IND	26.506 25.156 9.510	No. 1. 2. 3. 4. 5.	Names of contesting car with party affiliant PP-63 Jhang-III Haji Muhammad Hayat Mr. Khan Lal Khan Mr. Khushal Alimad Khan SARDARZADA ZAFAR ABBAS Syed Ahmad Ali Shali	IND IND	13.6	17
Ch. Am Ch. Irlan Haji HAJ	Names of contesting ca with party artiflati P-63 Jinng-III i. Muhammad nin-ud-Din Rajoka i. Muhammad Hanif nit Rajoka ii Shams-ul-Haq JI MUHAMMAD YAT	PTI IND IND PML(N)	490 773 5,978 26,367	No. 1. 2. 3. 5	Names of contesting candida with party attiliation  PP-63 Jhang-III  Haji Muhammad Hayat P Jappa  Sardarzada Zafar Abbas Syed II  SYED MUHAMMAD P	poli ML(N) 27 ND I	7.058 .270	PP-  I. SA ML SH 2. Haj  3. Mr.	Names of contesting can with party affiliate 63 Jhang-III RDARZADA HAMMAD TAHIR AH i Muhammad Hayat Sarfraz Khan	IND IND IND	26.506 25.156 9.510	No. 2: 3: 4: 5: 6:	Names of contesting can with party affilian PP-63 Jhang-III Haji Muhammad Hayat Mr. Khun Lal Khan Mr. Khushal Ahmad Khun SARDARZADA ZAFAR ABBAS Syed Ahmad Ali Shali Mr. Muhammad Afraf	IND IND IND IND IND IND	13.4 16. 2. 10.	17 84 2 .21 .84 .75
Ch. Am Ch. Irfan Haji	Names of contesting ca with party artiflati P-63 Jinng-III i. Muhammad nin-ud-Din Rajoka i. Muhammad Hanif nit Rajoka ii Shams-ul-Haq JI MUHAMMAD YAT	PTI IND IND PML(N)	490 773 5,978 26,367	No. 1. 2. 3. 5	Names of contesting candida with party attiliation  PP-63 Jhang-III  Haji Muhammad Hayat P Jappa  Sardarzada Zafar Abbas Syed II  SYED MUHAMMAD P IAHIR SHAH	poli ML(N) 27 ND I	7.058 .270	PP-  I. SA ML SH 2. Haj  3. Mr.	Names of contesting can with party affiliate 63 Jhang-III RDARZADA HAMMAD TAHIR AH i Muhammad Hayat Sarfraz Khan	IND IND IND	26.506 25.156 9.510	No. 1. 2. 3. 4. 5. 6. 7. 8.	Names of contesting on with party affiliant PP-63 Jhang-III Haji Muhammad Hayat Mr. Khan Lal Khan Mr. Khushal Alimad Khan SARDARZADA ZAFAR ABBAS Syed Ahmad Ali Shah Mr. Muhammad Atzal Mr. Muhammad Hanif Ur Mr. Muhammad Hanif Ur Mr. Muhammad Hanif Ur	IND	13.6 16. 2. 10.	17 84 2 2 .21 .8 .7 .9 .3
Ch. Am Ch. Irlan Haji HAJ	Names of contesting ca with party affiliati P-63 Jinng-III i. Muhammad nin-ud-Din Rajoka i. Muhammad Hunif ini Rajoka ii Shams-ut-Haq II MUHAMMAD YAT d Hassan Murtaza Shah	PTI IND IND PML(N) IND	990 773 5.978 26.367 19.697	No. 1. 2. 3. 5	Names of contesting candida with party attribution  PP-63 Jhang-III  Haji Muhammad Hayat P Jappa  Sardarzada Zafar Abbas Syed II  SYED MUHAMMAD P TAHIR SHAH	poli ML(N) 27 ND 1 ML(J) 30	.058 .270 .916	PP- 1. SA ML SH 2. Haj 3. Mr.	Names of contesting can with party affiliate 63 Jhang-III RDARZADA HAMMAD TAHIR AH i Muhammad Hayat Sarfraz Khan	IND IND IND	26.506 25.156 9.510 277	No. 1. 2. 3. 4. 5. 6. 7. 8.	Names of contesting can with party affiliant PP-63 Jhang-III Haji Muhammad Hayat Mr. Khan Lal Khan Mr. Khushal Ahmad Khan SARDARZADA ZAFAR ABBAS Syed Ahmad Ali Shah Mr. Muhammad Alzal Mr. Muhammad Hanii Ur.	IND	16.	17 8 2 .2: .8.79 .3: .2:
Ch. Am Ch. Irlan Haji	Names of contesting ca with party affiliati P-63 Jinng-III a. Muhammad nin-ud-Din Rajoka Muhammad Hanif mi Rajoka ii Shams-ud-Haq II MUHAMMAD YAT d Hassan Murtaza Shah	PTI IND IND PML(N) IND Valid Rejected	900 490 773 5.978 26.367 19.697 53.305 1.772	No. 1. 2. 3. 5	Names of contesting candida with party attribution  PP-63 Jhang-III  Haji Muhammad Hayat P Jappa  Sardarzada Zafar Abbas Syed II  SYED MUHAMMAD P TAHIR SHAH	poli ML(N) 27 ND I ML(J) 30	.270 .270 .216	PP- 1. SA ML SH 2. Haj 3. Mr.	Names of contesting can with party affiliate 63 Jhang-III RDARZADA HAMMAD TAHIR AH i Muhammad Hayat Sarfraz Khan	IND IND IND	26.506 25.156 9.510	No. 1. 2. 3. 4. 5. 6. 7. 8.	Names of contesting on with party affiliant PP-63 Jhang-III Haji Muhammad Hayat Mr. Khan Lal Khan Mr. Khushal Alimad Khan SARDARZADA ZAFAR ABBAS Syed Ahmad Ali Shah Mr. Muhammad Atzal Mr. Muhammad Hanif Ur Mr. Muhammad Hanif Ur Mr. Muhammad Hanif Ur	IND	13.4 16. 2. 10. 1. 1. 2. 48.	17 8 2 .2 .8 .7 .9 .3 .2 .6
Ch. Am Ch. Irfan Haji HAJSyed	Names of contesting ca with party affiliati P-63 Jinng-III a. Muhammad nin-ud-Din Rajoka Muhammad Hanif mi Rajoka ii Shams-ud-Haq II MUHAMMAD YAT d Hassan Murtaza Shah	PTI IND IND PML(N) IND Valid Rejected	990 490 773 5.978 26,367 19,697 53,305 1.772 55,077	No. 1. 2. 3. 5	Names of contesting candida with party attribution  PP-63 Jhang-III  Haji Muhammad Hayat P Jappa  Sardarzada Zafar Abbas Syed II  SYED MUHAMMAD P TAHIR SHAH	poli ML(N) 27 ND 1 ML(J) 30 59,	270 270 2916 244 652 896	PP- 1. SA ML SH 2. Haj 3. Mr.	Names of contesting can with party affiliate 63 Jhang-III RDARZADA HAMMAD TAHIR AH i Muhammad Hayat Sarfraz Khan	IND IND IND	26.506 25.156 9.510 277	No. 1. 2. 3. 4. 5. 6. 7. 8.	Names of contesting on with party affiliant PP-63 Jhang-III Haji Muhammad Hayat Mr. Khan Lal Khan Mr. Khushal Alimad Khan SARDARZADA ZAFAR ABBAS Syed Ahmad Ali Shah Mr. Muhammad Atzal Mr. Muhammad Hanif Ur Mr. Muhammad Hanif Ur Mr. Muhammad Hanif Ur	IND	13.4 16. 2. 10. 1. 1. 2. 48.	17 84 2 2 8,7 9 3,1 6,5
Ch. Am Ch. Irlan Haji HAJ Syed	Names of contesting ca with party affiliati P-63 Jhung-III b. Muhammad nin-ud-Din Rajoka Muhammad Hanif nii Rajoka ii Shams-ul-Haq II MUHAMMAD YAT d Hassan Murtaza Shah	PTI IND IND PML(N) IND Valid Rejected Total	900 490 773 5.978 26.367 19.697 53.305 1.772	No. 1. 2. 3. 5	Names of contesting candida with party attribution  PP-63 Jhang-III  Haji Muhammad Hayat P Jappa  Sardarzada Zafar Abbas Syed II  SYED MUHAMMAD P TAHIR SHAH	poli ML(N) 27 ND I ML(J) 30	270 270 2916 244 652 896	PP- 1. SA ML SH 2. Haj 3. Mr.	Names of contesting can with party affiliate 63 Jhang-III RDARZADA HAMMAD TAHIR AH i Muhammad Hayat Sarfraz Khan	IND III IND IND	26.506 25.156 9.510 277 61.449 609	No. 1. 2. 3. 4. 5. 6. 7. 8.	Names of contesting on with party affiliant PP-63 Jhang-III Haji Muhammad Hayat Mr. Khan Lal Khan Mr. Khushal Alimad Khan SARDARZADA ZAFAR ABBAS Syed Ahmad Ali Shah Mr. Muhammad Atzal Mr. Muhammad Hanif Ur Mr. Muhammad Hanif Ur Mr. Muhammad Hanif Ur	IND	13.1 16: 2. 10: 10: 1. 1. 1. 1. 1. 1. 1. 1. 1. 1. 1. 1. 1.	17 8 2 .2 .8 .7 .9 .3 .6 .5 .5

	c.	•

	1997		1993					1990					1988				
SI. No.	Names of contesting canc with party affiliation		Votes polled	Si No	and the property of		Votes polled	SI No	the contracting cannot		Votes polled	SI	Names of contesting candi	dates	Votes		
	PP-64 Jhang-IV				PP-64 Jhang-IV				PP-64 Jhang-IV						Transas		
	Mr. Iqbal Muzaffar alias Bashir	IND	529	Ü	Mr. Shaukat Ali	IND	10,681	11.	MEHR MUHAMMAD	Ш	18,903	1.	PP-64 Jhang-IV Syed Zafar Abbas Shah	IND	4,617		
3.	Mr. Sarfraz Khan Khanuana Syed Sadaqat-ul-Hussnain Bokhari	IND	6.377 3,403	2. 3.	Mr. Machia Khan MR. MUHAMMAD NAV	IND /AZPML(J	1,667	2.		IND IND	13,256	2.	Mr. Skaukat Ali	IND	4,570		
4.	Mr. Liagat Ali Sipra	IND PPP	12,336	4,	Mr. Muhammad Waryam	IND	325	4,	Ullah (Bharwana) Mr. Aftab Ahmad	IND	5,364	4.	Shehzada Hamayun Khan * Mr. Liaqat Ali	IND	3.012		
6.	Hayat Shah Mehr Khawar Abbas Sipra	IND	3.271	1,7,0	Mehr Liaqui Ali Sipra	PML(N	19,090	5.	Mr. Muhammad Jamal Klian		3,618	5.	Mr. Muhammad Jamal Khan	IND	3,188		
7,	Mehr Muhammad Zafarullah	IND	8.869						INTERNATION CONTRACTOR	IND	3,388	6,	Mr. Muhammad Zafarollah	m	9,210		
	MEHR MUHAMMAD NAWAZ KHAN	IND	14,916				9	7.0	Mehr Hamayun Khan	IND	2,139	7. X.	MR. MUHAMMAD NAWAZ Malik Wali Muhammad	IND PPP	11,979 865		
		Valid Rejected	52.78() 2.74()				55.953 614				58,562 556				49,221		
		Total	55,520				56,567				59.118				602		
	Registered voters Percentage of votes polled		1,34,652				1,33,164				1.26,642				49,823		
	registered voters	(	41,23%)			(	42.48%)				(46,68%)				0.35% )		

St.	Names of contesting can with party affiliation	fidutes	Votes polled	SI No.		dates	Votes polled	SL No.	Names of contesting cand with party affiliation		Votes polled	St. No.	Names of contesting candidates with party affiliation		Antes offed
	PP-65 Jhang-V				PP-65 Jhang-V				PP-65 Jhang-V				PP-65 Jhang-V		
		CANTEN		-	Mr. M. S. Fakhari	IND	651	1.	OARI ESAR-UL-QASMI	IND	27,958	ï.	Haji Nabi Ahmad Khan (Retired)	IND	94
	Chaudhary Sultan Mehmood Mr. Hafeez-ud-Din Gadhi	IND	137	2.	Haji Dildar Ali	IND	62	2.	Sh, Muhammad Iqbal	IJi	18.585	2.		IND	109
	Dr. Abol Hassan	PML(N)	25.494	3.	Haji Latif Ahmed	IND	356	3.	Haji Muhammad Jamil	PDA	10,281	3.	Mr. Siraj Din	IND	528
	Ansari	AOP	171	4.	Haii Muhammad Yousuf	IND	50	4.	Dr. Abul Hassan	IND	1.436	4.	Syed Sardar Ahmad Shah	PAI	9.125
	Ar. Shaukat Ali Imrani Sheikh Hakam Ali	IND	256	5.	HAFIZ MUHAMMAD AZAM	MDM	31,990	5.	Mr. Muhammad Ances Ansari	IND	599	5.	Syed Muhammad Ghaus Shah	IND	97
		IND	41	6.	Hafizuddin Gadhi	IND	24	6.	Haji Mehmood Ahmad	IND	397	6.	Sheikh Muhammad Aslam	IND	125
	Advocate Ar. Muhammad Iftekhar	IND	59	7.	Rana Muhammad Mustafa	IND	6	7.	Mr. Riaz Majeed	PAT	220	7.	SHEIKH MUHAMMAD IQBAL	m	24,678
	The street street street street street	IND	45	8,	Mr. Sultan Mehmood	IND	29	8,	Sh, Muhammad Akram	IND	75	8.	Sheikh Muhammad Ikram	IND	182
ì	Chlwan Ar, Muhammad Yousaf	JUI(F)	154	9.	Sheikh Hakim Ali	IND	44	9.	Sh. Muhammad Aslam	IND	71	9,	Sheikh Muhammad Nafees-ud- Din Faroogi	ppp	7,13
	Aujahid	IND	3,058	10.	Sheikh Muhammad Igbal	IND	18,370	10.	Mr.Siraj Din	IND	62	10.	Mr. Abdul Alcem Yazdani	JAHP	
	Aalik Zafar Abbas	IND	84	III.	Sheikh Muhammad Akram	IND	129	11.	Haji Ahid Hussain	IND	46	11.	Mr. Muhammad Aqeel Zia	JUKF	
	dr. Munir Ahmad Shabid		25.501	12	Sheikh Muhammad Faroog	IND	39	12.	Mr. Hakim Ali	IND	32	12.		IND	9.56
	MAULANA MUHAMMAD	Mile	20.00	13.	Sheikh Muhammad Yaqooh	IND	403	13.	Mr. Hafiz-ud-Din Gadhi	IND	15	13.	Mr. Mehmood Ahmad	IND	70
- 1	AZAM TARIQ			14.	Mr. Abdel Aleem Yazdani	IND	81	14.	Mr. Dildar Ali	IND	13	14.	Malik Muhammad Sharif	IND	11
				15.	Mr. Muhammad Akhtar Asim		103	15.	Sh. Muhammad Farooq Advocate	IND	13				
				16.	Mr. Muhammad Ashfaque	IND	27.3	16.	Syed Sadiq Hussain Shah	JUI(F)	12				
				17.	Mr. Muhammad Yousuf Muhajid	IND	273	17,	Mr. Munir Ahmad Shahid	IND	5				
				18.	Mr. Muhammad Younis	IND	4,517								
				19.	Malik Abid Hussain	IND	41								
				20	Malik Muhammad Rafique	IND	29								
				21.	Mr. Munir Ahmad Shahid	IND	19								
				22.	Mehr Shoaih Qaiser	IND	91								
				23.	Mr. Noor Muhammad	IND	32								
		Valid	55,081				57,356 807				59,820 490				58,00
		Rejected	969								1200	_			58,6
		Total	56.050				58,163				60,310				38,0
	Registered voters		1,41,419				1,34,533								(47.1
	Percentage of votes polled to registered voters		(39,63%)				(43.23%)				(48.34%	().			

	1997				1993				1990				1988		
SI. No.	Names of contesting cand with party affiliation		Votes polled	SL No.	Names of contesting cano with party affiliation		Votes polled	SI. No.	Names of contesting cand with party affiliation		Votes polled	SI.	Names of contesting candid with party affiliation	lates	Votes
	PP-66 Jhang-VI				PP-66 Jhang-VI				PP-66 Jhang-VI				PP-66 Jhang-VI		
Ç	Mr. Riaz Hashmat Janjua	IND	17.028	1.	MR. RIAZ HASHMAT JANJUAH	MDM	24.155	Ĺ	MEHR MUHAMMAD ASLAM KHAN	nı	23,193	1	Haji Haq Nawaz	DI	9,359
2	Mr. Zahoor Sajid	IND	526	2.	Mr. Muhammad Sharif	IND	369	2.	Mian Riaz Hashmat Janjuah	IND	18,725	2	Mr. Muhammad Nawaz Niaz	IND	289
	Mr. Muhammad Ajmal Nawaz Naul	IND	320	3.	Mehr Muhammad Aslam Khan Bharwana	PML(N	24.151	3.	Sahihzada Syed Hahib Sultan	PDA	8.257	3.	Mehr Shahadat Khan	IND	830
	Mr. Muhammad Ramzan Bhatti	IND	[76]	4.	Mian Zahoor Sajid	IND	301	4.	Mr. Hay Nawaz	IND	2.307	4.	MEHR MUHAMMAD ASLAM KHAN	IND	16,743
	Mr. Muhammad Sharif S/o Khan	IND	222	5.	Mian Muhammad Iqhal Mohal	PPP	11.939	5,	Mehr Mazhar Abbas	IND	820	5.	Mian Zahoor Sajid	IND	165
	Makhdum Syed Faisal Saleh Hayat	ppp	10,740					6.	Mehr Shahadat Khan	IND	448	6.	Mian Muhammad Iqbal	IND	12,897
7.	Mehr Talih Hussain Bharwana Advocate	IND	304					7,	Mr. Muhammad Aslam Pervez	IND	247	7.	Nawah Zafar Ullah Khan	PPP	8,030
	MEHR MUHAMMAD ASLAM KHAN BHARWANA SIAL	PML(N)	26,978					8.	Mr. Muhammad Shafi Ijaz	JUI(F)	142				
		Valid Rejected	56,294 2,075				60,915 584				54,139 568				48,313
		Total	58,369				61,499				54,707				48,845
	Registered voters Percentage of votes polled		1,35,060				1,31,846				1,20,229	Т			1.20,184
	to registered voters	(	(43,21%)			(	46,64%)				(45.50%)			(8	40,64%)

	1997		-		1993				1990				1988		
SI.	Names of contesting can with party affiliation		Votes polled	SI. No.	Names of contesting can with party affiliation		Votes polled	SI. No.	Names of contesting candi with party affiliation	danes	Votes polled	St. No.	Names of contesting candidates with party affiliation		Votes cated
	PP-67 Jhang-VII				PP-67 Jhang-VII				PP-67 Jhang-VII				PP-67 Jhang-VII		
1. (	Ch. Muhammad Shafi	IND	1.817	Į,	Mr. Iftikhar Ahmad Khan	IND	564	i.	SYED CHIRAGH AKBAR SHAH	PDA	26,803	1,,	Mst. Irshad Fatima alias Irshad Bibi	IND	4,401
	ARDAR GHULAM	IND	36,266	2.	Syed Zafar Abbas Shah	PPP	29,249	2.	Mr. Ghulam Ahmad Gadi	Ш	21,117	2.	Dr. Muhammad Aslam	IND	688
	HMAD KHAN GADI yed Muhammad Taqi Shah	IND	22,908	4.4	MR. GHULAM AHMAD KHAN	PML(N	30,739	3.	Syed Muhammad Shabbar Raza	IND	8,802	3.	Rai Amir Abdullah Khan (Retired)	IND	27/
					Mehr Iftekhar Ahmad	IND	474	4.	Mst. Irshad Bibi	IND	2,839	4.	Syed Chairagh Akbar Shah	UI	22,20
								5.	Syed Asad Hayat Shah	IND	474	5,	SYED GHAZANFAR ABBAS SHAH	PPP	25.51
								6.	Mr. Ghulam Akhar	IND	239	6. 7.	Syed Mukhtar Ali Bukhari Mr. Farzand Ali Shah	IND	5
		Valid Rejected	60,991 1,709				61,026 575				60,274 497	×			53.16 52
		Total	62,700				61,601				60,771				53.6
. R	egistered voters	P.	1,45,127	ie:			1,42,056				1,33,570				1,33,4
P	ercentage of votes polled registered voters		(43.20%)				(43,36%)				(45.50%)				(40),24

	1997				1993				1990				1988		
SI. No.	Names of contesting cand with party affiliation		Votes polled	SI. No.	Names of contesting cand with party affiliation		Votes polled	SI. No.	Numes of contesting cand with party affiliation		Votes polled	SI. No.		ntes	Votes polled
	PP-68 Jhang-VIII				PP-68 Jhang-VIII				PPu68 Jhang-VIII				PP-68 Jhang-VIII		
1.	Haji Mian Muhammad Azan	n IND	631	1.,	Mr. Azadar Hussain Khan	IND	2,163	1.	MR. GHAZANFAR ALI KHAN	ΠI	22,398	$\widehat{\mathbf{I}}_{-}$	Haji Mian Muhammad Aslam	IND	1,453
2.	Haji Mian Muhammad Akram	IND	24,605	2.,	Mr. Ghazanfar Ali Khan	PML(N)	15,519	2.	Haji Mian Muhammad Azan	PDA	20,522	2_	MR, SAJJAD AHMAD alias MIAN MEHDI HAYAT	IND	27,263
3.	Rana Muhammad Iftikhar	IND	700	3.,	Mehr Muhammad Amir Kalyar	IND	1,581	3.,	Makhdoom Iftikhar Hussain Shah	IND	7,561	3,	Syed Sana-ul-Haq	TNFJ	1.258
4.	GHAZANFAR ALI KHAN JABBOWANA	IND	26,333	4.	MIAN MUHAMMAD AKRAM CHELA	IND	38,110	4.	Mian Zafar Ali	IND	7,223	4,	Syed Haji Muhammad Ilyas Shah	IND	203
5.	Mian Javed Yasin Chela	IND	5,054					5.	Haji Mian Muhammad Akram	IND:	336	5.	Mr. Ghazanfar Ali Khan	PNP	19,628
6.	Mian Mehdi Hayat Chela	IND	143					6.	Mr. Turiq Afzaul	IND	317	6.	Makhdoom Iftikhar Hussain Shah	IND	271
								7.	Haji Allah Dad Khan	IND	80	7. 8.	Mian Muhammad Azam Mian Muhammad Akram	PPP	102
		Valid Rejected	57,466 1 1,291				57,373 472				58,437 402				50,193 484
		Total	58,757				57,845				58,839				50.677
	Registered voters		1.27.862			i	1,24,946				1.14,975				1,14,966
	Percentage of votes polled to registered voters		(45,95%)			.0	46,30%)				(51.18%)			(	44.08%)

-	1997				1993				1990				1988		
SI No.	Names of contesting car		Votes policd	St. No.	Names of contesting candi with party affiliation	dates	Votes police	SL No.	Names of contesting candic with party affiliation	lutes	Votes polled	SI. No.	Names of contesting candidate with party affiliation		Votes polled
	PP-69 Jhang-IX				PP-69 Jhang-IX		P	P-69 J	hang-IX				PP-69 Jhang-IX		
	Sahibzada Sultan Abdul	IND	364	l.	Sahibzada Muhammad Tahir	ppp	25,110	Ļ	MR. MUZAFFAR ALI KHAN	ш	36,884	1.	Mr. Bashir Ahmad	JURT	2.776
5	Majeed Sahibzada Muhammad Nazeer Sultan	PPP	16,074	2.	Mr. Safdar Ali Khan	IND	4,514	2.		PDA	11.840	2.	Syed Kausar Ali Shah	TNET	102
	MR. M. MUZAFFAR ALI KHAN SIAL	PML(N)	36,614	100	MR. MUHAMMAD MUZAFAR ALI KHAN	PML()	N) 26,207	3.	Mr. Manzar Abbas Khun	IND	6,339	30	SAHIBZADA SULTAN KHIZAR HAYAT	PPP	27,808
					SIAL Mr. Muzafar Ali Khan	IND	147	4.	Rana Muhammad Mehmood Ali	IND	1,490	4.	Mr. Safdar Ali Khan	IND	26
								5	Rana Murad Ali Khan	IND	196	5.	Mr. Muzaffar Ali Khan	131	22.93
								6.	Mr. Muhammad Hassan	IND	117				
								7.	Jam Sikandar Hayat	IND	58				
								8.	Mr. Safdar Ali Khan	IND	52				
		Valid	53.052				55,978				56,976				53.81
		Rejected	1,091				631				419				43
		Total	54,143				56,609				57.395				54,31
Ų.	Registered voters		1.32,962				1,29,309				1.17.903				1,17,88
	Percentage of votes polled to registered voters	6	40.72%)				(43.78%)				(48,68%)				(46,083

	1997				1993				1990				1988		
SL. No.	Names of contesting can with party affiliation		Votes polled	SI. No.	Names of contesting candi with party affiliation		Votes polled	SI. No.	Names of contesting cand with party affiliation		Votes polled	St.		ates	Vote
P	PP-70 Jhang-X				PP-70 Jhang-X		P	P-70 J	Ihang-X				PP-70 Jhang-X		
	ending decision by the ahore High Court			8.	Mr. Akhtar Ahbas Bharwana	PML(N	25.623	1.	MR. AKHTAR ABBAS BHARWANA	Ш	33,314	Į.	Mr. Allah Bakhsh (Retired)	IND	. 4
					Mr. Muhammad Arshad Mond	IND	1.397	2.	Mr. Umar Ali	PDA	27,057	2.	Syed Shamsher Ali Shah	IND	52
					Mr. Sajjad Ahmad Shah Oureshi	MDM	3,557	3.	Mr. Khalid Ghani Chaudhry	PAT	1.281	3.	Mr. Talib Hussain	JUI(F)	1.25
				4.	Mr. Muhammad Aslam Khan	PIF	1,783		Mr. Muqaddar Javed	IND	135	4.	Mr. Faiz Muhammad	IND	44
					MIAN UMAR ALI	PPP	30,805	5.	Mr. Zubair Ahmed Bhatti	IND	112	5.	Mr. Muhammad Amin Mughal	PAI	98
					Major (Retd.) Habib Ullah Waraich	IND	90					6.	Mr. Muhammad Riaz	IND	8.5
					Wariich							7.	Malik Muhammad Zubair Zakhmi	IND	1.18
												8.	MEHR AKHTAR ABBAS BHARWANA	IJI	31.18
												9.	Mian Umar Ali	ppp	22.28
												10.	Mr. Niamat Ullah Hissari	NPP(K	
		Valid					63.255				61,899				58,829
		Rejected					574				472				684
		Total					63,829				62,371			0 :	59,513
D	egistered voters						1 20 202				3104 - 48404				
P	ercentage of votes polled		_				1,28,203				1.17.984			1.	18,75
to	registered voters		_			(	49.79%)				(52.86%)			(5	0.11%

	1997				1993				1990				1300		
SI No.			Votes palled	Si No			Votes olled	Sl. No.	Names of contesting candid with party affiliation	iates	Votes polled	SL No.	Names of concesting candidate with party affiliation		Votes polled
	PP-71 Toba Tek Singh-I				PP-71 Toba Tek Singh-I				PP-71 Toba Tek Singh-I				PP-71 Toba Tek Singh-1		
1.	Mr. Abuel Hassan	IND	278	E.	Ch, Zia-ud-Din	IND	77			IJ	35,250		Mr. Akhuar Ali Qadri	IND	333
	Pirzada Noor Zaman Shah Advocate	IND	86	2.	Haji Saced Ali Khan Kharl	IND	159	2.	Sardar Altaf Hussain	IND	29,286	2.	Mr. Amjad Yaqub	IND	372
	Ch. Zia-ud-Din	IND	922	3.	Khan Imdad Hussain Khan Kharl	IND	1,326	3.	Rai Imtiaz Ahmed Khan	PDA	428	3.	Haji Saced Ali Khan	IND	4.585
	Ch. Muhammad Zafar Advocate	IND	116	4.	Rai Ziaullah Khan	IND	78	4.	Mr. Tehmasip Saeed Khan	PAT	191	4.	Rai Zubair Ullah Khan	PML (Q)	996
1	Jaji Saced Ali Khan Charal	IND	171	5.	MR. RIAZ FATIANA	PML (J)	34,372	5.	Mr. Aftab Iqbal Khan	IND	142	5.	Rai Aziz Ullah Khan	PPP	15,37
F	Chan Imdad Hussan	IND	61	6.	Mr. Sakhawat Ali alias Dola	IND	46	6.	Sardar Saced Anwar	IND	113	6.	Rai Kaleem Ullah Khan	IND	7
	Khan Mr. Riaz Fatyana	IND	24,595	7	Sardar Khurshid Anwar	IND	63	7.	Mr. Muhammad Zakriya	IND	80	7.	Sardar Altuf Hussain	IJI	18.54
5	SARDAR SAEED	PML (N		8.	Sardar Sacod Anwar	PML(N)	33,326	8.	Mr. Muhammad Altal	IND	71	8.	Sardar Saeed Anwar	IND	1.3
5	Sardar Muhammad Siddique Akbar Khatana Advocate	IND	17	6).	Sardar Waheed Anwar	IND	74	9.	Mr. Muhammad Binyamin	IND	54	9.	Mr. Abdul Hakeem	JUI(F	F) 8
	Sandar Waheed Anwar	IND	48	10.	Syed Abulhasan Zaidi	IND	144	10.	Mr. Muhammad Shahzad	IND	42	10.	Mr. Muhammad Rashid Khan	IND	
	Mr. Azmat Ali Khetran	PNP	335	11.	Mr. Azmat Ali Khatran	IND	67	11.	Mr. Altaf Hussain	IND	41	II.	MR. MUHAMMAD RIAZ FATIANA	IND	19,7
N	Mr. Farhat Hussain Khan	PTI	481					12.	Mr. Amjad Ali Khan	IND	40				
		IND	92					13.	Mian Khizar Hayat Khan	IND	39				
		IND	13					14.	Mr. Amjad Yaqub	IND	34				
	Chnral							15.	Mr. Zahoor-ul-Haq	IND	26		*.		
N	Moulana Muhammad Ahmad adhianwi	IND	40					16.	Sardar Ghulam Abbas Khan Gadhi	IND	16				
N	Mian Khizer Hayat Kathia	IND	64					17.	Rana Abdul Majeed Khan	IND	15				
								18.	Mr, Asghar Ali Goga	IND	13				
								19.	Haji Zahoor Hussain	IND	11.				
		Valid	62,390				69,699				65,892				61.0
		Rejected	2,366				752				530				
		Total	64,756				70,451				66,422				61.9
	Registered voters		1,43,328			_	1,36,640				1,26,409				1,25,3
	Percentage of votes polled o registered voters		(45.18%)			(	51.56%)				(52.55%)				(49,38

2210	1997				1993				1990				1988		
No.		ididates on	Votes polled	No		didates on	Votes polled	S			Votes polled	S	. Names of contestine candi	dates	Vot
	PP-72 T.T. Singh-II				PP-72 T.T. Singh-II		-P	P-72	T.T. Singh-II						polic
12	Mr. Azhar Iqhal B.A.	IND	106	Ĩ.	Me John Alexandre	140474.00							PP-72 T.T. Singh-II		
	AND AND AND A			A.e.	Mr. Iqbal Ahmad Khan	IND	128	I.	MADHDOOM SYED ALI RAZA SHAH	III	41,085	L.	Mr. Iqbal Ahmad Khan	IND	13
-	MR. IQBAL AHMAD KHAN ADVOCATE	PML(N)	33.791	2.	Mr. Amjad Altaf Bukhari	PPP	1,480	2.		DDA	15000			863.99	100
3.	Mr. Amjad Altaf Bukhari	PTI	956		6 · · · · · ·			5270	Andre (recta) Attitud (rawaz	PER	15,968	2.	Mr. Basharat Ahmad	PAI	295
		\$13A.0	19:30	3,	Ch. Asad-ur-Rehman	PML(	8) 27.751	3.		PAT	3,630	3	Ch. Muhammad Aslam	IND	
4.	Dr. Khalid Mansoor	IND	250	4.	Sardar Ghulam Abbas Khan	IND	134	4	Muhammad Makhdoom Javed Hussain	1 kins				15.44.7	91
5.	Rana Muhammd Saced Iqba	a reces	100.0		Gadhi			- 23	Shah	IND	322	4.	Rana Muhammd Shafi	IND	150
		u iivi)	871	5.	Mr. Tariq Mahmood Farooq	PIF	666	5.	Ch. Liaqat Ali S/o	IND	110.	5.	Mr. Abdul Huffz	Oil	
6.	Syed Muhammad Javed	IND	39	6.	Mr. Muhammad Aslam Jora	IND	638	6.	Muhammad Shafi	and the				IND	239
	Hussain Mr. Shafqat Rana	IND	4.0	_		0.000	COLUMN TO A STATE OF THE STATE	-00	Syed Iftikhar Hussain Shah	IND	26	6.	Mr. Liaqat Ali	131	12,963
	onarque Nama	TIND	29	7.:	MAKHDOOM SYED ALI RAZA SHAH	IND	32,819					7.	Mr. Muhammad Ihsan Khan	IND	13/2
	Mr. Talib Hussain Jafri	IND	242	8.	Mehr Abdur Rehman Sargan	in IND	90					- 2			27
	Advocate Mr. Muhammad Akhtar Ali	Theres.	usara.		Accommodation and series	· ·	30					. 8.	Mr. Muhammad Khalid Hameec	IND	42
Ô.	Makhdoomzada Sved	IND	188 87									9	Saleemi		
	Hussain Raza Shah	315055	91									10.	Makhdoom Javid Hussain Shah	IND	45
I.	Makhdoom Syed Ali Raza	IND	18,853									139.	MAKHDOM ALI RAZA SHAF	1 PPP	29,965
	Shah											П.	Mehr Abdul Rehman	IND	629
	Major Ahmad Nawaz Mr. Nazir Ahmad	IND	207 546									12.	Mataryway van san		
	THE PRINCE	11810	240									6	Major (Reid.) Ahmad Nawaz	IND	16,540
		Valid	56,165				202.000								
		Rejected	1.294				63,706 519				61,141				61,132
		Total	57,459			-		-			334				528
		E COALLE	37,439				64,225				61,475				61,660
	Registered voters Percentage of votes polled	-1	,28,886				1,24,447			1.	18,120			-	
	to registered voters	14	4.58%)				FA CLOS			0.0	10,120			l	.17,812
						(	51.61%)			(52	.04%)			13	2.34%)

											_			-	-
	1997				1993				1990				1988		
SI No.			Votes polled	S No			Votes polled	SI. No.			Votes polied	St. No.	Names of contesting candidate with party affiliation		Votes polled
	PP-73 T.T. ,Singh-III				PP-73 T.T. Singh-III				PP-73 T.T. Singh-III				PP-73 T.T. Singh-III		
2.	Ch. Amjad Ali Javed Ch. Muhammad Saced Akhtar	IND PPP		2.	Pir Zada Mansoor Javaid Mr. Sanaullah	PML(F) IND	227 64	1.	MR, ABDUL SATTAR Mr, Muhammad Ashfuq	III PDA	31,518 18,104		Pirzada Mansoor Javaid Ch. Nasim Ahmad	IND	72 22,663
3. 4.	Ch. Masad Ahmad Kahlon DR. MUHAMMAD	IND PML(N)	32 24,613	3: 4,	Ch. Ijuz Ahmad Ch. Shabhir Ahmed	IND IND	4.931 44	3. 4.	Mr. Muhammad Latif Mian Muhammad Ashfaq	IND	12,437 257	3.	Ranu Mubarik Ali Mr. Shabhir Ahmad	ANP IND	163 5,063
5. 1	ANWAR-UL-HAQ Rana Khalid Mahmood Zarsar	IND	107	5.	Ch. Naseem Ahmed	IND	4]						Sahibzada Barqul Tauhidi	JAHI	
6.	Syed Muhammad Ayuh Shah	IND	35	6.	Haji Muhammad Junaid Anwar	PML(J)	62						Mr. Abdul Hayee Mr. AbdurRehman	PA1	3,291
	Quzi Ghias-ud-Din Janbuz Mr. Mehboob Ahmad	IND	20,792	7.	DR. MUHAMMAD ANWAR-UL-HAQ Rana Mubarik Ali Khan	ANP	29.240					8.		PPP	26,971
9, 1	Mr. Muhammad Aslam Retired)	IND	154	9.	Mr. Saced Jilani Tariq	IND	24					9.		IND.	213
	Mr. Mohammad Iqbal Khokhar	PTI	335	10.	Syed Muhammad Ayub Shah Onzi Ghias-ud-Din Janbaz	IND	25,361					- 10.	Mr. Muhammad Zulfiqar Ali	1817	38
2,	Mr. Mohammad Anwar Mian Muhammad Anwar Basat	IND PPP(SB)	342 107	11. 12.	Capt. Dr. Maghool Ahmed	PIF	964								
£. 9	Mian Muhammad Javed qbal	IND	37	13.	Mr. Muhammad Iqbal Khokhar	NPP	24								
	Mian Muhammail Zabid Sarfaraz	IND	211	14:	Mian Zamir Hussain	IND	214								
		Valid Rejected	52,668 1,831				61.332 494				62,316 322				59,472 488
		Total	54,499				61,826				62,638				59,960
	Registered voters Percentage of votes polled		1.21.295				1,15,903				1,10,217				1.07.547
	a registered voters	(	44,93%)			5	(53.34%)				(56,83%)				(55.75%)

	1997				1993				1990				1988		
SL No.	with party affiliation		Votes polled	SI No		idates	Votes polled	S			Votes polled	SI.	Names of contesting candid	lates	Vote
	PP-74 T.T. Singh-IV				PP-74 T.T. Singh-IV				PP-74 T.T. Singh-IV						polle
L	Mr, S,M. Sadiq	PPP(SB)	264	$\tilde{T}_{\widehat{\alpha}}$	Mr. Ahmad Sher Khan Gadhi	ppp	27,919	Ĭ.	SARDAR MUHAMMAD	m	20.220		PP-74 T.T. Singh-IV		
	Ch, Nazir Ahmed (Retired)	IND	-	2,	Mr. Asghar Sardar Chaudhry	IND	149	2.	MURAD KHAN		39,238		Mr. Asad Masood	IND	4.18
3.	Haji Noor Muhammad	PTI	1,620		Ch. Naseem Ahmad	IND	82	3.	Street Street Hilliam Other	PDA	12,098	2.	Haji Ahmad Sher Khan	ppp	23,22
4.	Shakeel alias Chatta SARDAR MOHAMMAD	PML(N)	35,520						Ch. Muhammad Akram	IND	9.748	3.	SARDAR MUHAMMAD MURAD KHAN	Ш	30,91
	MASOOD KHAN Mr. Zafar Iqbal	IND	677			IND	892		Mr. Muhammad Sharif Ajiz	JUP (Noorani)	388	4.	Mr. Muhammad Siddique Ejaz	IND	625
	Mr. Ghulam Sarwar Babar	IND			SARDAR MUHAMMAD MURAD KHAN		N) 28,881	5.	Ch. Muhammad Ashraf	IND	114	5.	Mr. Noor Ahmad Mahi	IND	6.5
	(Retired)	2017521	82		Mr. S.M. Sadiq	IND	434								
	Mr. Mohammad Rashid Khan Khatran	IND	1.892	7.	Mr. Abdul Rauf Khan	PIF	1.340								
	Malik Muhammad Akhter Nawaz Awan	IND	82	8.	Mr. Liaquat Ali Khan	IND	564								
),	Minn Asad Masood	PPP	11.504	9.		IND	60								
).	Mian Abdul Basat	IND	96	10,	Tariq Mian Iftikhar Hossain Naseem	IND	69								
			51,737				60,390				61,586	- 2			
	340	Rejected	866				691				353				59,016 489
		Total	52,603				61,081		r		61,939				59,505
	Registered voters Percentage of votes polled	Ţ	,19,078				1,15,089			I.	10,685			-	10,013
	to registered voters	(4	4,17%)				(53.07%)				5.96%)				4.09%)

ididates:			1993				1990						
di.	Votes	S	Cancella Court Court Court	dictates	Votes	-					1988		
***	polled	No	with party affiliation	n	polled	N		ndidates on	Votes polled	SI.	candi	dates	Voti
PPP IND IND PML(N) IND NPP	15,182 14,230 2,121 27,363 407 394	3. 4. 5.	MR. IHSAN-UL-HAQ CHAUDHRY Mr. Taufiq Ahmed Khan Sherwani Haji Ghulam Rabbani Khalifa Dilhar Hussain Mr. Abdul Sattar	IJM	26,550 394 ) 26,148 4,966 6,123 594	1. 2. 3. 4. 5. 6.		PDA  PAT IND IND PPI (MHK) IND	36,436 23,247 1,373 546 129 98 62	2. 3. 4. 5. 6.	PP-75 T.T. Singh-V Ch. Ehsan-ul-Haq Ch. Muhammad Aslam HAJI GHULAM RABBANI Dr. Sarshar Hassan (Retired) Mr. Rauf Akhtar Mr. Sajid-ur-Rehman	IJI IND PAI IND IND PPP	23,38 22 26,26 17 60 10,90
alid ejected	59,697 1,279									8.	Mr. Abdul Saltar Sabir		264 () 135
otal	60,976								61,891 306				61,957
1.2	23,486								62,197				62,572
(49	37%)			(55	5,60%)							1,	09,584
	IND PML(N) ND NPP allid ejected otal	IND 14,230 IND 2,121 PML(N) 27,363 ND 407 APP 394	IND 14,230 2. IND 2,121 3. PML(N) 27,363 4. ND 407 5. APP 394 6.  alid 59,697 1,279  1,23,486	No.   No.	PPP	PPP	PP-75 T.T. Singh-V	PP-75 T.T. Singh-Y	PP-75 T.T. Singh-y	PP-75 T.T. Singh-V	PP-75 T.T. Singh-y	PP-75 T.T. Singh-V	PP-75 T.T. Singh-V

					1993				1990				1988		
SI.	Names of contesting candida with party affiliation	4.000	Votes folled	SI.	Names of contesting candid with party affiliation	ates	Votes polled	SI. No.	Names of contesting cand with party affiliation		Votes polled	SI. No.	Names of contesting candida with party affiliation	tes	Votes polled
					PP-76 T.T. Singh-VI				PP-76 T.T. Singh-VI				PP-76 T.T. Singh-VI		
	PP-76 T.T. Singh-VI		21,602	10		PML(	N) 19.879	J.	MR. AMJAD ALI	111	35,215	I.	Mr. Akhtar Zaman	IND	58
	WARRIACH	ND		2.	Cit. Datas report	IND	76	2.	WARRIACH Mr. Muzaffar Ahmed	PDA	18,350	2,	Mr. Khalid Javid	IND	16,96
	Ch. Abdul Hameed Kahloon F (Retired)		349	3.	Advocate Ch. Muzaffar Ahmed Cheema	IND	98	3.	Cheema Mr. Muhammad Hussain	PAT	1,574	3. 4.	Rana Muhammad Akram Khan Mr. Sajjad A. Cheema	IND	10.78
3.	Mil. Sallad Gr. Circcini	ND PPP	8,005	4.	MR. KHALID JAVED WARRIACH	IND	23,266	4.	Mr. Mushtaq Ahmed Ishtiaq	IND	427	75.0	MR. MUHAMMAD KHALID	ppp	17,48
5.	Malik Mr. Muzaffar Ahmad	PML(N)	17,149	5.	Syed Ghias Mehmood Shah	IND	144		. *			6,	MALIK Major (Reid.) Mahmood Hussai	n DI	8,0
6.	Cheema Maj. (Retd.) Mehmood	IND	4,562	6.	Mr. Shoukat Mehmood	IND	128					0.	(videa (recita) rando		
	Hussain			7. 8,	Mr. Muhammad Khalid Malil Mr. Muhammad Sarwar Yaqoob	k PPP PIF	12.665 498								
		Valid	53,681 1 1,369		Lange		56,754 493		V		\$5,566 130				54,8
		Rejectes	55,050				57,247				55,696	-			55.2
		Total					1,11,571				1,08,033				1,07,8
	Registered voters Percentage of votes polled to registered voters		(47.70%)				(51.31%)				(51.55%)	)			(51.21

-	1997				1993				1990			-			V.
. 1	St. Names of contesting of lo. with party affilia	andidates tion	Votes polled	SI No			Votes polled	St		lidates	Votes polled	SI.	the second second second candid	ates	Vote
	PP-77 Gujranwala-1				PP-77 Gujranwala-I				PP-77 Gujranwala-I	-	Tionica	OLG.	with party affiliation		polle
1.	Mr. Irshad Ullah Warriach	IND	112	I.	CH. MUHAMMAD SHAH	PPP	22.252						PP-77 Gujranwala-I		
2	Ch. Ahmad Nawaz Cheem	a IND	254		NAWAZ CHEEMA		33,353	l.	RAJA KHALIQUE ULLAH KHAN	I IJI	33.218	Ŭ,	CH, MUHAMMAD SHAH	ppp	26,08
3.	Ch. Muhammad Shah Nawaz Cheema	PPP	17.722	3.	Raja Khalique Ullah Khan Mr. Gulzar Ahmed Sahi	PML(N IND	3,606	2.	Ch. Ijaz Ahmad Samma Ch. Mustansar Ali Gondal	PDA	22,096	2.	NAWAZ CHEEMA Ch. Mustansar Ali Gondal	IND	
4.	Raja Rauf Ullah Khan	IND	2,160	4.	Mian Salah-ud-Din Qaiser,	PIF				PAT	4,046	3.	Ch. Manzoor Hussain Cheema	IND	
5.	Mr. Sabir Ali Chaudhry	IND	98		Advocate	EIE	1,997	4,	Khawaja Omer Farooq	IND	2,953	4,	Raja Khalique Ullah Khan	m	23,89
6	Mr. Umar Sarfraz Cheema							5.	Malik Abdul Rehman	IND	741	5.	Mr. Muhammad Nacem-ur-	PDP	14.
7.	COL GHULAM SARWAR CHEEMA	PTI PML(N)	30,282					6.	Mr. Jamcel Asghar	IND	369	6.	Rehman Malik Abdur Rehman	IND	
8.	Mr. Muhammad Akram Jawindha	IND	268											IND	748
).	Mirza Taqi Ali	IND	872												
		Valid	53,053				2 k 1/11 3	_							
		Rejected	1,086				63,076 510				63,423 358				58,166
		Total	54,139				63,586					,, ,,			469
	Registered voters	i	.36,374					_			63.781				58,635
	Percentage of votes polled to registered voters	(1	9.69%)				30,465				1.16.245			1	.16,238
-	- CHARLES CONTACT (MATERIAL)	1,0	2.02%)	-		(48	3.74%)				(54.87%)				50,44%)


	1997				1993				1990				1988		
SI. No.	Names of contesting cand with party affiliation		Votes polled	SI. No.	Names of contesting cand with party affiliation		Votes polled	SI. No.	Names of contesting can with party affiliation		Votes polled	SI.		lates	Votes
	PP-78 Gujranwala-II				PP-78 Gujranwala-II				PP-78 Gujranwala-II	25			PP-78 Gujranwala-H		
Ĵ.	Ch. Hamid Nasir Chatha	PML(J)	19,526	Ťæ	Ch. Munir Ahmed Cheema	IND	61	ĩ.	CH. HAMID NASIR CHATHA	Ш	45,577	J.	Ch. Hamid Nasir Chatha	Ш	30,489
2	Ch. Saif Ali Chatha	IND	6.078	2.	Ch. Nawazish Ali Cheema	PML(N	25,951	2.	Mian Sajid Hussain Tarar	PDA	15,074	2.	MR, SAIF ALI	PPP	31,536
3.	CH. SHAUKAT HAYAT CHATHA	PML(N	28,058	3-	Haji Muhammad Iqbal Chatha	IND	475	3.	Haji Ijaz Ahmad	IND	474				
4.	Ch, Talib Hussain Chatha	IND	199	4,	MR. HAMID NASIR CHATHA	PML(J)	33,164	4,	Mr. Akhtar Hussain	IND	170				
5.	Ch. Mumtaz Hussain	PTI	490	5.	Mr. Mudasar Iqbal Butt	SBC	195								
6.	Mr. Muhammad Fayyaz Chatha	IND	85												
		Valid Rejectes	54.436 J 1,250				59,846 580				61.295 312				62,025 578
		Total	55,686				60,426				61,607				62,603
	Registered voters		1.23,709				1,20,451				1,16,311				1,16,533
	Percentage of votes polled to registered voters		(45.01%)			-	(50,17%)				(52,97%)		160	(	53.72%)

120	1997				1993				1990				1988	-	-
- 1	St. Numes of contesting ea o. with party affiliation		Votes polled	SI No			Votes polled	SI. No.			Votes polled	St.	Names of contesting candidate	tes	Votes
	PP-79 Hafizabad-I				PP-79 Hafizabad-I				PP-79 Gujranwala-III				PP-79 Gujranwala-III		Bound
2,	Mr. Arshad Hussain Tarar Haji Jamshed Abbas Thaheem	PPP	2,587 14,828	1. 2.	Mr. Intezar Jeelani Tarar Haji Jamshaid Abbas	IND IND	1,235 8,564	1.	MR, NOOR MUHAMMAD Mr. Jamshed Abbas	IJI PDA	12,649 12,329	1.	Mr. Arshad Manzoor	IND	180
3.	SYED MUHAMMAD ARIF HUSSAIN	PML(N	21,990	3.	Thaheem SYED MUHAMMAD ARIF HUSSAIN	PML(N)	19.984	3.	Thaheem Malik Fiaz Ahmed	IND	11,625		Mr. Jamshed Abbas Thaheem Mr. Habib Ullah Cheema	IND	43 14,413
5.	Qazi Ahmed Raza Sialvi Mr. Muhammad Jaffer Khar	JUP(N) IND	79 5,192	4,	71 27 1 55	IND	534	5,	Syed Shabbir Hussain Shah	IND	3,761	4. 5.	Rai Muhammad Shafi (Retired) Sahibzada Syed Shahbir Hussain	IND	310
6. 7.	Mr. Muhammad Saeed Malik Shaukat Hayat Awan	IND IND	663 3,542		Malik Shaukat Hayat Malik Faiz Ahmed Awan	MDM IND	51 5.848	6.	Mr. Muhammad Iqbal Hunjra Mr. Salim Javed Rathore		2.116	6.	Shah Mr. Muhammad Aslam	NPP(	10,67 K) 2,44
8.	Malik Muhammad Wazir Awan	IND	1.794		Malik Muhammad Wazir Awan	PPP	16,047			111125	1,072	8.	Mr. Muhammad Jafar Khan (Retired) Malik Shaukat Hayat	IND	1.72
				9.	Mr. Noor Muhammad Tarar	IND	3,860					9.	MALIK MUHAMMAD WAZIR AWAN	PPP	23,240
		Valid Rejected	50,675 1,482				57,203 489				52,165 370		20020		53.90x
		Total	52,157				57,692				52,535				
	Registered voters Percentage of votes polled	)	,19,356			I	.13,832				1,10,370				54,654
	to registered voters	(3	36,69%)			(5	0.68%)			(	47.60%)				49.52%)

	oN.	soloV bollog	solebibe	PP-80 Gujranwala-IV	'oN	bolloc	6	notialifile yneq diw H-bedaxfieH 08-94	ON IS	Pollog	ti	oneilithe yneq driw	ON IS
					7.65	1811 91	UN) Head		1	INIC	SINI		1
A Leggmany (for an an					767	1811-91	UN7 HAIG	weet messull feel & aM	. E	TATE	CINI	Chandhry Khiyar Hayar	4
Attitude and and and	1.5	012 72	111	WASSAM IMITIATION	177	CHAILTON I	(Atlenta) t	TRANS CORRESPOND A DESCRIPTION	***	1000	27511	Chaudhry Khizar Hayat	
	9			TLTAHB	- 2				77	27,266	PML(N)	CH. SARFRAZ KHAN	7
									. E.	1,152	GNI	Chaudhry Mehdi Hassan	3.
BHYLLI CHYDDHKA WEHDI HYZZYN D	'E								Þ	22,031	ddd	Chaudhry Nazar Abbas	
		1.17	ONI	THOOL I DHISKN DIVING THO	796			BHVLLI	8	P85	ldd		
						312	MDM			961	IND	Mr. Saced Ahmad	
	-	016.72	-			ES8,ES		-		066 67#15	Valid		
		747			7				-				
		281,82				502,42			-			Registrard waters	
		015,21,1				225.12	î			0/0,02	0 -	percentific of votes policul	
		(%£4:05)				(%89.4	p)			(%17.1	b)	SJOIOA POJOISIĜOJ (II)	
•	CHAUDHRY MEHDI HASSAN I Mr. Alzal Hussain Tuzu:	2 Mr. Afzai Hussain Tura:	22,025 2, Mr. Afzail Hussain Turur 1,289 3, CHAUDHRY MEHDI HASSAN 1,242 242 242 242 242 242 242 242 242 242	PDA 22,025 2 Mr. Afzai Hussain Turur FPA 22,025 2 Mr. Afzai Hussain Turur FPA 3, CHAUDHRY MEHDI HASSAN I 24,2 24,2 24,2 24,2 24,2 24,2 24,2 24	Ch. Sarfrax Khan PDA 22,025 2, Mr. Alxal Hussain Thrar PACTTI Mr. Liaqual Hussain IND 1,289 3, CHAUDHRY MEHDI HASSAN I Ar. Javid Rashid Thoom IND 2777 SA.152 1,15,310	2. Ch. Sarfiaz Khan PDA 22,025 2. Mr. Afzai Hussain Thrar is SA, 152. Mr. Javid Rashid Thoxm 1MD 1,289 3. CHAUDHRY MEHDI HASSAN I ST,910 277 88,152	231 2. Ch. Sarfraz Khan PDA 22,025 2. We Afzal Hussain Thrar 1. 289 3. CHAUDHRY MEHDI HASSAN I 1,289 4. Me Javid Rashid Theom IMD 237. 2. Me Afzal Hussain Theorem IMD 237. 2. Me Javid Rashid Theorem IMD 237. 2. 38,532 35. 35,853.	173,310	Ch. Surfrax Khan IND 231 2. Ch. Sarfrax Khan PDA 22,025 2. Mr. Afxal Hussain Thru:  Ch. Muhammad Iqhai IND 70 3. Mr. Liaquai Hussain IND 1,289 3. CHAUDHRY MEHDI HASSAN 1  Ch. MeHDI HASSAN PPP 35,839 4. Mr. Liaquai Hussain IND 2777  Say Moor Muhammad PIF 1,301  Mr. May Man IND 2777  Say Moor Muhammad PIF 1,301  Mr. May Man IND 2777  Say Moor Muhammad PIF 1,301  Mr. May Man IND 2777  Say Moor Muhammad PIF 1,301  Mr. Jiaquai Hassan IND 2777  Say Moor Muhammad PIF 1,301  Mr. May Man IND 2777  Say Moor Muhammad PIF 1,301  Mr. May Man IND 2777  Say Moor Muhammad PIF 1,301  Mr. May Man IND 2777  Say Moor Muhammad PIF 1,301  Mr. May Man IND 2777  Say Moor Muhammad PIF 1,301  Mr. May Man IND 2777  Say Moor Muhammad PIF 1,301  Mr. May Man IND 2777  Say Moor Muhammad PIF 1,301  Mr. May Man IND 2777  Say Moor Muhammad PIF 1,301  Mr. May Man IND 2777  Say Moor Muhammad PIF 1,301  Mr. May Man IND 2777  Say Moor Muhammad PIF 1,301  Mr. May Man IND 2777  Say Moor Muhammad PIF 1,301  Mr. May Man IND 2777  Say Moor Muhammad PIF 1,301  Mr. May Man IND 2777  Say Moor Muhammad PIF 1,301  Mr. May Man IND 2777  Say Moor Muhammad PIF 1,301  Mr. May Man IND 2777  Say Moor Muhammad PIF 1,301  Mr. May Man IND 2777  Say May Mr. May Man IND 2777  Say May Mr. May	2. Ch. Surfrax Khun 1MD 231 2. Ch. Surfrax Khun 1MD 232 2. Mr. Alzah Hussain 1MD 2377 3. Mr. Liaquai Hussain 1MD 2377 3. Mr. Liaquai Hussain 1MD 2377 3. Mr. Minimumad 1MpH 312 35,853 4. Mr. Liaquai Hussain 1MD 2377 3. Mr. Alzah Hussain 1MD 2377 3. Mr. Minimumad 1MpH 312 35,853 4. Mr. Liaquai Hussain 1MD 2377 3. Mr. Minimumad 1MpH 312 35,853 4. Mr. Javid Rashid Thecm 1MD 2377 3. Mr. Alzah Hussain 1MD 2377 3. Mr. Alzah Hussain 1MD 2377 3. Mr. Alzah Hussain 1MD 2378 3. Mr. Minimumad 1MD 2378 3. Mr. Min	27,266 2. Ch. Sarfrax Khan 10D 70 3. Ch. Sarfrax Khan 10D 231 2. Ch. Sarfrax Khan 10D 231 2. Ch. Sarfrax Khan 10D 331 3. Ch. Sarfrax Khan 10D 231 3. Ch. Sarfrax Khan 10D	MML(M) 27,266 2, Ch. Surfax Khan   IMD   231 2, Ch. Surfax Khan   IMD   231 3, Ch. Michael Hussain   IMD   231 3, Ch. Michael Hussain	Heart   Hear   Hear

		8861			0661				£661					
Vote	solu	Mames of contexting candid	'IS.	Votes	Names of contesting candidates with party affiliation	ON IS	Votes			N po				15
-	-	PP-81 Gujranwala-V			PP-81 Gujranwala-V				111-badaxñaH 18-99				III-badazhaH 18-99	
	ACTIVITY OF			DIKT 90	MIAN INTESAR HUSSAIN DI	1	611	GNI	Mr. Abdul Rehman	362		INI I	Chaudhry leet Khan Baloo	
95'LI	ddd	Chaudhary Ehsan Ahmed	1	760,057		C	270,1	MDM	Mirza Zafar Saloem	7 S00°		dΜ	Syed Shoab Shah Mawax	
8	IND	Haji Sarang Khan		SEP'S1	ACIS itted ArieszuH bidetic meiM Milan med Milan dellubebmi ijeH		ELL'ST	ddd	MIARUH SARITUI MAIM	£ \$19		Md N	MARN INTISAR HUSSAII	
K) 53	)ddN	Rai Musharaf Sulian	Ë	8,212	ONI wega yegopepun den	*24	200 0000		TTAHB				TTTAH8	
2'4	IVd	Mr. Shafqat Hussain	16.	866	Mian Masser Hussain IND	**	858.0	PML(N)	Mian Haq Mawax Khan Bhanti	÷ 842		IND	Mian Haq Nawax Khan Bhatti	
		ited2 benmedoMaM		LSI	Bhatti Haji Sarang Khan IND	ē	17,852	IND	Mian Shuhid Hossain Khan	229 5.	13	ddd 1	Minn Shahid Hussain Kham	
12	IND			2001	200		1195	QNI	Bhatti Mian Naşir Khan Bhatti	9 055	I	lld	minds mily distributed in the control of the contro	
	GNI	Mr. Muhammad Nawax	19				095	en in	mana mana anggaran				inade	3
i.	IND	Mian Akhtar Ali Bhaui	L		*					725		ONI	Man Mascer Hussain Khan Manti	
21.5	III	MIAN INTESAR HUSSAIN	'8											
L	IND	Mian Mascer Hussain Bhatti	6											
6'57	WC011470			668,02			192'15			015		HUA		
L				06€			876			768	l bara	ofau		
29,94				982,12			22,142			2015	64	moj		
18,21,1			:+	288,21,1			968,12,	I	N	970	1,24,		statov baratagas	
							(287.2	t-):		(95)	8.05)		boliege of voters bringing voters	
SEE IT	1			(%£4,24)			4 10 20 20 20	-				_		÷

	1997				1993				1990				1988		
SI.			Votes polled	SI.			Votes polled	SI. No.	Names of contesting can with party affiliation		Votes polled	SI No		lates	Votes polled
	PP-82 Gujranwata-VI				PP-82 Gujranwala-VI				PP-82 Gujranwala-VI				PP-82 Gujranwala-VI		
Í,	Ch Akbar Ali Virk	IND	60	ı.	MR. BASHIR AHMED	PML(N)	27.581	T.	MR. KHALID JAVAID VIRK	Ш	31,391	_ Ē	Mr. Jamil Hassan Khan Manj	PPP	7,897
2.	Ch, Khalid Pervaiz Virk	PML(J) (Chatha		2.	Mr. Khalid Pervaiz Virk	PML(J)	17,650	2.	Ch. Bashir Ahmed	PDA	28,181	2.	Ch. Bashir Ahmed	IND	17,747
3.	Ch. Inayat Ullah Virk	PML(J)	1.786	3.	Mr. Muhammad Suleman Gujar	IND	7.3	3.	Mr. Muhammad Saddique Butt	IND	165	3.	CH. KHALID JAVAID VIRK	Ш	20,357
4.	Ch. Muhammad Suleman Gujjar Advocate	IND	136	4.	Mr. Muhammad Sadiq of Thabil	IND	92	4.	Rao Ishtiaq Ali Khan	IND	87	4.	Ch. Gulzar Hussain	NPP(	K) 2,823
5.	Ch. Muhammad Siddique	IND	5.217	5.	Mr. Muhammad Siddque	IND.	6,864				1.2	5.	Ch. Nasrullah Khan	IND	153
6.	Ch. Muhammad Nawaz Virk	IND	.108	6.	Mr. Saleem Ahmed Khan	IND	1,569					6.	Rao Ishfaq Ali Khan	PAI	1,398
7.	Haji Iftikhar Hussain Jarral	IND	1,007	7.	Rana Shabbir Haider Mubaril	IND	65						1.000 1.000 1.000 1.000		
8.	Rana Shahbir Haider Muharik	PPP (ZAB)	496	8.	Mr. Maqbool Hussain	PIF	759								
9.	Sardar Muhammad Arif Khan	PTI	594	9.	Mr. Abdul Rehman	IND	91								
10.	ABDUR REHMAN GUJJAR	PML(N)	21,766	10.	Mr. Muhammad Nawaz Virk	IND	202								
		Valid Rejected	46,406 1 1,050				54,946 619		,		59,824 377		6	-	50,375 581
		Total	47,456				55,565				60,201				50,956
	Registered voters Percentage of votes polled		1,20,437				1.05.390				1,00,640				,00,633
	to registered voters		(39.40%)			(	52.72%)				(59.82%)			(:	50,64%)



	1997				1993				1990				1988		
SL No.	Names of contesting cand with party affiliation		Votes polled	SI. No.			Votes polled	SI. No	Cartination (Co. State S		Votes polled	SI. No.		tes	Votes
	PP-83 Gujranwala-VII				PP-83 Gujranwala-VII				PP-83 Gujranwala-VII				PP-83 Gujranwala-VII		
d.	Mr. Amanat Ali Virk	IND	11.077	Ļ,	Mr. Taj Din Phullan Wali Sarkar	IND	80	1.	CH, ABDUL WAKEEL KHAN	IJI	38,778	1.	Ch. Taj Din	IND	181
2.	Mr. Taj Din Phullanwali Sarkar	IND	62	2.	Mr. Jamil Hassan Khan Manj (Retired)	IND	119	2.	Sardar Zulfiqar Ahmed Khan	PDA	7,191	2.	CH. ABDUL WAKEEL KHAN	IND	16,81
3.	Mr. Sana Ullah Virk	PPP(SB)	100	3.	Ch. Amanat Ali Virk	IND	341	3.	Mr. Magsood Alimed Butt	IND	2.147	3	Ch. Ghaffar Ali	IND	1.19
	Ch. Bashir Ahmad Bhopali	IND	295	4.	Ch. Shamshad Ahmad Khan	PML(N)		4.	Ch. Taj Din Phulanwali Sarkar	IND	289		Ch. Muhammad Boota (Retired)		
5.	CH. SHAMSHAD AHMAD KHAN	PML(N)	29,254	5.	Ch. Muhammad Asghar Khan	IJM	2,883	5.	Mr. Ghulam Mustafa	IND,	141	5.	Ch. Muhammad RatīqueDhadra (Retired)	IND	9
6.	Ch. Muhammad Asghar Khan	PML(J) (Chatha)	1.173	6.	Dr. Arbab Alam Khan	PIF	445	6.	Mr. Muhammad Riaz Chishti	IND	58	6.	Ch. Muhammad Abdullah Virk	111	12,5
7.	Ch. Muhammad Akhar	JUI(F)	503	7.	Mr. Zulfigar Ali Toor	IND	120					7.	Ch. Muhammad Younas	IND	2
	Ch. Muhammad Yousuf Rehmani	IND	62	8.	SYED MUHAMMAD KHALIL-UR-REHMAN CHISHTI	PML(J)	28,962						Sardar Zulfiqar Ahmad Khan	PPP	15,10
9.	Haji Nazir Ahmad Ansari	IND	133	9,	Mr. Abdul Ghani	IND	105					9.	Syed Muhammad Khalil- ur-Rehman	IND	3
0.	Mr. Daud Ahmad Khan	IND	161	10.	Mr. Muhammad Sharif Bhullar	IND	1,542					10.	Mian Khalid Rasul	PAI	6,9
	Rana Muhammad Asit Khan	IND	139	IJ,	Mr. Muhammad Feroz Khan	IND	90					11.	Mian Muhammad Ayuh Khan	PPP	3
	Rana Muhammud Tufail Rehmani	PPP (ZAB)	232	12,	Mian Khalil-ur-Rehman Advocate	IND	133								
	Seth Sir Nawaz Ahmad Rehmani	IND	60												
	Syed Khalil-ur-Rehman Chishti	PML (J)	3,870												
	Syed Muzaffar Akhtar Shah	IND	398												
6.	Mr. Abdul Ghani Rehmani	IND	416												
	Mr. Muhammad Afzal Saroya	IND	163												
8.	Mian Muhammad Sagheer	PTI	2,558					_				ů.			
		Valid Rejected	50,656 1,039				57,850 578				48,604 294				54.1. 9
		Total	51,695				58.428	I			48,898				55,09
	Registered voters Percentage of votes polled		1,19,555				,14,820				1,09,860			1	.09,83
	to registered voters	(	47.18%)			(	50.89%)				(44.51%)			(5	0.169

	1997				1993				1990				1988		
SI. No.	Names of contesting candi with party affiliation		Votes polled	SI. No.	Names of contesting candi with party affiliation	dates	Votes polled	SI, No.	Names of contesting ca with party affiliati		Votes polled	SI. No.	Names of contesting candi with party affiliation		Votes polled
	PP-84 Gujranwala-VIII				PP-84 Gujranwala-VIII				PP-84 Gujranwala-VIII				PP-84 Gujranwala-VIII		
l,	Ch. Zulfiqar Ali Bhinder	IND	1/45	I,	Ch. Aman Ullah	PIF	386	1,	MR. ZAFAR ULLAH CHEEMA	ш	45,547	ij.	Ch. Muhammad Yousaf	ppp	15,094
2.	CH, ZAFAR ULLAH CHEEMA	PML (N)	31,970	2.	Ch. Zafar Ullah Cheema	PML (N)	24,557	2.	Ch, Mahboob Elahi	PDA	8,983	2.	MR. ZAFAR ULLAH CHEEMA	Ш	30,592
3.	Ch. Ghulam Mustafa Cheema	IND	157	3.	Ch. Ghulam Mustafa Cheema	IND	122	3.	Mr. Muhammad Asif Khan	IND	2.599	3.	Mr. Muhammad Nawaz	PAI	4,242
4.	Ch. Muhammad Nawaz Cheema	IND	2,100	4.	CH. MUHAMMAD YOUSAF BHINDAR	PPP	30,889	4.	Mr. Ghulam Mustafa	IND	625	4.	Mr. Muhammad Yousaf	NPP (K)	2,097
5.	Ch. Muhammad Yousaf Bhindar	PPP	9,722	5.	Mr. Shoukat Ali	IND	1,194	5.	Ch. Saleem Ullah Sohal	IND	57				
6.	Rana Abdul Ghafoor	PTI -	503	6.	Mr. Qamar Elahi (Reid)	IND	57	6.	Ch. Muhammad Nawaz	IND	36				
7.	Rana Nazir Ahmed	IND	488	7.	Mr. Nasir Mahmood Sindhu	IND	237	7.	Ch. Qamar Elahi	IND	30				*
8.	Rana Muhammad Asghar	IND	936												
9.	Mr. Shahid Aziz	PML(J)													
10.	Mr. Nasir Mahmood Sandhu	IND	57								127				
		Valid Rejected	46,211 d 781		,		57,442 365				57,877 283				52,025 525
		Total	46,992				57,807				58,160	П			52,550
	Registered voters		1,18,003				1.11.467				1,06,947				1,06,941
	Percentage of votes polled to registered voters		(39.82%)				(51.86%)				(54.38%)				(49.14%

					1002				1990				1988		
	1997				1993				Za a company and a company		Votes	SI.	Names of contesting candida	nes	Votes
SI.	Names of contesting candi		Votes polled	SI.	Names of contesting candid with party affiliation	dates	Votes polled	St. No.	Names of contesting candi with party affiliation	3133337	polled	No.	with party affiliation		poller
0.	with party affiliation		Invince.		PP-85 Gujranwala-IX				PP-85 Gujranwala-IX				PP-85 Gujranwala-IX		
	PP-85 Gujranwala-IX	m. er (21)	26 522	r	Mr. Ahsan Iqbal Jamil	IND	158	1.	MR. MUHAMMAD IQBAL	JUI ,	39,446	16.	Mr. M. A. Aleem	PPP	10,32
	MUHAMMAD IQBAL		26,532 838	2.	Mr. M. A. Aleem Khan	PPP	15,699	2.	Ch. Khalid Zafar	PDA	6,741	2.	Ch. Shamshad Ali Khan		K) 1,24
2 3	Chandida y termination	PTI	0.50	de c	****** 1.51 / 1.52 / 1.52		8.5	~	Rana Abdul Ghafar Khan	IND	3.964	3	Ch. Muhammad Ashfaque	IND	2,5
	Hussain Sindhu Advocate	IND	97	3	Ch. Khalid Zafar	IND	55	3.	Mr. Aleem-ud-Din Khan	IND	474	4.	Rana Iqbal Ahmed Khan	IND	1.8
	Chauchary manifestories	PML(J)	200	4.		PIF	1.075	4.		IUP	244	5.	MR. MUHAMMAD IQBAL	131	16.
	Mr. Shahid Aziz	PPP(SB		5.	Mr. Sardar Inam-ul-Haq	IND	119	5.	Mr. Sabar Ali Chaudhry	(Noorar				7.00	
	Mr. Muhammad Ashraf Bhinder					IND	15	6.	Mr. Ahsan Iqbal Jamil	IND	186	6.	Mr. Muhammad Hussain	IND	
	Mr. Muhammad Farooq	PPP	12,150	6.	Sh. Mumtaz Hussain Bhandari	Hitto				000000	70	Cont.	Mr. Muhammad Asim Khan	IND	3
	Khan			77	Mr. Abdul Basit Khan	IND	19	7.	Rana Abdul Rauf	IND	79	8.	Malik Abdul Basit (Retired)	IND	
				8.	Mr. Ali Ahmed	IND	180					9	Mehr Muhammad Saleem	PAI	11
				9	MR. MUHAMMAD IQBAL	PML(	N) 23,613					2.	MCIII Maniantina		
				10.	Mr Muhammad Faroog Kha	in IND	9,804				100				
				11.	THE CO. LEWIS CO., LANSING, MICH.	in IND	303								-
				0.000			51,043				51,134				48.
		Valid	40,073				470				306				
		Rejecte	d 616				2111/2	-			51,440				48
		Total	40,689				51,510				2010				.99
		100					1.04.847				99,330				:99
	Registered voters		1,10,520				(5.95.050.05)				(51.79%)				(49.0
	Percentage of votes polled to registered voters		(36.81%)				(49.13%)				(31.79%)				-

_	1997				1993				1990					
SL No.	Names of contesting can with party affiliation	didates n	Votes polled	S) No		didates n	Votes polled	SI. No.		Votes	SI	and the contesting candi	dates	Vote
	PP-86 Gujranwala-X				PP-86 Gujranwala-X				PP-86 Gujranwala-X			with party affiliation		polle
	Alhaj Ch. Muhammad Arshad Aulakh Mr. Imtiaz Saldar	PPP(Z/		1.	MR. IMTIAZ SAFDAR	PPP	29,121	1,	MR. MUHAMMAD AZAM UJ CHEEMA	28,570	Ī.	PP-86 Gujranwala-X Mr. Imtiaz Safdar	IND	11,830
3. 1	Mr. Tauseef Azum Cheema Ch. Muhammad Riaz	PPP IND IND	14,288 192 1,940	2. 3. 4.	Mr. Bilal Qudrat Mr. Tassadiq Masud Khan Ch. Muhammad Ashraf, Advocate	PIF IND IND	1,268 6,358 1,480		Mr. Imtiaz Safdar PDA Mian Shaukat Ali IND	24,649 1,680	3.	Mr. Balal Afzal Haji Aman Ullah	IND	1,406
S	Mr. Saleem Mehmood Meer Syed Ghulam Kibria Shah MR. MUHAMMAD AZAM CHEEMA	IND	3,866 66 24,559	5. 6. 7.	Ch. Muhammad Ilyas Dhilu Haji Aman Ullah Warriach Mr. Zia-ur-Rehman Sidhu	IND MDM IND	3,535 94 480				5.	MR. MUHAMMAD AZAM CHEEMA Mr. Muhammad Nasir Malik Muhammad Afzal	III IND PPP	16,36 136 12,184
. 1	dr. Muhammad Afzal	IND	652	8.	Mr. Muhammad Azam Cheema	PML(N	15,465				7.	Mian Shaukat Ali	IND	5,080
N	flaj. (R) Muhammad Anwar Varriach	IND	4.258	9.	Mr. Muhammad Afzal	IND	135							
		Valid Rejected	50,025 1.035				57,936 779			54,899				52,589
		Total	51,060				58,715			544				625
	egistered voters	X)	1,23,651			-				55,443				53.214
lo to	reentage of votes polled registered voters		11.29%)			1	.10.803			1,04,330			1	04319
-			* 15-62 (F)			(5	2.99%)			53.14%)				L01%)

	1997				1993				1990				1988		
S			Votes policd	SI.			Votes nolled	SI. No.	Names of contesting car with party affiliation		Votes polled	SI. No.	Names of contesting candid with party affiliation	ates	Votes polled
	PP-87 Gujranwala-XI				PP-87 Gujranwala-XI				PP-87 Gujranwala-XI				PP-87 Gujranwala-XI		
i.	Pir Ijaz Fareed	IND	400	Į.	Mr. Ijaz-ud-Din Haider	IND	177	1.	CH. SHAHID AKRAM BHINDER	m	32,311	L	Mr. Iqhal Mahmood	IND	6.427
2.	Pir Ghulam Fareed	IND	1,805	2	Mr. Shahid Akram Bhinder	PML(N)	22,517	2.	Mian Azhar Hassan Dar	PDA	12,516	2.	Pir Ghulam Farid	H	9,279
3.	CH. SHAHID AKRAM BHINDER	PML(N		3.	Mr. Mahboob Ali	IND	149	3.	Mr. Muhammad Sohaib	IND	1.280	3.	Sheikh Mukhtar Ahmad	PAI	8,557
4	Rana Kausar Ali	IND	119	4:	Mr. Muhammad Shoaib Butt	IND	716	4.	Mr. Sultan Mehmood	PAT	348		Mr. Sabîr Ali Chaudhary	IND	298
5	Rana Naeem-ur-Rehman	IND	29	5.	Mufti Ances-ud-Din Haider	NPP	113	5.	Sh. Mukhtar Ahmad	IND	150	5.	Mr. Ghulam Rasool Sindhu	IND	618
	Khan														ta facilitate de la constitución
6.	Mr. Manzoor Qadir Bhinder Advocate	PPP(SB	) 186	6.	MIAN AZHAR HASSAN	PPP	24,666					6.	MIAN AZHAR HASSAN	PPP	18,036
7.	Mian Azhar Hassan	PPP	62												
8.	Mian Saood Hassan	IND	11.764												
9.	Mr. Nadeem Qadir Bhinder	PTI	558												
10.	Mr. Wasim Anwar Bhinder	IND	84												
		Valid	40,686				48,338				46,605				43.21
		Rejecter					401				259				3.7
		Total	41,252				48,739				46,864				43.58
	Registered voters		1,00,428				95.373		=		87,346				87,10
	Percentage of votes polled to registered voters		(41.07%)			13	51.10%)				(53.65%)				(50.04%

	1997				1993				1990				1988		
SI.	Names of contesting cand with party affiliation		Votes polled	SI. No.	Names of contesting candid with party affiliation	dates	Votes polled	SI. No.	Names of contesting cand with party affiliation		Votes polled	Sl. No.	Names of contesting candidat with party affiliation	es	Votes polled
	PP-88 Gujranwala-XII		100		PP-88 Gujranwala-XII				PP-88 Gujranwala-XII				PP-88 Gujranwala-XII		
É	Mr. Ashfaq Rabbani	IND	93	15	Mr. Ishfaq Rubbani	IND	54	T.	MEHR MUHAMMAD SALEEM	111	28,698	1.	Babu Javaid Ahmed	IND	45
	Mr. Jamshed Ahmad Ch.	PPP	13,277	2.	Ch. Ghulam Rasul	IND	36 26	2.	Kh. Abdul Majid Rathore Mr. Muhammad Anwar	PDA	19,364	2.	CH. ZAHID PERVAIZ Ch. Ghulam Rusool	PAI	31,445
	Ch. Zaheer Ahmad Mehr Haji Abdul Sattar	IND	946 84	3. 4.	Haji Abdul Sattar Mr. Khalid Aziz Lone	PPP	28,022		Mr. Waqqas Malik Mr. Mushtaq Ahmad Khan	IND PAT	640 242	4.	Hakim Ghulam Rasool Kh, Abdul Majid	IND NPP	24 (K) 19,926
5.	Khawaja Nasir Mahmood MR, ABDUL RAUF	PML(J) PML(N)	202 30,594	5. 6.	Khawaja Tariq Javid Naick Khawaja Muhammad Aslam	IND	171	6.	Kh. Muhammad Amjad Rathore	IND	206	6.	Kh. Muhammad Afzal	IND	82
	MUGHAL Mr. Imran Bhatti Advocate	NPP	148	7.	MR. ABDUL RAUF	PML(	(N) 30,531	7.	The state of the s	IND	201	7.	Kh. Muhammad Saleh	IND	20
8.	Mr. Muhammad Zubair Sha	d PPP(SB	314	8.	MUGHAL Mr. Muhammad Tariq Sheikl	PIF	622	8. 9.	Mr. Fazal Ahmad Mr. Sikandar Raza Rajput	IND	122	8.	Mr. Sikander Raza Sh. Muhammad Yousaf	IND	363 29
				92	Mr. Muhammad Noman Butt	IND	190,	10.	Ch. Abdul Ghafoor Mr. Faroou Ahmad Buit	IND	100 66	10. 11.	Mr. Uhaid Ullah Uhaid Mr. Muhammad Tariq	IND	538 76
								12.	Dr. Syed Shabbir Hussain Gillani	JUP (Nooran	50	12.	Mr. Muhammad Mazhar Iqbal	IND	28
								13.	Mr. Khalid Hussain	IND	40	13.	Mufti Azam Mufti Muhammad Hussain	IND	245
								14.	Mr. Muhammad Ali	IND	39 32	14. 15.	Mian Muhammad Munir (Retd.) Mr. Wagas Malik (Retd.)	IND	
								15.	Mr. Muhammad Akram Sardar Muhammad Aslam	IND	4	8.27	1111		
								17.	Zia, Advocate Ch. Arif Shafi	IND	4				
		Valid	45,658 d 512				59,702 451				53,850 403				54,174 570
		Rejecte		_		_	60.153				54,253				54,74
		Total	46,170	_			1,31,118	_			1,21,650	7			1,21,54
	Registered voters Percentage of votes polled to registered voters		(33,17%)				(45.88%)				(44.60%)				(45,04%

						_			1990				1988		
	1997				1993				2000000		19690920	SI.	Names of contesting candidat	ies	Votes
SI.	Names of contesting cand		Votes polled	SI.	Names of contesting candi with party affiliation		Votes polled	SL No.	Names of contesting cand with party affiliation	n	Votes polled	No.	with party affiliation		polici
No.	with party affiliation		ĮA/IIOG		PP-89 Gujranwala-XIII				PP-89 Gujranwala-XIII				PP-89 Gujranwala-XIII		
	PP-89 Gujranwala-XIII				11 do otgani					[]]	28,146	1	CH. MUHAMMAD FAZIL	ppp	23,91
	Sheikh Ehsan-ul-Haq	PPP(SB)	8.1	įί	Mr. M. S. Tehseen	IND	278 69	1.	MR. USMAN IBRAHIM Haji Muhammad Younis	PDA	18,601	2	Haji Muhammad Ishaq	IND	.54
	Mr. Tariq Aziz Ansari	IND	50	2.	Bahu Javaid Ahmad			9.	Khokhar Huji Muhammad Saced	IND	1,216	3.	Haji Muhammad Younas	NPP(	K.) 33
	MR. USMAN IBRAHIM	PML(N)	24,968	3.	Ch. Khalid Hamyun	PPP	23,366	A.	Bhatti	IND	537	à.	(Retired) Mr. Usman Ibrahim	131	23,3
		Court Court	128	30	Haji Muhammad Ishaq	IND	39	4.	Mr. Kaleem Ullah Butt	IND	396	5.	Lala Muhammad Idrees	IND	
20	Quri Jameel Ahmad Gujar	JUI (F)	10.591	5.		IND	7	5.	Mr. Muhammad Shafi	PAT	319	6	Mr. Muhammad Jamil Butt	JAS	P
	Lala Ghulam Sarwar Gul	PPP PML(J)	16	6.	Mr. Sardar Muhammad	IND	20	6.	Mr. Muhammad Shabbir	1741	478.00	000			
	Mr. Muhammad Aslam	PIVILO	19041				1222	-	Tehseen Mr. Naeem Asii'	IND	186	7.	Mr. Muhammad Ghulam Farid	PAI	35
	Fiyaz Khokhar	IND	24	7.	Mr. Tariq Hamayon	IND	32	7.	Mr. Naccin Asii	*****				50.000	
	Mr. Muhammad Saced Ansari Advocate	HALL.			NAME OF ADDRESS OF A STATE OF A S	PA 41 ()	11 26 2012	6	Mr. Muhammad Afzal	IND	40	8.	Mehr Muhammad Salim	IND	
	Mr. Muhammad Nawaz	PTI	658	8.	MR. USMAN IBRAHIM	PML	N) 26,703	004	Khokhar						
	Malik				VO TO THE TAXABLE PARTIES.	PIF	835	9.	Rana Tehseen Ahmad	IND	37				
	Mr. Muhammad Haroon	Al	143	9.		1.41	555			la year	16.71				
•	The second secon			10	Fiyyaz. Mr. Munawar Hussain Wae	en IND	199	10.	Haji Muhammad Ishaque	IND	29				-40
				500			51,548				49,507				49
		Valid	36,659	E!			392				323				
		Rejecto	ed 551				224				10.000				49
		Total	37,211	1			51,940				49,830			-	1,02
		2371111					1,07,660				1,02,232	2			1:374
	Registered voters		1,13,38-	1							(48.69%)				(48.
	Percentage of votes polled to registered voters		(33.40%	ÿ			(48.24%)				(-id,byn)	_			

1	١	Ċ	į
Ģ	h	i	6
ð		4	
٩	ij	ζ	i

	1997				1993				1990				1988		
SI No	Names of contesting can with party affiliation		Votes polled	S No			Votes polled	SI No			Votes polled	SI.		ntes	Vot
	PP-90 Gujranwala-XIV				PP-90 Gujranwala-XIV		10		PP-90 Gujranwala-XIV				PP-90 Gujranwala-XIV		
1.	MR. S. A. HAMEED	PML(N)	27,897	192	MR. S. A. HAMEED	PMI (	N) 28,588		MR. S. A. HAMEED	2000		1140			
2.	Babu Khalid Salcem Lone	IND	174	2.	Mr. Asif Yaqub	IND	323	2.	Babu Muhammad Munir	111	27.778	1.	Al-Haj Nisar Ahmed Bajwa	IND	- 3
3.	Ch. Muhammad Bashir-ul-	IND	72	3.	Ch. Muhammad Bukhsh	IND	33	3.		PDA	22,904	2.	Babu Javaid Ahmed	IND	- 4
	Haq		55552		Cit. Wallaninad Odkish	11300	3.3	3.	Mr. Khalid Habib Butt	JUP	354	3.	BABU MUHAMMAD MUNIR	PPP	27,63
4.	Ch. Muhammad Shabbir Ahmad	IND	557	4,	Haji Muhammad Younis Khokhar	PPP	24.934	4.	Mr. Muhammad Nazir	(Nooran	ii) 343	4.	Ch. Muhammad Amin	IND	35
5.	Mr. Khalid Islam Dar	IND	60	5.	Mr. Khalid Salcem	IND	56	5.	Mr. Muhammad Riaz Butt		40.00				
6.	Dr. Magsood Ahmad	IND	143	6.	Kh. Anwar Ahmed	IND	30	6.		PAT	303	5.	Mr. Zafar Iqbal Dar	IND	
	Mr. Shahid Pervaiz	IND	211	7.		IND	52		Sheikh Muhammad Riaz	IND	179	6.	Mr. Muhammad Akram Razvi	PAI	3.74
8.	Sh. Bashir Ahmad	PML(J)	540	8.	Mr. Dilawer Mehmood	IND		7.	Mr. Muhammad Zubair	IND	137	. 7.	Mr. Muhammad Imtiaz Miller	IJI	18.8
	Sh. Muhammad Aslam	IND	185	9.	Dr. Muhammad Ahmad	IND	22	8.	Mr. Muhammad Shahbir	IND	50	8.	Mr. Muhammad Hanif Miller	IND	66
	The state of the s	1110	100	34	Di. Muhammad Annad	IND	237	9.	Khawaja Muhammad Afzal	IND	45	9.	Mr. Muhammad Suleman	IND	
0.	Mr. Talat Mahmood Mughal	PII	630	10	Rana Abdul Qadir Advocate	IND	11	10	M. Property e. 10				Khokhar		
	Lala Ghulam Sarwar Gul	IND	41	11	Sh. Naseer Ahmad Shad	PIF	49()	10.	Mr. Khalid Hafeez Khan	IND	43	10.	Mr. Muhammad Shabbir	IND	. 6
	Mr. Muhammad Ayuh-ul-	IND	30	12	Mr. Muhammad Numan Butt		279								
	Hassan		1003		int. Indinaminao reaman Butt	HIND	219.								
3.	Mr. Muhammad Nazir	PPP(SB)	819	13.	Malik Muhammad Azam	IND	22								
	Mehar	(02)	41.9	1000	Bhutta	TINE	23								
4.	Mehar Sajid Nacem	PML(J)	8,248	14.	Mehr Zulfigar Ali Babar	IND	2000								
	A STATE OF THE STA	(Chatha)	100	1.47	Mem Emiriqui An Banar	11413	19								
5	Mian Muhammad Riaz-ut-	IND	17	15.	Mehar Muhammad Saleem	TMIN	550								
	Haq	11312	17	LU	Menar Munaniman Saleem	IND	278								
				16.	Mr. Younis Ighal Ansari	IND	21								
		-				33-53-65									
		Valid	39,624				55,369				52,136				51.49
		Rejected	629				534				527				64
		Total	40,253				55,903				52,663				17.0
	2 27. 0										32,003				52,14
	Registered voters Percentage of votes polled		,26,852				1,22,731				1,15,729			1	.15,71
	to registered voters	(:	31.73%)			(	45.55%)			t	45.51%)			16	5.06%

	1997				1993				1990				1988		
SL No.	Names of contesting can with party affiliation		Votes polled	SI. No.			Votes polled	SI. No.			Votes polled	SI. No.		tes	Votes
	PP-91 Gujrat-1				PP-91 Gujrat-I				PP-91 Gujrat-I				PP-91 Gujrat-1		
	Chaudhary Iltaf Flussain Advocate	IND	21	1.	Mr. Pervez Akhtar	IND	48	1.	MIAN IMRAN MASUD	1)11	33,576	$_{1},\underline{1},$	Ch. Fazal Hussain	IND	98
	Ch. Fayyaz Ahmed	IND	40	2,	Pehlwan Alhaj Muhammad Afzal Gondal	PIF	906	2.	Mr. Ali Haroon Shah	PDA	25,749	2.	Ch. Mohammad Tufail	PAI	1,830
1	Mr. Khalid Aziz Bhatti	IND	91	3	Mr. Javed Kishwar	IND	57	3.	Mr. Abdul Majeed Mirza	IND	756	3	Haji Mohammad Bashir	IND	1,62
	Syed Shaukat Kamal Advocate	PPP(SB)	306	4.	Ch. Altaf Hussain	ШМ	243	4.	Mr. Muhammad Jamil	PAT	397	4.	Sheikh Mansoor Khurshid (Retired)	IND	373
	Syed Fayyaz Hussain Shah	IND	45	5.	Ch. Muhammad Arshad	IND	72	5.	Mr. Lateel Sultan	IND	302	5.	Mr. Tariq Siddique (Retired)	IND	5
	Syed Kazam Hussain Advocate	IND	27	6,	Ch. Muhammad Afzal Mattu	IND	222	6.	Mian Haroon Masud	IND	111	6.	MR. ALI HAROON SHAH	PPP	29,048
1	Mr. Fakhar	IND	496	7.	Mr. Khalid Javed Mirza	IND:	36	7.	Mian Tariq Pervaiz	IND	57	7.	Mr. Inayat Ullah Butt	IND	73
	Mr. Muhammad Amir Ali Khan	PTH	1,335	8,	Syed Safeer Haider	IND	24	8.	Chaudhry Shafqat Mohsin Arain	IND	42	8.	Mr. Farman Ali	IND	7
Ų į	Mehr Yaqoob Tariq	PPP(ZAE	3) 171	9,	Syed Shaukat Kamal	IND	151	10.	Ch, Muhammad Shafi	IND	27	9.	Mr. Mohammad Akram Chaudhry	IND	6
10	MIAN IMRAN MASOOD	PML(N)	36,791	10.	Mr. Manzoor Hussain Bhatti	IND	43	10.	Syed Kazim Hussain Shah	IND	19	10.	Mr. Mohammad Imtiaz Ahmad	IND	7.
	Mian Mushtaq Hussain Paganwala	PPP	16,496	117	Mian Tariq Pervez	IND	328					11.	Mr. Mohammad Sarwar Jaura	IND	12,25
1	Mian Haroon Masood	IND	91	12.	MIAN IMRAN MASOOD		0 31.333					12.	Mirza Munawar Baig	IND	4
				13.	Mian Muhammad Saeed Pagganwala	IND	228					13.	Maher Khadam Hussain	111	12,65
				14.	Mian Mushtaq Hussain Pagganwala	PPP	31,250					14,	Mian Muhammad Nazim Insari	IND	4
				15.	Mian Haroon Masood	IND	163								
		Valid	55,910				65,104				61,036				59,18
		Rejected	832				373				424				55
		Total	56,742				65.477				61,460				59.73
	Registered voters Percentage of votes polled		1.38,670				1.29,670				1.19,520				1.18.00
	o registered voters	(	40.91%)				(50.50%)				(51.42%)				(50,609

N	
0	

	1997				1993				1990				1988		
SI.	Names of contesting cand with party affiliation		Votes polled	SI. No.			Votes polled	SI. No.	Names of contesting can with party affiliation		Votes polled	SI. No.	Names of contesting candida with party affiliation	nes	Votes
	PP-92 Gujrat-11				PP-92 Gujrat-II				PP-92 Gujrat-II				PP-92 Gujrat-II		
	Ch. Ahmed Nacem Gujjar Ch. Asghar Ali Ghural	IND IND	32 507	1. 2.	Ch. Ghulam Sarwar Ch. Muhammad Asghar Deona	PML	(N) 29,905 86	1. 2.	CH. GHULAM SARWAR Nawahzada Muzafar Ali	IJI PDA	39,484 23,591		Ch. Ghulam Sarwar Syed Fayyaz Hussain Shah (Retired)	IJI IND	29,669 35
3.	Ch. Pervaiz Akhtar	IND	118	3.	Ch. Mushtaq Ahmed	IND	122	3.	Ch. Muhammad Nawaz	PAT	889	3.	Moulana Muhammad Mehdi Khan (Retired)	PAI	59
4.	Sh, Saif-ur-Rehman	IND	114	4,	Ch. Naveoz Akhtar	IND	500	4.	Mr. Safdar Ali	IND	790	4.	NAWABZADA GHAZANFAR ALI GUL	ppp	29,68
	CH. GHULAM SARWAR BOUCH	PML(N)	31,604	5.	Major (Retd.) Ch. Muhammad Arshed	PIF	1.048								
	Ch. Muhammad Aslam	SNP	125	6.	NAWABZADA MAZHAR ALI	PPP	33,818								
	Ch. Mohammad Ashraf Rahnia	IND	194												
17.7	Ch. Muhammad Afzaal Akbar	IND	2.288												
)	Ch. Mohammad Nawaz	IND	86												
	Mr. Mohammad Ijaz Chaudhry	IND	98												
1.	Mr. Mohammad Ikram Mir	PTI	480												
2.	Nawahzada Mazhar Ali	PPP	22.331												
		Valid	57,977				65,479				64,754				(40,30)
		Rejected			-		489				362				61
		Total	59,036				65,968				65,116				60,92
	Registered voters		1,29,351				1.22,801				1,19,203				1.18.99
	Percentage of votes polled to registered voters	- 4	(45,64%)			2.	(53.72%)				(54.63%)				(51,20%

	1997				1993				1990				1988		
SI.	Names of contesting cars with party affiliation		Votes polled	SI. No.	Names of contesting can with party affiliation		Votes polled	SL No.	Names of contesting can with party affiliation		Votes polled	SI. No.	Names of contesting candid with party affiliation	lates	Votes polled
	PP-93 Gujrat-III	1			PP-93 Gujrat-III				PP-93 Gujrat-III				PP-93 Gujrat-III		
	Ch. Azhar Hussain	IND	69	Ъ.	Ch. Ajmal Ali Khawar	IND	527	l.	MR. WAJAHAT HUSSAIN	111	57,572	E	Mr. Gul Nawaz	PAI	981
	Ch. Afgan Faroou	IND	8,367	2.	Ch. Ifzal Asif	IND	38	2.	Ch. Gul Nawaz Khan	PDA	15,281		Mr. Mohammad Ramzan	IND	1.193
	Ch. Abdullah Yousaf	IND	9.514		Ch, Pervaiz Elahi	PML (N)	37,098	3.	Mr. Muhammad Zaman Khokhar	IND	886	3.	Mr. Muhammad Zaman Khokhar	IND	345
i.	CH WAJAHAT	PML(N)	38,366	4.	CH, GUL NAWAZ KHAN	PPP	38,060	4.	Mr. Muhammad Akram Gondal	PAT	427	. 4.	Mr. Muhammad Abdullah	PPP	32,646
î	HUSSAIN Mr. Shahid Anwar	PTI	1,079	5.	Mr. Zahoor Ahmed	PIF	1.189	5.	Ch. Nisar Ahmad	IND	403	5.	MR, WAJAHAT HUSSAIN	133	34,014
è	Mr. Gul Nawaz Waraich	PPP	6,739	6.	Mr. Muhammad Iqhal	IND	35	6.	Mr. Muhammad Siddique	IND	249				
	Mr. Muhammad Zaman Khokhar Advocate	KT	573	7.	Mr. Muhammad Siddique Akhtar	IND	20								
	Mir Mohammad Masood Ahmad	IND	161	8.	Mr. Nazir Ahmed Butt	IND	86								
		Valid	64,868				77,053				74,818				69,179
		Rejected	1.800				446				407	_			78
		Total	66.668				77.499				75,225				69,959
	Registered voters		1,55,930				1,48,090				1,41,545				1,41,42
	Percentage of votes polled to registered voters		(42.75%)				(52.33%)				(53.15%)				(49,47%

		U	
180	ì		
- 11	1		
0.0	4		
-18	J		

	1997				1993				1990				1988		
SI.	Names of contesting can with party affiliatio		Votes polled	SI.			Votes polled	SL No.			Votes polled	SI. No.		dates	Vote:
П	PP-94 Gujrat-IV		-		PP-94 Gujrat-IV				PP-94 Gujrat-IV				PP-94 Gujrat-IV		
ĵ,	CHAUDHRY PERVAIZ ELAHI	PML (N)	40,544	į,	Mr. Irshad Chaudhry	IND	105	l.	CH. PERVAIZ ELLAHI	m	47,560	1,.	Mr. Asif Mchmood (Retired)	IND	8)
2.	Ch. Khalid Nawaz Wudhudhra	PTI	1.318	2.	Mr. Amanullah	IND	643	2.	Mian Abdul Rashid Paganwala	PDA	17,169	2.	Mr. Ejaz Rasul	IND	205
3.	Ch. Muhammad Arshad Jora	PPP	18,340	3.	CH. PERVEZ ELLAHI	PML (N)	36,742	3.	Mr. Abdul Jabbar	IND	468	3.	CH. PARVAIZ ELLAHI	ÐI	31,993
4.	Ch. Muhammad Aslam of Langa Advocate	IND	190	4.	Ch. Ghazanfer Ali	PIF	1,648	4.	Ch. Muhammad Aslam Waraich	PAT	347	4.	Rana Maqsood Ahmad	IND	12,000
5.	Chaudhry Muhammad Bashir Ahmad (Retired)	PML (J)		5.	Mr. Muhammad Zahid Asghar	IND	1,590	5.	Mr. Muhammad Ashraf	IND	293	5.	Mr. Shahid Hamid Chaudhary	PPP	18,36
6.	Chaudhry Waqar Ashraf	IND	198	6.	Mr. Muhammad Sarwar Jaura	PPP	30,818	6.	Mr. Sajjad Ahmed	IND	162	6.	Mr. Mukhtar Ahmad	IND	28.
7.	Mr. Sultan Ahmad Waraich	IND	65						Pir Muhammad Afzal Qadri	JUP (Norani)		7.	Miss Ershad Chaudhry	IND	4
								8.	Mr. Muhammad Bashir Ahmed	IND	96				
									Mr. Zahid Hussain	IND	49				
								10.	Mian Muhammad Saced Paganwala	IND	31				
		Valid Rejected	60,788 960				71,546 641		3.1. JE		.66,330 314				62,979 68
		Total	61,748				72,187				66,644				63,66
	Registered voters Percentage of votes polled		1,41,078				1,31,078				1,20,588	П			1,20,47
	to registered voters	(	43.76%)				(55.07%)			- (	55.27%)	1.		1	52,84%

Sl. No.	Names of contesting cand with party affiliation		Votes polled	SI. No.	Names of contesting cand with party affiliation	2011	Votes polled	SI. No.	Names of contesting cand with party affiliation		Votes solled	St. No.	Names of contesting candid with party affiliation	ntes	Votes polled
	PP-95 Gujrat-cum-Jhelum				PP-95 Gujrat-cum-Jhelum				PP-95 Gujrat-V				PP-95 Gujrat-V		
E.	Ch, Imtiaz Ahmad	IND	93	Ìν	Ch. Liaquat Ali Bhaddar	PML (N)	27,043	Ţ.	CH, MUHAMMAD FAROOO	m	27.315	1.	Ch. Imtiaz Ahmad	IND	7,775
	Ch. Tanvir Hussain	PTI	1,829	2.	Ch. Muhammad Ashraf	IND	526	2.	Mr. Linquat Ali	IND	20,165	2.	Ch. Muhammad Arshad	IND	215
	Langarial Ch. Abdul Rehman	IND	921	3.	CH. MUHAMMAD FAROOO	PML(J)	27.795	3,	Raja Kamran Afzal	IND	11,810	3,	CH, MUHAMMAD FAROOQ	111	16,218
	Muhammad Zulfiqar	IND	208	4.	Raja Muhammad Sharif	PIF	771	4.	Ch. Muhammad Fayyaz	PDA	8,801	4.	Dr. Muhammad Asghar Chaudhary	PPP	13.108
	Hussain Sahi Ch, Muhammad Farooq	PML(J)	19,683	5.	Mr. Sarmad Salik	IND	556	5.	Dr. Muhammad Asghar Ch.	IND	6,727	5.	Raja Kamran Afzal	IND	13.907
6.	Ch. Nacem Raza	IND	15,895	6.		IND	503	6.	Raja Muhammad Asghar	PAT	573	6.	Sh. Shabbir Ahmed	PAI	1,369
7.	Raja Kamran Afzal	PML(J)	448	7.	Raza Mr. Muhammad Zulfiqar Hussain Sahi	IND	251	7.	Ch. Initiaz Ahmed	IND	226	7.		IND	14.760
8.	Mr. Muhammad Rashid	(Chatha IND	471	8.	Malik Muhammad Hanif	IND	20,726	8.	Mr. Muhammad Younus	JUP (Nooran	156 ii)	8.	Mirza Muhammad Aslam	IND	
	Awan MALIK MUHAMMAD HANIF	PML(N	29,854					9. 10.	Mr. Muhammad Arshad Mr. Noor Muhammad	IND	132 127	10.	Malik Fazal Hussain Major Ghulam Mujtaba	IND	1.73
	THAT I							11.	Nasir Haji Abdul Qayyum Raja	IND	66	11.	Mr. Najam-ur-Rehman Mirza	IND	13
								12.	Mr. Muhammad Zulifqar Hussain Sahi	IND	48				
		Valid	69,402				78,171 698				76,146 661				72,56 89
		Repeate		_			79,760				1000				110
		Total	7). (8)								1,37,952	_			1.37,60
	Registered voters Percentage of votes polled		1.56.374				1,48,129				(55.68%)				(53,369
	to registered voters		(45.52%)				(53,24%)				(33.00%)				

	1997				1993		v		1990				1988		
SI. No.	Names of contesting can with party affiliation		Votes polied	SI. No.			Votes polled	SI. No.	Names of contesting ea with party affiliati		Votes polled	SI.	Names of contesting can with party affiliatio		Votes
	PP-96 Gujrat-VI				PP-96 Gujrat-VI				PP-96 Gujrat-VI				PP-96 Gujrat-VI		
	Brig. (Retd.) Muhammad Muzalfar Chaudhry	IND	8,082	l.	MR. EJAZ AHMED	PML (N)	24,416	1.	CH. MUHAMMAD ASLAM	III	36,634	T.	Ch. Salabat Khan	PAI	1,609
2.	Ch. Ijaz Ahmad of Chak Miana	PPP	13,228	2,	Ch. Muhammad Aslam Kaira	PIF	10,544	2.	Ch. Muhammad Safdar	PDA	23,094	2.	Ch. Ghulam Sarwar	IND	9.137
3.	Ch, Tahir Zaman Dhaman	PTI	1,523	3.	Ch. Muhammad Safdar	PPP	24.239	3.	Ex-Major Aftab Ahmed	IND	1,290	3.	Ch. Muhammad Aslam (Retired)	IND	1,214
4.	Ch. Zaffar Iqbal	IND	841	4.	Raja Abid Hussain	IND	2,281	4.	Dr. Haji Ahmed Bhatti	IND	835	4	Ch. Muhammad Anwar	IND	74
	Ch. Liaqat Ali of Haqeeqa	IND	236	5.	Sheikh Qamaruz Zaman	IND	408	5.	Raja Fazal-ur-Rehman	PAT	782		CH. MUHAMMAD SAFDAR	PPP	31.534
	CH. LIAQAT ALI BHADDAR	PML (N)	30,967	6,	Mr. Ashiq Ali	IND	5,270	6.	Ch. Riaz Ahmad	IND	55	6.	Ch. Nisar Ahmed, Advocate	UI	18,221
7.	Ch. Muhammad Anwar	IND	859	7.	Mr, Muhammad Hanif	IJМ	419					7.	Dr. M. Haji Ahmed Bhatti	IND	407
	Khan Bahaddur Chaudhry (Retired)	IND	1,3,3	8.	Malik Walayat Khan	IND	419								
9.	Mr, Shahzad Aslam Warriach	IND	58	9.	Mr. Naeem Aslam Chaudhry	IND	126								
	Mr. Muhammad Naseer Abbas	IND	4,029												
J.	Mr. Maqsood Akram	IND	226												
		Valid Rejected	60,182		· .		68,122 527				62,690 390				62,196 615
		Total	61,814				68,649				63,080				62,811
	Registered voters Percentage of votes polle		1.48.959				1.39.959				1,24,267				1,23,941
	to registered voters		(41.49%)				(49.05%).				(50.76%)				50.68%)

	1997				1993				1990				1988		
SI.	Names of contesting cand with party affiliation		Votes polled	SI.			Votes polled	SL No:	Names of contesting cand with party affiliation		Votes polled	Sl. No.	Names of contesting cardic with party affiliation	lates	Votex polled
	PP-97 Gujrat-VII				PP-97 Gujrat-VII				PP-97 Gujrat-VII				PP-97 Gujrat-VII		
L.	Ch. Sajjad Ahmad Advocate	IND	281	£	Ch. Arshad Mehmood	IND	345	ij,	MIAN TARIQ MAHMOOD	m	41,851	1.	Mr. Muhammad Aslam	IND	1,456
	Ch. Irfan Saleem of Nindowal	IND	152	2.	Ch. Abdullah Safdar	IND	82	2.	Mian Muhammad Afzal Hayat	PDA	30,517	2.	Mr. Muhammad Afzaal Bhatti	IND	1.36
3.	Ch. Muhammad Ashraf Bashana	IND	278	3:	Ch. Ghulam Sarwar	PML	(N) 13,650	3.	Mr. Nausherwan Aslam	IND	3.263	3.	Mian Amjad Mehmood	IND	1.539
	Ch. Muhammad Akram	PPP	6,676	4.	Ch. Muhammad Aslam	PIF	6,389	4,	Mr. Muhammad Razzaq	IND	1.559	4.	MIAN TARIQ MEHMOOD	Ш	33.71
	Lt, Col. (Retd.) Muhammad Asghar	IND	857	5.	Mian Ajmad Mehmood	IND	552	5.	Ch. Muhammad Aslam	IND	1.528	5.	Mian Muhammad Afza) Hayat	ppp	33.25
	Mian Amjad Mahmood	IND	149	6.	Mian Tariq Mehmood	IND	21,803	6.	Mian Muhammad Aslam	IND	372				
7.	MIAN TARIQ MAHMOOD	PML N)	35,219	7.	MIAN MUHAMMAD AFZAL HAYAT	PPP	36,127	7.	Hayat	IND	147				
	Mian Muhmmad Aslam	IND	309	8.	Mr. Nacem Aslam Choudhary	IND	53		Mian Amjad Mahmood	IND	74				
	Mian Muhammad Asghar Hayat	IND	893						Mr. Muhammad Abdullah	IND	64				
0.	Mian Muhammad Amjad Hayat	IND	22,754					10.	Mr. Arshad Mahmood Khan	IND	56				
1.	Mr. Nausherwan Aslam	PTI	1,440								3				
		Valid Rejected	69,008 1 2,227				79,001 701				79,431 634				71,3
		Total	71,235				79,702				80,065				72,20
	Registered voters		1,59,496				1,53,446				1.47.310	12			1,47,20
	Percentage of votes polle to registered voters		(44.66%)				(51,94%)				(54,35%)				(49,079

	1997				1993				1990				1988		
SI. No.	Names of contesting cand with party affiliation		Votes polled	Si. No.			Votes polled	SI. No.	Names of contesting can with party affiliatio		Votes polled	-SI. No.	Names of contesting candi with party affiliation	dates	Votes
	PP-98 Mandi Bahauddin-I				PP-98 Mandi Bahauddin-l	į.			PP-98 Gujrat-VIII				PP-98 Gujrat-VIII		
£	Mr. Ahmad Yar Gondal	PTI	4,472	l <sub>e</sub>	Mr. Tehreem Abbas alias Ali Shah	IND	9,936	J.	MIAN WAHEED-UD- DIN	m	42,930	l.	Ch. Muhammad Aslam	PPP	28,541
2.	Ch. Saeed Ashraf Warraich	IND	3,600	2.	Ch, Zulfiqar Mehmood	PML	(N) 25,091	2.	Ch. Muhammad Aslam	PDA	29,845	2.	Ch. Muhammad Akram Gondal	IND	474
3.	Ch. Ghulam Rasool Advocate	IND	2,974	3.	CH. MUHAMMAD ASLAM S/o KHUDA BAKHISH	PPP	33,924	3.	Mr. Feroz	IND	1,453	3.	Haji Muhammad Feroze	IND	1,467
4.	Ch. Muhamma Aslam	PPP	17,423	4.	Ch. Muhammad Aslam S/o Mehmood Khan	IND	1,235	4.	Haji Abdul Majid	PAT	451	4.	Mr. Sajid Nadeem Shafi	PAT	12,922
5.	Hakeem Khawaja Abdul Qayyum	JUI (F)	130	5.	Mr. Muhammad Zulgarnain Sahi	PIF	6,896	5.	Mr. Nazir Ali	IND	450	5.	MIAN WAHEED-UD- DIN	Ш	28,939
6.	Dewan Shamim Akhtar	IND	227	6.	Mr. Muhammad Shahzad Anjum	IND	355	6.	Mr. Muhammad Nazir	IND	420		PS 11.		
7.	DEWAN MUSHTAQ AHMAD	PML (N	38,261	7.	Maj. (Rettl.) Sher Muhammad	IND	453	7.	Mr. Muhammad Ashraf	IND	91	×			
8.	Allama Syed Zubair Shah	PPP (ZAB)	545	7.	Mr. Nacem Ullah Qureshi	IND	163	8.	Mr. Sajid Nadeem Shafi (Retired)	IND	50				
9.	Mr. Muhammab Abbas Gondal	IND	444												
10.	Mr. Munir Ahmad Chaudhary	PPP (SB	) 141												
		Valid Rejected	68,217 1,549				78,053 527				75,690 526				72,343 688
		Total	69,766				78,580			-	76.216				73,031
	Language of the second	- FORM										_			0.00
	Registered voters Percentage of votes polled		1,71,222				1,67,515				1,62,899				1.62.603 44.91%)
	to registered voters		(40),74%)				(46.91%)				(46,79%)				4

-	1997				1993				1990				1988		
II.	Names of contesting cand with party affiliation		Votes	SI.			Votes polled	SI.	Names of contesting canc with party affiliation		Votes polled	SI. No.	Names of contesting candi with party affiliation		Votes polled
	PP-99 Mandi Bahauddin-I				PP-99 Mandi Bahauddin-I	1			PP-99 Gujrat-IX				PP-99 Gujrat-IX		
×	Mr. Ahmad Faraz Mangat	IND	13,751	11.	Mr. Ahmed Faraz Khan	PML	(N) 20,420	1.	PIR MUHAMMAD YAOUB SHAH	IJI	27,594	h	Mr. Ahmad Fraz Khan	IND	6.331
	Mr. Pervaiz Iqbal Tarar	IND	3,008	2.	Mr. Sarfraz Ahmed Lukk	PIF	2,774	2.	Ch. Ghulam Rasul, Advocate	PDA	16,238	2.	Mr. Ikramullah	IND	5.346
	PEER SYED MUHAMMAI		24.853	3.	Mr. Saee Muhammad	IND	1,112	3.	Mr. Muhammad Tariq	JUP (Noon	12,599 mi)	3.	Mr. Bahadar Khan (Retd)	IND	471
	BINYAMIN RIZVI Ch. Safdar Iqbal Mangat	(N) IND	184	4.	Mr. Faiz Ahmed	UM	1.245	4.	Mr. Manzoor Hussain Tarrar	PAT	866	4.	Pir Muliammad Yaqoob Shah	JASP	15,047
	Haji Nazar Muhammad Butt	IND	172	5.	MR. MUHAMMAD TARIO TARRAR	PPP	35,376	5.	Mr. Saec Muhammad	IND	731	5.	Mr. Javed Akhar	111	8,438
	Mr. Saifullah	PDP IND	223 348		IARIQ IARRAR			6.	Dr. Khalid Chohan Mr. Imtiaz Hussain	IND	600 236	7.	Ch. Amanullah Lak CH. MUNAWAR HUSSAIN TARAR	NPP(K	17,525
	Mr. Muhammad Shabbir Hussain Mr. Muhammad Tariq	PPP	14,678					8.	Mr. Nazar Muhammad	IND	182	8.	Dr. Muhammad Khalid Chohan	IND	361
	Tarar Mr. Muhammad Arif	PTI	439					9.	Mr. Muhammad Bashir Saithi	IND	87	9,	Rana Muhammad Gulzar	IND	4,189
	Gondal Advocate Maher Ashfaq Ahmad	JUI (F)	837						Janus			10.	Mr. Manzoor Hussain Tarar	PAI	61
	Lak Mian Zafar Iqbal Chadhar	IND	93								200 Sec.				60,721
		Valid Rejected	58.586				60,927 400				59.133 435				49
		Total	60,007				61.327				59,568				61,220
		430-01	1,51,753				1,48,766				1,44,371				1,44,26
	Registered voters Percentage of votes polle to registered voters		(39,54%)				(41,22%)				(41.26%)	e.			(42,449

	TANK.									3/6		_	ne-		
	1997				1993				1990				1988		
SI. No.	Names of contesting cand with party affiliation		Votes polled	SI. No.	Names of contesting cand with party affiliation		Votes polled	SI. No.			Votes polled	SI. No.	Names of contesting candid with party affiliation	ates	Votes polled
	PP-100 Mandi Bahauddin	-ш			PP-100 Mandi Bahauddin	-111			PP-100 Gujrat-X				PP-100 Gujrat-X		
	Brig (R) Raja Khurshid Ahmad	PTI	332	1.	Mr. Bati Khan	IND	529	1.	MR. MUHAMMAD AFZAL CHANN	IJì	28,794	t	Mr. Saleem Mukhtar	IND	537
2.	Ch. Ahmad Yar Gondal	IND	309	2.	Ch. Muhammad Ali Warriach	PIF	1,057	2.	Ch. Muhammud Irshad	PAT	10,330	2,	Mr. Mohammad Ahsan	IND	3,258
	CH. SULTAN MEHMOOD GONDAL	PML(N	25,346	3.	HAJI MUHAMMAD AFZAL CHANN	PPP	26,090	3.	Mr. Muhammad Hayat	PDA	9,491	3.	MR. MUHAMMAD AFZAL	IJI IND	21,360 3#n
	Haji Muhammad Afzal Chan	PPP	17,678	4.	Mr. Liaqut Khan		V) 24,256	4.	Mr. Lal Khan	IND	329	4.	Mr Muhammad Hayat Mr. Muhammad Nawaz	PPP	18,006
	vir. Umar Hayat Lalika	IND	2,953	5.	Mr. Muhammad Tariq Puri	IND.	812	-5,	Mr. Liagat Khan	IND	132	90	Mr. Munamman Pawaz	1313	LOWER
	vir. Liaqut Khan	IND	216	6.	Mr. Muhammad Nawaz Gondal	IND	78								
7.	Mr. Muhammad Tariq Poori	IND	64												
		Valid Rejected	46,898 1 1,018				52,822 445				49,076 313		-		43,431
		Total	47,916				53,267				49,389				43.831
	Registered voters		1,30,671	_			1,28,542				1,22,430				1,22,341
	Percentage of votes polled to registered voters		(36,66%)				(41.44%)				(40.34%)			(	35.83%

	1997				1993				1990				1988		
SI.	Names of contesting canc with party affiliation		Votes polled	SI.	Names of contesting candi with party alfiliation		Votes rolled	SI.	Names of contesting car with party affiliation		Votes polled	SI. No.	Names of contesting candid with party affiliation	ntes	Votes polled
	P-101 Mandi Bahauddin	-IV			PP-101 Mandi Bahauddin-	IV			PP-101 Gujrat-XI				PP-101 Gujrat-XI		
1. C 2. C 3. C 4. C 8. S 5. C 6. M	h. Ikram Ullah Ranjha h. Ahmad Yar Gondal h. Altaf Ahmad Ranjha H. IMTIAZ AHMAD ANJHA h. Shafqat Mehmood londal fr. Muhammad Tariq oori fr. Munawar Iqhal Gondal	PML(J) (Chatte) IND IND PML(N) PTI IND	7,368 602 8,720 17,463 779 6,082	1. 2. 3. 4.	MR. AHMAD YAR GONDAL Mr. Iliaf Ahmed Mr. Javed Iqbal Ch. Ikramullah Ranjah Mr. Muhammaf Arif Gondal	PML(N) IND MDM PML(J) IND	14,832 12,946 2,300 12,548 185	5. 6.	CH. IKRAM ULLAH RANJAH Mr. Alimad Yar Mr. Altaf Ahmad Ranjha Mr. Munawar Iqbal Maj. (Reid.) Muhammad Nawaz Mr. Muhammad Sharif Mr. Muhammad Ashraf	IJI IND PDA IND IND IND IND	14,072 10,999 10,278 5,422 826 423	2.	Mr. Ahmad Yar Mr. ALTAF AHMAD Haji Noor Muhammad Mr. Zafar Hayat	PPP IND IND	14,582 15,720 3,489 2,240
8. W	dvocate Varrant Officer (R)  Auhammad Sher Gondal	IND	425												
		Valid Rejected	43,020 1 1,035				42,811 354				42,359 310				36.0
		Total	44,055				43,165				42,669	7			36,45
	E - E		1,17,170				1.15,781				1,10,375				1,10,33
P	tegistered voters rereentage of votes polled o registered voters		(37.59%)				(37.28%)				(38.66%)				(33,04%

	1997				1993				1990		0		1988		
SI. No.	Names of contesting candi with party affiliation		Votes polled	SI. No.	Names of contesting can with party affiliation		Votes polled	SI. No.	Names of contesting cand- with party affiliation		Votes polled	SI. No.	Names of contesting candida with party affiliation	tes	Votes
	PP-102 Sialkot-I				PP-102 Sialkot-I		P	P-102	Sialkot-l				PP-102 Sialkot-I		
Ė	MR. IJAZ AHMAD SHEIKH	PML(N)	26,686	1.,	Mr. Arshad Mahmood Bagoo, Advocate	PIF	5,763	J.	MR. IJAZ AHMAD SHEIKI	H III	29,049	=1,-	MR. EJAZ AHMAD SHEIKH	IJĮ	24.27
2.	Mr. Khalid Hussain Mughal	IND	70	2.	MR. DAZ AHMED SHEIKH	PML(N)	28,454	2.	Mr. Muhammad Sajjad Dar	PDA	10,007	2.	Haji Muhammad Akram Khan	IND	13,488
3.	Mr. Muhammad Amjad Latif	PTI	1,475	3.	Mr. Muhammad Ashraf	IND	203	3,	Ch. Sarfraz Ahmad	PAT	311	3.	Sahibzada Fayyaz-ul-Hassan	IND	286
4.	Mr. Mazhar Ali Shubbir	PPP	5,067	4.	Mr. Muhammad Yousaf Kh	ilji PPP	11,056	4, 5.	Mr. Muhammad Akbar Sufi Mirza Chiragh Din	IND	93 71	4. 5. 6. 7.	Mr. Talaat Mahmood Jaffery Mr. Abdul Salam Butt Mr. Fazal Elahi Shakeel (Retired Mr. Muhammad Azam Khan	PPP IND IND PAI	8,448 110 399
												8.	Lodhi Mr. Muhammad Yousaf (Retired)	) IND	6.
		Valid Rejected	33,298 558				45,476 474		-		39,531 211				47,314 587
		Total	33,856				45,950				39.742				47,90
	Registered voters		1,01,141				98,753				93.747		All .		92,52
	Percentage of votes polle to registered voters	9	(33,47%)			(	46.53%)				(42.39%)		1	)	51.77%

_	2000			-	1993				1990				1988		
Si			Votes polled	SI. No.	Names of contesting cand		Votes polled	SI. No.	Names of contesting candio with party affiliation		Votes polled	SL No.	Names of contesting candidate with party affiliation		Votes polled
No	with party attitudes.	-	promise.	2000	PP-103 Sialkot-II				PP-103 Sialkot-II				PP-103 Sinlkot-II		
	PP-103 Sialkot-II				Pr-103 Stantoett				CHAUDHRY AKHTAR ALI	THE	31.826	1	Mr. Idrees Ahmad Bajwa	Ш	15,044
1	Ch. Irshad Akhtar	IND	326	1.	Professor Muhammad	PIF	830	E-	CHAUDHRI AKITAKALI	1 121				DID	3,522
27		PDP	84	2	Amin Javaid Hakim Muhammad Tufail	IND	353	2.	Khawaja Muhammad Yousal'	PDA	15,016	2.	Mr. Arshad Mahmood	IND	3,344
2.	Ch. Muhammad Safdar Advocate	PDP	274	400		m 11 (1)	6.22.60	3.	Sh. Allah Ditta Sethi	IND	1,300	3,	Mr. Bashir Ahmad	IND	4,432
3.	Hakeem Muhammad Tufail	PPP(SB)	253	3.	KH. MUHAMMAD MANSHA ULLAH	PML(r	34,941	,1,			17		Ch. Muhammad Akram	IND	2.350
(41	KHAWAJA MUHAMMAD	PMI (N)	36,487	4.	Mirza Sikandar Baig	UM	627	4.	Kh. Shaukat Ali Rathore	PML(Q	640	4.	Ch. Munammad Akram	810,90	
4.	MANSHAULLAH	1.14125.49				PPP	27,334	5.	Mr. Muhammad Bashir	IND	553	5.	Ch. Muhammad Safdar	PDP	4,986
-	Rana Abdul Hameed Khan	IND	105	5.	Mian Ali Hussain	PER.	274359	6.	Mr. Muhammad Islam	PAT	470	6.		IND	
2.	Mr. Abdul Ghaffar Khan	IND	164					7.	Mr. Abdul Qadir	IND	353	7.	KH. MUHAMMAD YOUSAF	PPP	21,078
Đ,	Mr. Fasceh-ud-Din	MHITI	92						Hafiz Sarfraz Ahmad	JUP	135	8.	Mr. Atta Miran	PAI	1,548
7.		PMI	190					8.	Haliz Sariiaz Ainnag	(Noora					
8.	Mr. Muhammad Arshad Chaudhry	1.1914						9.	Mr. Muhammad Nawaz	IND	90	9	Mr. Muhammad Idrees Butt	IND	49
9.	Mr. Muhammad Nawaz	PTI	1,363							****	75	10.	Mr. Nazir Ahmad	IND	91
	Ghuman	Card Andrews	11,586					10.	Mr. Ashiq Hussain	IND	63	0,11	Wit. Pearly remines		
10.	Mian Ali Hussain	ppp	11,390					М.	Rana Farhat Ali	IND					
								12.	Professor Amin Javed	IND	46				
								13.	Mr. Nasir Ali	IND	28	i.			
							64,085				50,595				56,15
		Valid	50,650				555				409	) -			-41
		Rejecte	d 836								2000	_			56,57
		Total	51,486				64,640	É			51,004	E		_	
		337441		-		-	1,26,495	;			1,16,013	3			1,15,70
	Registered voters		1,30,430				1400117500				(43.96%	ý.			(48.90)
	Percentage of votes polled to registered voters		(39,47%)				(51.10%)	)			(45.90%	1		-	

	1997				1993				1990				1988		
SI. No.	Names of contesting can with party affiliation		Votes polled	SI. No.	Names of contesting can with party affiliation		Votes polled	SI. No.	Names of contesting cand with party affiliation		Votes polled	SI.		ates	Votes
	PP-104 Sialkot-III				PP-104 Sialkot-III				PP-104 Sialkot-III				PP-104 Sialkot-III		
L.	MR. IDREES AHMAD BAJWA	PML(N)	36,538	l <sub>e</sub>	CH. KHUSH AKHTAR SUBHANI	PML(J	39,579	ī.	MR. KHUSH AKHTAR SUBHANI	ш	42,960	1.	CH. AKHTAR ALI	ш	29,995
2. 3.	Ch. Ahmad Din Ch. Akhtar Ali	IND PML(J) (Chatha)	456 21,679		Ch, Muhammad Aslam Mr. Salim Khun Chechi	PML(N PIF	(i) 27,463 702		Mr. Idrees Bajwa	PDA IND	18,812 379	2. 3.	Ch. Siraj Din Ch. Abdul Sattar	IND IND	339
Į.	Ch. Asghar Ali Deo	PTI	1.170					4. 5. 6. 7.	Sufi Manzoor Hussain Mr. Salcem Khan (Retired) Mr. Muhammad Anwar Sh. Allah Ditta Sethi	PAT IND IND IND	333 145 48 19		Ch. Wazir Ali Mr. Faiz Ahmad Mr. Mohammad Sarfraz Bhalli	IND PA1 PPP	5.939 945 22.784
		Valid Rejected	59.843 1,165				67,744 478				62,696 360				61,193
		Total	61.008				68.222				63,056				62,191
	Registered voters Percentage of votes polled		1.31.152				1,28,257				1,21,908				1,21,840
	to registered voters	. (	46.51%)				(53.19%)				(51.72%)			7	51,04%)

S			Votes polled	SI.			polled	SI. No.	Names of contesting candi with party affiliation		Votes polled	No.	Names of contesting candida with party affiliation		Votes polled
	PP-105 Sinlkot-IV				PP-105 Sinlkot-IV				PP-105 Sinlkot-IV				PP-105 Sialkot-IV		
	Mr. Asad Faiz	PPP(SB)	145	l.	Chaudhry Muhammad Aslam Ghuman	IND	38	Í,	RANA SHAMIM AHMED KHAN	Ш	39,786	1.	Mr. Pervaiz Akhtar	IND	375
	Mr. Khalid Parvez Ch.	WP	44	2.	Chaudhry Muhammad Yousal	IND	364	2	Mr. Ijaz Hussain	PDA	15,134	2.	RANA SHAMIM AHMAD	131	31,001
	Mr. Khalid Mahmood Shah	NPP	1,869	3.	Mr. Khalid Parvaiz	IND	66	3.	Rana Abdullah Khan	PPI (MHK)	2.286	3.	Sayeda Sajida Nayyar Abdi	IND	5,805
	MR. KHURSHID AHMAD SOOFI	PML(N)	36,209	4.	Rana Parvaiz Hayat Khan	PIF	638	4.	Mr. Muhammad Javaid	IND	902	4.	Mr. Tariq Mahmood	PAL	1.121
	Mr. Khush Akhtar Subhani	IND	268	5.	RANA SHAMIM AHMED KHAN	PPP	33,829	5.	Ch. Ahmed Din	PAT	351	5:	Mr. Abdul Rehman (Retired)	PDP	310
	Mr. Salim Safdar alias Mithu Khan	IND	27	6.	Mr. Shahzad Iqbal Khan	IND	73	6.	Ch. Muhammad Sarwar	IND	196	6.	Malik Pervaiz Iqbal (Retired)	IND	783
	Sayyedah Kausar Sultana	IND	93	7.	Mr. Ghulam Farooq	IND	270	7.:		IND	188	7.	Malik Muhammad Khaliq	bbb.	20,164
	Mr. Shahzad Iqhal Khan	IND	5.566	8.	Mr. Muhammad Ijaz Bhatti	IND	125	8.	Mr. Nazir Ahmed Awan	IND	65				
	Mr. Muhammad Ashraf Awan	PTI	1.051	9.	Malik Awais Ahmad Bhatti	PML(	N) 31,932								
	Mr. Muhammad Sharif Bhatti	IND	276	10.	Malik Nazir Ahmad Awan	IND	719								
	Malik Awais Ahmad Awan	IND	296												
	Malik Muhammad Islam	PPP	11,494												
	Major (R)Ghulam Rasool Awan	IND	38												
		Valid	57,376				68,054				58,908				59.35
		Rejected					603				393				74
		Total	58,969				68,657				59,301				60,10
	Registered voters		1.34.235				1,30,198				1,24,189				1,24,17
	Percentage of votes polled to registered voters	(	43.92%)				(52.73%)				(47.75%)				(48,439

10.

11. 12. 13.

	1997				1993				1990				1988		
SI. No.	. Names of contesting cano with party affiliation		Votes polled	Si. No.			Votes polled	SI. No.	Names of contesting cand with party affiliation		Votes polled	SI. No.	Names of contesting candida with party affiliation	ites	Votes polled
	PP-106 Sialkot-V				PP-106 Sialkot-V				PP-106 Sialkot-V			Т	PP-106 Sialkot-V		
1.	Mr. Idrees Ahmed Sheikh	PTI	30	) 1.	Ch. Zulfiqar Ahmad	PML	(N) 30,788	1.	CH. AKHTAR ALI	IJ	44,096	i.	MR, JAVED MEHMOOD	101	15,984
2.	Ch. Jang Shair	IND	4,77	3 2.	Rana Muhammad Idrees	IND	138		Dr. Mahfooz Ahmad Cheema	PDA	14,128	2,	GHUMAN Ch. Saced Ahmad Cheema	(F) IND	1,487
3.	Ch, Muhammad Khan Cheema	UNA	32	7 3.	MR. SAIF ULLAH CHEEMA	PPP	30,864		Mr. Mukhtar Ahmad	$P_{\rm L}PP$	859	3.	Ch. Muhammad Hanif	IND	2,105
4.	CH. MUHAMMAD AZEEM GHUMMAN	PML(N)	33,71	2 4.	Sheikh Lutaf Ullah	IND	101	4.	Rana Nisar Ahmad	PAT	477	4.	Ch. Muhammad Alam (Retired)	PQM/	A 57
5.	Ch. Waseem Ahmed Advocate	IND	38	5.	Mr. Muhammad Sarfraz Ahmed Cheema	PIF	9(8)		Pirzada Syed Saced Ahmed Shah	IND	375	5.	Ch. Muhammad Malik Ghuman	ppp	3,291
6.	Mr. Saif Ullah Cheema	Л	72	4 6.	Mirza Muhammad Abhas Baig	IND	276	6.	Ch. Zulfiqar Ahmad	IND	299	6.	Rana Muhammad Idrees	IND	5,627
	Mr. Azmat Ullah Cheema Mr. Liaqat Ali Ghumman	SNP PPP	13, 16,35					7.	Sh. Allah Ditta Sethi	PML(Q	296	8. 9. 10. 11. 12. 13.	Rana Nisar Ahmad Syed Iqhal Ahmad Syed Muhammad Ehsan Ali Subedar Allah Rakha Mr. Fazal Karim alias Fazal Elahi Butt Mr. Muhammad Iqhal Mr. Muntaz Ahmad Khan (Retired) Mr. Nawah Khan	IND IND IND IND IND IND	3,133 12,914 5,289 1,292 44 3,639 182 1,890
		Valid	56,72				63,067				60,530	Τ		П	56,934
		Rejected Total	57,78			_	515	-		_	320 60,580				57.542
	Registered voters		1,28,15				1,23,781				1.18.526	H			.18,509
	Percentage of votes polled to registered voters		(45.08%				(51.37%)			1	(51,34%)				(8.55%)
													1988		
	1997			*****	1993	2000	Viene		SI. Names of contesting co	-414	Votes	S		litter	Votes
	St. Names of contestit No. with party aft			lled	St. Names of contestion No. with party af		tes Votes polled		St. Names of contesting co No. with party affiliar		polled	N		mes	polled
	PP-107 Sialkot-VI				PP-107 Stalkot-VI				PP-107 Sialkot-VI				PP-107 Sialkot-VI		
	Ch. Sadaqat Ali     Mr. Shabbir Ahmad Ni     Mr. Zafar Iqbal Quresh     Mr. Zafar Iqbal Quresh     Mr. Zahoor Ellahi Butt     Qari Zulfiqar Ali     MR. MUHAMMAD     ASHFAQ WHYNE alie BHOLI BUTT	PM (Ch PM)	D L(J) atha)		Ch. Shahnawaz Gora     CH. SADAQAT ALI     Mr. Abdul Hafiz Akm     Mr. Asmat Ali     Mr. Muhammad Asla Ghuman     Mr. Muhammad Ashf Wayn	nal II	ND 18	42 13 86 85	CH, SADAQAT ALI     Mr. Ejaz Ahmad Cheema     Mr. Abdul Hafiz Akmal     Pirzada Syed Saeed Ahm     Shah     Mr. Muhammad Yousaf     Cheema	IND	(Q) 80	0 2	. Mr. Ijaz Ahmad Cheema . CH. SADAQAT ALI b. Mr. Abdul Hafiz Akmal l. Mr. Muhammad Nazir Mugha	PPF IJI INI INI PA	28,882
	<ol> <li>Mr. Muhammad Younge Khan.</li> </ol>	s UN	A	347											

65,341 609

65,950

1,16,445

(56.64%)

Valid 53,190 Rejected 1,423

54,613

1,21,446

(44.96%)

Total

Registered voters Percentage of votes polled to registered voters – 285

59,271 589

59,860

1,09,846

(54.49%)

62,480 361

62,841

1,10,150

(57.05%)

	1997				5007										
- 01					1993				1990				1988		
No.	Names of contesting can with party affiliation		Votes polled	SI. No.			Votes polled	Si No.			Votes polled	SI.		lates	Votes
	PP-110 Sialkot-cum-Narov	wal-I			PP-110 Sialkot-cum-Narow	al-I			PP-110 Sialkot-IX				PP-110 Sialkot-IX		Trans.
1,	Ch. Khalid Mehmood Bajwi	IND	2,940	L	Hafiz Muhammad Tahir Aslam	PIF	2,002	E.	MR. MUHAMMAD	ш	26,368	f.	Mr. Aftab Ahmad Khan	IND	18
2.	Rana Muhammad Shafique Khan Pasruri	IND	145	2.	Rana Muhammad Shafiq Khan Pasruri	IND	73	2.	NASEER KHAN Syed Kaleem Abbas	PDA	10,681		MR. AMAN ULLAH	PPP	12,261
	Mr. Sarwar Javed Bajwa	IND	105	3.	SYED AKHTAR HUSSAIN RIZVI	PML(N)	25,224	3,	Mr. Fazal Elahi Sethi	PML(Q)	9,089	3.	Mr. Rafiq Ahmad Bajwa	PDP	855
	SYED AKHTAR HUSSAIN RIZVI Syed Ali Imran Rizvi	2000			Syed Murrawat Ali Sherazi	IND	1,460	4.	Rana Muhammad Shafique Khan Pasruri	JAH	7,889	4,	Mr. Sajjad Hussain	PAI	3,311
6. 7.	Sheikh Fazal Elahi Sethi Mr. Muhammad Nasir Khan	IND PPP IND	348 9,433 7,056	6.	Sheikh Fazal Elahi Saithi Mr. Farooq Akbar Kahlun Mr. Muhammad Aslam Ch.	IND IND IND	9,449 1,767 41	6.	Mr. Muhammad Yousaf S. Akhtar Hussain Rizvi	PAT IND	1,875 272	6.	Syed Akhtar Hussain Rizvi Mr. Fazal Elahi	IJI IND	11,096
8.	Mr. Muhammad Waris Ansari	IND	98	8.	Mr. Muhammad Afzal Advocate	MDM	2,874	1-	Mr. Rafiq Ahmad Bajawa	IND	39	7. 8.	Mr. Muhammad Ashraf Kahlun Mr. Muhammad Shabbir	IND IND	963 177
				9.	Malik Aman Ullah	PPP	12,744					9.	Mr. Muhammad Shafiq Khan Pasruri	JAHP	4,102
			*									11.	Mr. Muhammad Mahmood Mr. Muhammad Naseer Khan	IND IND	180 175
												12.	Mr. Muhammad Younas Butt Makhdoom Abuzur Hasnain	IND	2,097
		Valid Rejected	46,288 1,185				55,634 882				56,213 320				48,438
		Total	47,473				56.516				56,533				479
	Registered voters Percentage of votes polled		1,22,406			1,	18,194			1	.10,940	-	A III		48,917
	to registered voters		38,78%)			(4	7.82%)				60.96%)				4.11%)

	1997				1993				1990				1988		
N	<ol> <li>Names of contesting car</li> <li>with party affiliation</li> </ol>		Votes polled	SI No			Votes polled	SI. No.	Names of contesting cand with party affiliation		Votes polled	SI. No.	Names of contesting candid with party affiliation		Votes
	PP-III Stalkot-cum-Naro	wal-II			PP-111 Sialkot-cum-Naro	wal-II			PP-111 Sialkot-X				PP-II1 Sialkot-X		
Ŀ	Thakar Nusrat Hameed	PDP	827	1.	CH, GHULAM AHMED KHAN	PML(N	30,484	Ĩ,	CH, GHULAM AHMAD KHAN	DI .	44.010	1.	Mr. Bashir Ahmed	IND	372
2.	CH. GHULAM AHMED KHAN	PML(N)	29,479	2.	Syed Mujtaha Hayder Sherazi	PPP	21,797	2.	Malik Nazar Abbas	PDA	12,605	2,	Thakur Nusrat Hameed	PDP	6.838
	Mr. Zulfigar Ali	PTI	1,005		350000000			3.	Thaker Nusrat Hameed	PDP	932	3	Mr. Jamil Ahmed Chaudhry	IND	54
	Syed Kalim Abbas Sherazi-	PPP	12,124						Sved Saecd-ul-Hassan	PML(Q)		- 4.		PNDA	
									Mr. Muhammad Asghar Bhatti	IND	138	5.	Ch. Muhammad Aslam	PAI	1,00
								6.	Mr. Magsood Ahmed	IND	95	6.	Syed Faiz-ul-Hassan	IND	6.08
									Mr. Mansoor Sarwar Khan Khan (Retired)	IND	34		Syed Mukhtar-ul-Hassan (Retored)	IND	74
												8.	Mr. Ghulam Ahmed Khan	IND	7.01
												9.	Mr. Ghulam Mustal'a Khan	IND	3.02
												10.	Mr. Gulzar Hussain Shah	NPP(I	K) 41
												11,	MR. MUJTABA HAIDER SHEERAZI	ppp	11,82
												12.	Mr. Muhammad Jamil	1.11	2.90
												13.	Mr. Muhammad Sadique	IND	73
													Mr. Maqsood Ahmed	IND	5.91
		_										15.	Malik Nazzir Ali Awan	IND	1.11
		Valid	43,435				52,281				58,458				48,75
		Rejected	1.153				510				305				54
		Total	44.588				52.791				58,763				49,33
	Registered voters Percentage of votes polled	3	1,26,276				1.23,9(x)			1	1,17,392				1.17.47
	to registered voters	(0	36.10%)			.(	42.61%)				(50.06%)			1 6	42.009

	1997				1993				1990				1988		
SI. No.	Names of contesting cand with party affiliation		Votes polled	SI.			Votes polled	Sl. No.	Names of contesting cand with party affiliation		Votes polled	SI.			Votes polled
	PP-112 Narowal-1				PP-112 Narowal-I				PP-112 Sialkot-XI				PP-112 Sialkot-X1		
I.	Ch, Hamid Ali Khan	PII	922	Į.	Mr. Ibn-e-Saced	PPP	21,307	1.	SAHIBZADA SYED MAZHAR-UL-HASSAN ALIAS CHAN PIR	IJŢ	32,955	l.	Haji Muhammad Jamil	IND	9,144
2.	Ch. Shafat Ahmad Khan	IND	556	2.	Khan Abdul Qayyum Khan Bostani	IND	117	2.	Mr. Anwar Ali Butt	PDA	10,883	2.	Mr. Saced Ahmad Butt	IND	209
3.	Ch. Muhammad Younas Bajwa	IND	119	3.	Rana Muhammad Abdullah	IND	197	3.	Mr. Taufique-ul-Zaman Butt	PAT	383	3.	SAHIBZADA SYED MAZHAR-UL-HASSAN ALIAS CHAN PIR	131	20,441
4,	Ch. Mansoor Ahmad Basra Advocate	PPP	13,636	4,	Mr. Mahbooh Alam Khan	IND	83.					4.	Mr. Abdul Hamid Khan	NPP (K)	1.695
5.	MIAN ABOUL HAMEED	PML(N)	27,750	5.	MIAN ABDUL HAMEED	PML(	N) 28,879					5.	Mr. Muhammad Akram J.D.	PPP	13,626
		Valid Rejected	42,983 823				50,583 296				44,221 160				45,115 344
		Total	43,806				50,879				44,381				45,459
	Registered voters		1,12,383				1,09,093				1,00,725				1,00,734
	Percentage of votes polled to registered voters		(38.97%)				(46,64%)				(44.06%)				45.13%)

					1993				1990				1988		
SI,	Names of contesting cand with party affiliation	TREETINGS.	Votes polled	SI. No.	Names of contesting candid with party affiliation	lates	Votes polled	Si. No.	Names of contesting cand with party affiliation		Votes polled	SI- No.	Names of contesting candidates with party affiliation		Votes offed
No.	with party accounted				PP-113 Narowal-II				PP-113 Sialkot-XII				PP-113 Sialkot-XII		
P	PP-113 Narowal-II				56-112 Jantown-11				ALC: NAME OF THE PARTY OF THE P	500	200 0200	4	Mr. Ehsan Qudeer	ppp	6.351
		INTO	264	j.	Mr. Iftikhar Ahmad Taj	IND	120	1.	MIAN NAWAZ SHARIF	III	39,838 7,004			IND	1,596
	dr. Ibn-e-Saced	PML(N)		2.	Mr. Iliaf Ahmad Khan	PIF	1.761	2	Mr. Arif Khan	PDA	F-3.8344	f50	ivii. Ikuma zamino	****	
	The Land of the Land	LIMITA(S)	1.407/91/2017		WWW.			227	as an experience	IND	805	- 3	Ch. Abdul Majid	IND	10
	HAN ved Muhammad Imran	PTI	689	3.	MR. UMANULLAH KHAN	PML(N	12.137	3.	Mr. Shakeel Akhtar	11412	45544	-			
	berazi	4. 2.4.							Ch. Muhammad Riaz	PAT	455	4	Ch. Ghulam Ahmed	IND	46
31	fr. Gulzar Ahmad Advocate	IND	31	4.	Ch. Ikhlaq Ahmad Bhatti	IND	4,695	4.	Mr. Muhammad Yaqoob	IND	155	5.	Ch. Muhammad Munir	IND	1,44
		IND	56	5.	Ch. Muhammad Hanif Khan	IND	70	5.	Khan	.11.5.0	1,000	100			
	han				150 TO 15		120	6.	Mr. Nisar Ahmad Khan	IND	80	6.	Ch. Manzoor Ahmed Toor	IND	47
100	fr. Muhammad Ashraf	IND	357	6.	Haji Muhammad Ahbas Khan	IND	139	7.	Mr. Muhammad Akmal	IND	52	7.	Haji Hamid Maqsood	IND	90
	fr. Muhammad Shahbaz	IND	56	7.	Catali ratures in the catality	PPP	4,586	7	Latif Khan	MANAGE					
	han				Qureshi	1515	254		Latti Khait			8.	Haji Muhammad Irshad	IND	3,2
	fr. Muhammad Arif Khan	IND	731		Mr. Shams-ul-Din Gillani	IND	5,884					9.	Mr. Khalid Ali	IND	4.4
M		IND	577	9.	Mr. Arif Khan	IND	156					10.	Mr. Tariq Sultan	PAL	1,8
	Ir. Muhammad Yaqoob	IND	340	10.	Mr. Ahdul Rehman	HAD	1,30							100 - W.C	
	han				a half mental control processed	IND	4,157					11.	Mr. Arif Khan	IND	6.8
	Injor (Retd.) Tariq Zia	PPP	12,492	11.	Mr. Gulzar Ahmed	IND	79					12.		IND	1.8
				12.	Mr. Muhammad Aslam		54					13.	Mr. Muhammad Akbar	IND	2
				13.	Mr. Muhammad Shafiq Iqbal Wahla	HAD	57.4							4417	
				34343	Mr. Muhammad Nascer Khai	IND	7,895					14		IND	8.
				14.	Mr. Mukhtar Ahmad	IND	235					15		131	0.
				15.	ME, MIRRIAN ASSISTA	*****							KHAN	IND	
				16.	Maj. (Retd.) Tariq Zia	IND	8.294					16	Mr. Muhammad Yaqoob Khan	11315	
				10.	Chaudhary							120	Mr. Nazir Ahmed Bhatti	IND	
					Chadanay							17			(K) 3.
												18			A
												15	. Mr. Noor Addition	9,1,10	
				_			50,516				48,389	)			43
		Valid	41,930				348			2	99	)			
		Rejected	1,165				.1910	-			1494° (1484)				43
		Total	43.095				50,864				48,488	fi 			
			1,13,722	-			1.11,460	1			1,03,81	1			1,03
	Registered voters Percentage of votes polled						(45.63%	,			(46.71%	)			(42.5
	to registered voters		(37.89%)				(42,0,27)	۸							

_	1997				1993				1990			1988			
SL No.			Votes polled	SI. No.			Votes oolled	SI No				Sl. Names of contesting cano No. with party affiliation		Votes polled	
	PP-114 Narowai-III				PP-114 Narowal-III		ī	P-114	4 Sialkot-XIII			PP-114 Siałkot-XIII		3.00	
2 3. 4. 5. 6. 7. 8. 9.	Mr. Asghar Ali Ch. Mr. Ijaz Ahmad Ch. Mr. Bashir Ahmed (Retd.) Mr. Zulfiqar Ighai Mr. Abdul Majeed Mr. Farzand Ali Ch. Mr. Muhammad Tariq Anis Malik Naseer Ahmad Advocate MOLVI GHAYAS-UD-DIN Mr. Wagar Ahmad Ch. (Retired)	IND Valid Rejected Total	2.185 225 302 8.231 927 9,276 408 14,609 548		Mr. Asghar Ali Mr. Shabbir Ahmad Mr. Shoukat Ali Mr. Abdur Razzaq Mr. Abdul Ghafoor Mr. Atig-ur-Rehman Mr. Ali Hussain Zahid Mr. Muhammad Afzal MR. MUHAMMAD TARIQ ANEES Mr. Munzoor Ahmed Moulvi Ghias-ud-Din	IND IND	5,354 199 13,176 68 271 5,724 3,795 439 18,302 83 9,437 56,848 571 57,419 22,570 6,85%)	1. 2. 3. 4. 5. 6. 7. 8. 9.		S IND 17 PAT 4 PDA 3 IND IND IND PML(Q) PPI (MHK) IND IND	.327 .752 .641 .789 .574 .288 .237 .106 .112 .564 .676	Mr. Zahid Parvez Malik     Mr. Shaukat Ali     Mr. Abdul Razzaq     Mr. Adiq-ur-Rehman     Mr. Ghulam Mohi-ud-Din     Mr. Farooq Sultan     Mr. Muhammad Saddique     Ansari     Mr. MUHAMMAD TARIQ     ANEES     Mr. Naseer Ahmad Malik	INE PPP INE IND IND IND IND	7.022 7.022 7.2403 7.14.994 7.378 7.96 7.322 7.322	292
					1993				1990			1938			
SI	1997.  I. Names of contesting cand with party affiliation.		Votes polled	SI. No.	1993  Names of contesting candis with party affiliation		otes fled	SI.	1990  Names of contesting candid with party affiliation	nics Votes palled	SI. No.	Names of contesting candidate		Voics solled	COMPANY OF THE PARK OF THE PAR
St No.	l. Names of contesting cand with party affiliation			No.	Names of contesting candid			No.	Names of contesting candida			Names of contesting candidate			10000
1. 2. 3.	Names of contesting cand with party affiliation PP-115 Narowal-IV Ch, Muhammad Anwar Asif Mr. Saced-ul-Hassan Mr. MUSHTAQ AHMED Mian Muhammad Rashid	PTI IND PML(N)	226 991	No.  1. 2. 3. 4. 5. 6.	Names of contesting candic with party affiliation	PML(N) I IND IND IND MDM	2,827 215 4,748 620 347 15,835	No. 1 1. 1 2. 3. 4. 5.	Names of contesting candidwith party affiliation  PP-115 Sialkot-XIV  MIAN MUHAMMAD  RASHEED  Mr. Mushtaq Ahmad  Mr. Ahsan Iqbal  Mr. Rashim Ali  Mr. Arif Hussain	polled  JI 51.6  PDA 7.1  IND 4.2  IND 5  PAT 3	No.  78 1.  39 2.  79 3.  56 4.  25 5.  40 6.	Names of contesting candidate with party affiliation  PP-115 Sialkot-XIV  Mr. Ahsan Jubal  Mr. Rashim Ali  Mr. Rehmat Ali  Mr. Shah Din Malik  Mr. Muhammad Ilyas  MR. MUHAMMAD  RASHEED MIAN  Mr. Muhammad Tahir			The state of the s
1. 2. 3.	Names of contesting cand with party affiliation PP-115 Narowal-IV Ch, Muhammad Anwar Asif Mr. Saced-ul-Hassan MR. MUSHTAQ AHMED Mian Muhammad Rashid	PTI IND PML(N) PML(J) (Chathu)	226 991 28,437 15,989	No.  1. 2. 3. 4. 5. 6.	Names of contesting candis with party affiliation  PP-115 Narowal-IV  Mr. Hamid Ali  Mr. Rashim Ali  Mr. Muhammad Alzal  Mr. Muhammad Hanif  Mr. Muhammad Yasin  Me. Mushtaq Ahmed  MIAN MUHAMMAD	PML(N) I IND IND IND MDM IND	2,827 215 4,748 620 347 15.835 18,262	No. 1 1. 1 2. 3. 4. 5.	Names of contesting candidwith party affiliation  PP-115 Sialkot-XIV  MIAN MUHAMMAD  RASHEED  Mr. Mushtaq Ahmad  Mr. Ahsan Iqbal  Mr. Rashim Ali  Mr. Arif Hussain	polled  JI 51.6  PDA 7.1  IND 4.2  IND 5  PAT 1  IND 64.	No.  78 1.  39 2.  79 3.  56 4.  25 5.  40 6	Names of contesting candidate with party affiliation  PP-115 Sialkot-XIV  Mr. Ahsan-Japal  Mr. Rashim Ali Mr. Shah Din Malik Mr. Muhammad Ilyas MR. MUHAMMAD RASHEED MIAN Mr. Muhammad Tahir  Mr. Mushtaq Ahmad	IND PAI IND PPP IND III IND	409 L.896 2.985 9.061 633 15.870 3,228	
1. 2. 3.	Mames of contesting cand with party affiliation with party affiliation PP-115 Narowal-IV Ch, Muhammad Anwar Asif Mr. Saced-ul-Hassan MR. MUSHTAQ AHMED Mian Muhammad Rashid	PTI IND PML(N) PML(J) (Chathu)  Valid Rejected	226 991 28,437 15,989 45,643 2,013	No.  1. 2. 3. 4. 5. 6.	Names of contesting candis with party affiliation  PP-115 Narowal-IV  Mr. Hamid Ali  Mr. Rashim Ali  Mr. Muhammad Alzal  Mr. Muhammad Hanif  Mr. Muhammad Yasin  Me. Mushtaq Ahmed  MIAN MUHAMMAD	PML(N) I IND IND IND IND IND IND PML(J)	2,827 215 4,748 620 347 15.835 18,262	No. 1 1. 1 2. 3. 4. 5.	Names of contesting candidwith party affiliation  PP-115 Sialkot-XIV  MIAN MUHAMMAD  RASHEED  Mr. Mushtaq Ahmad  Mr. Ahsan Iqbal  Mr. Rashim Ali  Mr. Arif Hussain	polled  JI 51.6  PDA 7.1  IND 4.2  IND 5  PAT 1  IND 64.	No.  78 1.  39 2.  79 3.  56 4.  25 5.  40 6	Names of contesting candidate with party affiliation  PP-115 Sialkot-XIV  Mr. Ahsan-Japal  Mr. Rashim Ali Mr. Shah Din Malik Mr. Muhammad Ilyas MR. MUHAMMAD RASHEED MIAN Mr. Muhammad Tahir  Mr. Mushtaq Ahmad	IND PAI IND PPP IND III IND	400) 1,896 2,985 9,8061 633 15,870 3,228 10,978 2,462 47,522	293
No. 11 2. (3. 11 4. )	Names of contesting cand with party affiliation PP-115 Narowal-IV Ch, Muhammad Anwar Asif Mr. Saced-ul-Hassan MR. MUSHTAQ AHMED Mian Muhammad Rashid	PTI IND PML(N) PML(J) (Chathu)  Valid Rejected	226 991 28.437 15.989 45.643 2.013 47.656	No.  1. 2. 3. 4. 5. 6.	Names of contesting candis with party affiliation  PP-115 Narowal-IV  Mr. Hamid Ali  Mr. Rashim Ali  Mr. Muhammad Alzal  Mr. Muhammad Hanif  Mr. Muhammad Yasin  Me. Mushtaq Ahmed  MIAN MUHAMMAD	PML(N) I IND IND IND MDM IND IND PML(J)	2,827 215 4,748 620 347 15.835 18,262	No. 1 1. 1 2. 3. 4. 5.	Names of contesting candidwith party affiliation  PP-115 Sialkot-XIV  MIAN MUHAMMAD  RASHEED  Mr. Mushtaq Ahmad  Mr. Ahsan Iqbal  Mr. Rashim Ali  Mr. Arif Hussain	polled  JI 51.6  PDA 7.1  IND 4.2  IND 5  PAT 1  IND 64.	No.  78 1.  39 2.  79 3.  56 4.  225 5.  40 6  7 8  9  117  400  517	Names of contesting candidate with party affiliation  PP-115 Sialkot-XIV  Mr. Ahsan-Japal  Mr. Rashim Ali Mr. Shah Din Malik Mr. Muhammad Ilyas MR. MUHAMMAD RASHEED MIAN Mr. Muhammad Tahir  Mr. Mushtaq Ahmad	IND PAI IND PPP IND III IND IND	409 1,896 2,985 9,061 633 15,870 3,228 10,978 2,462 47,522 582	293
I. 2. ( 3. 1 4. )	Mames of contesting cand with party affiliation with party affiliation PP-115 Narowal-IV Ch, Muhammad Anwar Asif Mr. Saced-ul-Hassan MR. MUSHTAQ AHMED Mian Muhammad Rashid	PTI IND PML(N) PML(J) (Chatha)  Valid Rejected Total	226 991 28,437 15,989 45,643 2,013	No.  1. 2. 3. 4. 5. 6.	Names of contesting candis with party affiliation  PP-115 Narowal-IV  Mr. Hamid Ali  Mr. Rashim Ali  Mr. Muhammad Alzal  Mr. Muhammad Hanif  Mr. Muhammad Yasin  Me. Mushtaq Ahmed  MIAN MUHAMMAD	PML(N) I IND IND IND IND IND IND IND IND IND IN	2.827 215 4.748 620 347 15.835 18.262 52.854 446	No. 1 1. 1 2. 3. 4. 5.	Names of contesting candidwith party affiliation  PP-115 Sialkot-XIV  MIAN MUHAMMAD  RASHEED  Mr. Mushtaq Ahmad  Mr. Ahsan Iqbal  Mr. Rashim Ali  Mr. Arif Hussain	polled  JI 51.6  PDA 7.11  IND 4.2  IND 5  PAT 3  IND 64.	No.  78 1.  39 2.  79 3.  56 4.  225 5.  40 6  7  8 9  117  4400	Names of contesting candidate with party affiliation  PP-115 Sialkot-XIV  Mr. Ahsan-Japal  Mr. Rashim Ali  Mr. Shah Din Malik  Mr. Muhammad Ilyas  Mr. MiHAMMAD  RASHEED MIAN  Mr. Muhammad Tahir  Mr. Mushtaq Ahmad  Mr. Magbool Ahmad	IND PAI IND PPP IND III IND IND	409 1.896 2.985 9.061 633 15.870 3.228 10.978 2.462 47.522 582 48,104	293

	1997				1993	-20	a .		1990				1988		
SI No			Votes	SI. No.			Votes polled	SI. No.	Names of contesting car with party affiliation		Votes polled	SI.			Votes polled
	PP-116 Lahore-I				PP-116 Lahore-I				PP-I16 Lahore-I				PP-I16 Lahore-I		
J,	Mr. A. M. Hamid Shaikh Advocate	HPG	57	ti.	Pirzada Muhammad Afzal Shah	IND	17	1.	MIAN MAHMOOD AHMAD	Ш	35,142	1.	Haji Munir Ahmad (Retired)	IND	189
2.	Ch. Mohammad Naveed Aslam	IND	25	2.	Ch. Muhammad Ishaq Sindhu	IND	49	2.	Mian Mushtaq Ahmad	PDA	16,383	2.	Mr. Zulfiqar Ali Bhutta (Retired)	IND	353
3.	Haji Ch. Asghar Ali	IND	32	3.	Haji Amanat Ali	IND	68		Mr. Muhammad Inayat Ullah Khan	JUP (Nooras	167	3.	Mr. Zafar Masud Bhatti	IND	150
4.	Syed Arshad Abbas Bokhari	IND	128	4.	Rana Muhammad Haleem Khan Chohan	IND	73	4.	Mr. Zaheer Ullah Khan (Reitred)	IND	167	4.	Mr. Abid Ali Langah	PAI	5,081
5.	Mr. Tariq Aziz Malik	PTI	873	5.	Mr. Zafar Masud Bhatti	PPP	26,105	-5.	Hafiz Faiz Rasool	PAT	164	5.	Mr. Abdul Wajid	IND	.24
6.	Mr. Zafar Masood Bhatti	PPP	10,040	6.	Mr. Abdul Majid Khan	IND	399	6.	Mian Khalid Mahmood	IND	137	6.	Mr. Ghulam Abbas	TNFJ	410
7.	Mr. Gulrez Ahmed	IND	98	7.	MR. ABDUL WAJID HAMAYUN	PML(N	28.706		Mr. Naik Muhammad	IND	53	7.	MR. MUHAMMAD ASLAM	PPP	21.951
8.	Mirza Abdul Qayyum	PPP(ZAE	351	8.	Qari Muhammad Afzal Gujjar	IND	77	8.0	Qari Noor Muhammad	IND	49	8.	Mr. Maqsub Ahmad	IND	53
9.	MALIK RIAZ	PML(N)	27,892	9.	Mr. Muhammad Azim Chaudhari (Retired)	IND	12	9.	Mr. Abdul Quyyum (Retired)	IND	34:	9.	Malik Taj Din	IND	1,498
10.	Mr. Naik Muhammad	IND	105	10.	Mian Khalid Mehmood	IND	30	10.	Rana Muhammad Sarwar	IND	30	10.	Malik Ghulam Dastgir	IND	838
				11.	Mian Abdul Rehman	MDM	298		Sufi Inayat Ullah Ansari	IND	28	П.	Mian Muhammad Iqbal	IND	117
				12.	Mian Muhammad Igbal	IND	21		Mian Muhammad	IND	25	12.	Mian Mehmood Ahmad	III	21,505
				1.000		988,186		10,000	Jahangir	113167		A.A.	what withinteed remain	4,23	de Kaelt felt
				13.,	Mian Mehmood Ahmed	IND	45	13.	Mr. Haroon Akhtar Khan	IND	21				
				14.	Mian Magsood Ahmed	IND	26	14.	Ch. Rasheed Ahmad	IND	21				
				15.	Mr. Naik Muhammad	IND	95	15.	Mr. Khalid Mahmood	IND	19				
								16.	Mian Magsood Ahmad	IND	16				
									Mirza Farooq Baig	IND	10				
		Valid	39,601				56,021				52,522				52,169
		Rejected	574				324				363				356
		Total	40,175				56,345				52,885				52,525
	Registered voters Percentage of votes polled		1.33,424		Addition .		1,25,272				1,21,400				1,18,103
	to registered voters		(30,86%)		AND DESCRIPTION OF THE PERSON NAMED IN		(44,98%)				(43.56%)			(-	44.47%)

1997				1993				1990				1988		
St. Names of contesting cur No. with party affiliation		Votes polled	SI.	Names of contesting can with party affiliatio		Votes polied	SI. No.	Names of contesting cand with party affiliation		Votes polled	SI. No.	Names of contesting candidat with party affiliation	2%;	Votes polled
PP-II7 Lahore-II	781			PP-II7 Lahore-II				PP-117 Lahore-II				PP-117 Lahore-II		
Khan Zafar Ullah Khan	PTI	975	1.	Ch. Muhammad Shaukat	PIF	720	Ė	MR. IRSHAD HUSSAIN SAITHI	DI	28,985	J.	Mr. Irshad Hussain Saithi	1311	16,167
Rana Zafar Ali	PPP(ZAB	) 183	2,	Sain Ditta alias Amanat Ali	IND	54	2.	Dr. Zia Ullah Khan	PDA	13,201	- 2.	Alhaj Ch. Muhammad Hussain	PA1	9,11
Rana Fazal Mehmood	PDP	256	3.	Seth Abdul Wahab	IJМ	122	3:	Mr. Zafur Ullah Khan	IND	782	3.	Khawaja Abdul Qayyum (Retired)	IND	
MR. OBAID ULLAH	PML(N)	26,643	4.	Mr. Tariq Waheed Butt	PPP	16,446	4.	Mr. Amir Hussain Gilani	IND	362	4.		PPP	
SHAIKH Mian Liaqat Ali	PPP	4,788	5.	MR, UBAIDULLAH SHEIKH	PML(N	31,230	5.	Mr. Bashir Ahmad	JUP (Noora	187 ni)	5.	Mr. Tariq Waheed Butt	IND	
			6.	Mr. Muhammad Hanif Goraya	IND	87	6.	Mr. Muhammad Saleem	PAT	141			IND	
			7.	Mian Shaukat Ali	IND	267	7. 8. 9.	Mr. Amjad Saeed Rahimi Mirza Abdul Qayyum Mr. Tariq Waheed Butt	JUI(F) IND IND	61 39		Mr. Faqeer Hussain Mr. Manzoor Ali	JUI	
							10.	Mr. Muhammad Arif Dar	IND	32				
				×			11.	Mr. Abdul Hafeez Mr. Rizwan Mahmood Butt	IND	15 11				
	Valid Rejected	32,845 340				48,926 278				43,949 204				47.
	Total	33,185				49,204				44,153				47.
Registered voters	į	.13,386				1,09,735				1,07,515				1.05.
Percentage of votes polled to registered voters	(	29,26%)				(44.84%)				(41.07%)				(45,22

ř	Š	2
ŝ	Č	5
٦	7	٦,

	1997				1993				1990				1988		
SI. No.	Names of contesting can with party affiliation		Votes polled	SI. No.	Names of contesting can with party affiliation		Votes polled	SI. No.	Names of contesting ca with party affiliati		Votes polled	SI.	Names of contesting car with party affiliation		Vote
	PP-II8 Lahore-III				PP-II8 Labore-III				PP-118 Lahore-III			+)	PP-118 Lahore-III		. I traces
	Alhaj Sheikh Rohail Asghar	PPP	17,419	1,	Alhaj Sheikh Rohail Asehar	IND	9,432	L	AL-HAJ SH. ROHAIL ASGHAR	131	42,058	į,	Haji Khuda Bux	JAHP	21
2.	HAJI IMDAD HUSSAIN	PML(N	37,713	2	Mr. Bashir Ahmad Khalid Bhatti	IND	7.1	2.	Mian Aziz-ur-Rehman Chan	PDA	27,248	2.	Haji Rana Akhtar Ali	IND	9
	Rana Tahir Mehmood	AQP	184	3.	Haji Imdad Hussain	PML(N)	30,395		Dr. Mian Muhammad Nazir (Retired)	IND	1,871	3.	Sardar Sh. Shakil Asghar	111	26,804
4.	Mr. Riaz Ahmad	IND	71	4.	Haji Rana Akhtar Ali Sardar	IND	288		Mr. Muhammad Ashraf Bhatti	IND	677	4.	Mr. Abdur Rehman	PAI	2,465
	Mr. Muhammad Ishlaq	PTI	53	5.	Mr. Shakeel Ahmed Gondal	IND	71	5.	Mian Tariq Khursheed	PAT	289	5.	MIAN AZIZ-UR-	PPP	39.387
1	Mr. Muhammad Akhar Cheema	KT	189		Sahibzada Pir Syed Zawar Hossain Bukhari	JMP	41		Ch. Muhammad Yasin alias Gullar	IND	118		REHMAN		
. 6	Mr. Maskeen Hussain Shah	NPP	191		Subedar Maj. (Retd.) Muhammad Aslam Khan	IJM	62		Mian Basharat Hussain	IND	71				
	Mian Muhammad Arshad Saleem	JWP	70		Mr. Tahir Iqhal	IND	100	8.	Mian Muhammad Riaz (Retired)	IND	25				
).	Mian Tariq Mehmood	PTI	991		MR. MUHAMMAD HANIF RAMAY	PPP	32,013	9.	Mian Abdur Rehman	IND	22				
					Mr. Muhammad Yousaf Chughtai	PTI	31								
					Mian Asif Mehraj	IND	43								
				12.	Mian Arshad Saleem	JWP	8.3								
				13,	Mian Abdul Rehman	IND	501								
		Valid Rejected	56.881 602				73.131 514				72,379 461			-	68,963
		Total	57,483	-			73,645	_							411
I	Registered voters		1,64,262					-			72,840	4			69,374
E	Percentage of votes polled o registered voters		34.99%)				56,390				1,50,890			1.4	18,677
-	A TEMPORAL PARISA		resolution)			(4)	7.09%)				(48.27%)			146	66%)

_	1997				1993				1990				1988		
SL	Names of contesting cam with party affiliation	liciptes	Votes	SI.	Names of contesting candic with party affiliation		lotes Hed	SI. No.	Names of contesting candi with party affiliation		Votes polled	SI. No.	Names of contesting candidate with party affiliation	pc Ve	ates ded
Vo.					PP-119 Lahore-IV				PP-119 Lahore-IV				PP-119 Labore-IV		
	PP-119 Lahore-IV	AI	86	i.	***************************************	IND	23	í.	MR. HAKAM ALI	ur	23.784	Į,	Brig. Muhammad Iqbal	PDP	28
1	Vir. Altaf Hussain Khan Baluch				Chatta	IND	07	2.	BHATTI Ch. Jaffar Hussain	PDA	22,836	2.	Mr. Javed Amin Khan	IND	39
F	CH. SAAD RAFIQUE	PML(N)		57	Nayyar	ШΜ	104	3.	Mr. Muhammad Ayuh	PAT	2,881	3.	Nayyer Ch. Muhammad Siddique	PNP	103
S	h. Amjad Aziz	IND	75		Hafiz Athar Aziz Chaudhry				Bhatti Ch, Muhammad Ashraf	IND	438	4.	Mr. Hakim Ali	IND	97
N	fr. Tahir Khan	KT	535	4.	Rana Muhammad Il'tikhar Ali Khan	IND	29		Zahid	IND	104	5	Mr. Rashid Anwar	IND	61
N	dr. Qasim Zia	PPP	12,172	5.	Syed Shuja-ul-Hassan Zaidi	IND	92	5.	Dr. Muhammad Masood Ehsan				MR. SALMAN TASEER	PPP	29,66
8	dr. Qaseem Alam Khan	IND	42	6.	Sheikh Abdul Ghafoor	IND	72	6.	Dr. Capt. Arshad Humayun	IND	92			IND	HE CON
N	fr. Qamar Ali Khan	PPP(SB)	139	7.	Mr. Ziaullah Khan Manj	PIF	344	7.		IND	57	7.	Qari Abdul Hamid (Retired)		
	Ar. Muhammad Shoaih	IND	29	8.	Mr. Ghazi Akhtar Khan	IND	15	8.	Mr. Javaid Amin Nayyar	IND	47	8.		IND	3
S	iddiqi	TI	65	9.	Mr. Ghulam Sarwar	IND	52	9,	Qazi Abdul Hakeem	IND	26	9.	Mr. Muhammad Waheed Akhtar	PAI	2,19
	Anjor Aftab Lodhi	PTI	2,484	10.	Mr. Qasim Zia	PPP	27,217	10.		IND	26	10	100 CO	m	14,65
N	Ar. Waheed Sh.	PII	22,404		Mr. Muhammad Hussain	IND	114	11.	Bangash Rao Iqtidar Ali Khan	IND	7	11	. Major (Retd.) Khudadad	IND	
					Qureshi	PML(F)	80					12	Chaudhary Mr. Wali Muhammad	IND	1
				12.	Malik Altaf Hussain	IND	117								
				13.	Malik Abdul Kareem		14								
				14.	Maj. (Retd.) Aftab Ahmed Lodl		16								
				15.	Maj. (Retd.) Khudadad Chaudhry	IND									
				16.	Mr. Navid Akbar Butt	IND	80								
				17.	MR. HAROON AKHTAR KHAN	PML(N	30.524								27.1
		Valid	42,606				58,900				50,29 19				47.0
		Rejected	A STATE OF THE PARTY.				400								47.4
		Total	42,986				59,300				50,49				1.142
	Registered voters		1,39,291				1,27,978				1.18.14				
	Percentage of votes polled to registered voters		(30.86%)		ů.		(46.34%)	9			(42,73%	9			(41,51

	1997				1993				1990				1988		
SI. No.			Votes polled	SI No			Votes polled	SI.	Names of contesting ca with party affiliati		Votes polled	SI.		dates	Vote
	PP-120 Lahore-V				PP-120 Lahore-V				PP-120 Lahore-V				PP-120 Lahore-V		100000
Ï.	Dr. Qari Ashfaq Ullah	PML(Q)	41	L	Mr. S. D. Saqib	PIF	360	l.	MR. MUHAMMAD ANWAR-UL-HAO	Ш	24,365	i.	Ch. Ijaz Ahmad	IND	1.88
2.	Mr. Shahbaz Hameed	IND	106	2	Pir Hashamatullah	IND	36	2.	Mr. Mubammad Hanif Ramay	PDA	17,479	2.	Hafiz Muhammad Mazhar	JUI(D	) 53
3.	Mr. Muhammad Shahid Munir Bajwa	IND	39	3	Ch. Gulzaman	IND	8	3.	Mr. Zafar Masood Khilji	IND	287	3.	Bajwa MR. KHALID LATIF	ppp	18,852
4.	Mr. Muhammad Yousaf	HPG	66	4.	Haji Muhammad Ahmad	PPP	20,543	4.	Mr. Muhammad Ashfaq Khan	PAT'	179	4.	KARDAR Dr. Qari Ashfaqullah	IND	139
5.	Mr. Muhammad Yousaf Baloch	Al	148	5.	Dr. Muhammad Masud Ahmed Alvi	IND	199					5.	Mr. Tariq Mahmood	PNDA	167
6.	Mian Asif Meraj	IND	43	6.	Rana Muhammad Hanif	IND	139					6.	Mr. Fazat Elahi Butt	00923	212
7.	Mian Akhlaq Ahmad Guddoo	PPP	8.688	7.	Mr. Shahbaz Hamid	SJF	39						Mr. Muhammad Masood	IND	193
8.	Mian Muhammad Asif	PTI	1,079	8.	Lt. Col. (Retd.) Yunus Javid	PML(F)	33					8.	Mian Umer Hayat	IND	330
9.	Mian Muhammad Musharaf Alam	PPP(SB)	140	3)	Mr. Muhammad Akram Gujar	IND	129					9.	Mian Misbah-ur-Rehman	IND	3,903
(0.	MIAN MERAJ DIN	PML(N)	21.181	10.	Mian Asif Miraj	IND	6					10	Mian Mehraj Din		
				110	Mian Javed-ur-Rehman	IND	51					157,	Whan Menraj Din	m	10.823
				12.	Mian Muhammad Asif	IND	175								
		-		13.	MIAN MEHRAJ DIN	PML(N)	21,245								
		Valid	31,531				42,963				40.010				
		Rejected	359				327			76.	42,310 278				37,266 299
		Total	31,890				43,290		1		42,588				37,565
	Registered voters Percentage of votes polled		97,672		4		90.863				88,683				87.875
	to registered voters	(	32.65%)			(	47,64%)				(48.02%)			(4)	2.75%)

													1988		
-	1997				1993				1990						
N	II. Names of contesting car		Votes polled	St.		SOURCE STATE	Votes polled	SI. No.	Names of contesting cardi- with party affiliation		otes olled	St.	Names of contesting candidates with party affiliation	, p	offed
-					PP-121 Lahore-VI				PP-121 Lahore-VI				PP-121 Lahore-VI		
ı.	PP-121 Lahore-VI Begum Rubina Tariq	IND	41	E	Pir Syed Asim Gillani	NDA	18	I.	MALIK MUHAMMAD SADIO	131	30,702	£.	Mr. Aslam Pervaix (Retired)	IND	66
2	Mr. Javed Iqbal Moazzam	PPP(SB)	246 92	2.	Pir Mian Akram Mr. Jehangir Badar	IND	143 28,654	2.	Malik Imtiaz Khaliq Haji Muhammad Aslam	PDA PML(Q)		2. 3.	Mr. Ijaz Mahmood Kh. Izhar-ud-Din	PDP PPP	70 31,564
4.	Ch. Muhammad Sadiq HAJI ABDUL RAZZAQ	PML(N)		4.	Ch. Muhammad Shahid Gujjar	IND	42	4.	Mst. Shahida Jabin Mr. Imdad Ullah Khan	IND	665	4.	SARDAR ZAFAR IQBAL Mr. Muhammad Anwar	IND	505
5. 6.	Haji Muhammad Aslam Sardar Ayyaz Sadiq	IND PTI	91 4,541	5. 6.	Mr. Zahid Ali Khan Mr. Zahid Yaqoob	JMP	16 48	6.	Mr. Zahid Yaqooh	JUP (Nooran	153 i)	6.	Malik Abdul Kabir	PAI	3,456
7,	Mr. Imran Ahmad Khan	PML(J) (Chatha)	8,006	7.	MR. ABDUL RAZZAQ		31,543	7.	Malik Abdul Kabir  Mr. Noor Naeem Khan	IND	128	7.	Mian Umar Hayat Mian Muhammad Ishaq	III	20,228
8.	Mr. Muhammad Rafique Chishti	HPG	370	8.	Mr. Muhammad Fayyaz Ahmad Mr. Mishah Munir	IND	97	8.	Mian Muhammad Anwar	IND	68	9,		IND	_
9,	Mr. Muhammad Saleem Bhatti	IND	78 298	9.	Mr. Misban Wunte	11,12	27131	10.	Mr. Ejaz Mehmood	IND	48				
10. 11.	Mr. Misbah Munir Malik Hamid Mahmood Khan Advocate	IND	127						Mr. Mushtaq Ali alias Lalla	IND	18				
12.	Malik Zafar Mahmood	AI	382					12.	Allama Dr. Muhammad Abdullah	IND					
		Valid Rejected	42,280 516				60,907 445				58,274 336				56.195 392
		Total	47.796				61.352				58,610	)			56,587
	Registered voters		30,263				1.27.528				1,21,448	ł			1,18,817
	Percentage of votes polled to registered voters	Ü	(32.85%)				(48,11%)				(48.26%	)			(47,63%)

(42.07%)

(45.09%)

(41.30%)

Percentage of votes polled

(30.11%)

to registered voters

		1988					1990				1993				1997	
Votes polled	lates	Names of contesting candic with party affiliation		S	Votes polled			SI.	Votes polled		Names of contesting eard with party affiliation		otes S offed No		Names of contesting candid with party affiliation	SI. No.
		PP-124 Lahore-IX	PP				PP-124 Lahore-IX	P			PP-124 Lahore-IX	F			PP-124 Lahore-IX	
15	TNFJ	Mr. Toqeer Hussain	Mr	t,	26,408	IJI	MIAN MUHAMMAD SHAHBAZ SHARIF		361	PIF	Hafiz Salman Butt	ŀ	889 1.	PTI	Haji Iqbal Ahmed Khokher I	to 1
21,457	PPP	MR. JHANGIR BADAR	MI	2,	14,768	PDA	Malik Abdul Ahad		13	IND	Mr. Khalid Farooq	N	82 2.	KT	Hakeem Sayed Ali Nasr Abbasi	
158	PNDA	Mr. Jahangir Shuja	Mir	3.	283	IND	Oari Muhammad Azeem	. 0	29	IND	Khawaja Sabah-ud-Din	K	4,728 3.	PPP	Mr. Dilawar Butt F	3.
61	IND	Haji Din Muhammad		4.	175	IND	Mr. Jamshaid Butt		173	IND	Khawaja Falah-ud-Din	K	53 4.	IND	Mr. Muhammad Rizwan I	4. 1
12,240	Ш	Haji Magsood Ahmad Butt		5.	17	IND	Mr. Khalid Faroog		17,190	PPP	Mr. Dilawar Butt		21,566 5.	PML(N)	MIAN ABDUL SATTAR F	5.
19	IND	Khawaja Saad Rafique		6.	9	IND	Mr. Ibrar Hussain		36	IND	Syed Shakir Hussain Shah	S	6.			
32	PNP	Syed Imtiaz Ali Shah		7.	3.	IND	Mr. Khalid Mehmood alias Dr. Amber Shahzada	. N	262	IJМ	Mr. Abdul Sattar Ghazi		7.			
121	IND	Mr. Tallat Mahmood	Mr	8.					5	IND	Malik Irshad Ahmad Awan	N	8.			
1,955	PAI	Mr. Abdul Sattar Ghazi		:0					25	IND	Mr. Mehtab Ahmad	N	9,			
2,551	IND	Mr. Muhammad Adnan Mufti		10.					24,801	PML(N	MIAN ABDUL SATTAR	N	10.			
(1)	IND	Malik Zakaullah		111					90	IND	Mr. Waheed Ahmad	N	11-			
	IND	Malik Abdul Majeed		12					5.55	25.0						
179 285	IND	Mian Iftikhar Ahmad Tari		13.												
39,084					41,663				42,985				27,318	Valid		
277					206				291				202	Rejected	F	
39,361					41,869				43,276				27,520	Total	73	
96,481	1	N .			98.349				1,07,457				09,395		Registered voters Percentage of votes polled	
0.80%)	(4				(42.57%)				(40,27%)				5.15%)	(	to registered voters	

:-	1997				1993				1990				1988		
	St. Names of contesting can	didates	Votes polled	SI.	Names of contesting candid with party affiliation		Votes rolled	Sl. No.	Names of contesting candi with party affiliation		Notes polled	SI. No.	Numes of concesting candidates with party affiliation		Votes polled
N	pp-125 Lahore-X		jan-	25.01	PP-125 Lahore-X				PP-125 Lahore-X				PP-125 Lahore-X		
1- 2, 3,	Mr. Bashir Ahmed Mr. Mahammad Salcem Butt Mr. Mazhar Iqbal Bhali Butt	PPP(ZA) PTI PPP PML(N)	1,410 6,212	2.	Seth Bashir Ahmad Mr. Tariq Sana Bajwa Mr. Muhammad Nacem Butt Mr. Muhammad Younis	NDA IND IND IND	35 491 55 71	1. 2. 3. 4.	HAFIZ SALMAN BUTT Mr. Mazhar Iqbal Butt Qari Muhammad Azeem Mr. Javed Sadiq	UI PDA IND IND	26,282 17,746 323 253	1. 2. 3. 4.	Ch. Abdul Hamced Mr. Zulfiqar Ahmad Iqbal Rana Muhummad Arshad Mr. Tahir Nafces	IND PAI IND	15.490 633 3,846 63
4,	MIAN MUHAMMAD SHAHBAZ SHARIF	PML(N)	25,015	5.	Khaliq Mr. Mazhar Iqbal Butt MIAN MUHAMMAD	PPP PML(N)	20,626 28,068	5. 6.	Mr. Khalid Javed Rana Muhammad Arshad	PAT . JUP (Noori	230 122	5. 6.	The second of th	PND	7
					SHEHBAZ SHARIF			7.	Maulana Muhammad Arif Dinpuri	IND	27	7.	MIAN YOUSAF SALAH-UD-DIN	ppp	21.58
								8.	Sheikh Salahuddin	IND	25				
								9.	Seth Bashir Ahmed Mr. Nadeem Akhtar	IND	23 19				
								11.	Mr. Tariq Sana Bajwa	IND	9				
								12.	Mr. Shahid Mehmood	IND	-				
		Valid	33,137				49,346 303				45,059 236				41.70
		Rejected	322					_			45.295	5			42,0
		Total	33,459				49,649								1,03,86
			1.15,852				1,13,294				1,04,671	Ĭ.			1,03,80
	Registered voters Percentage of votes polled to registered voters		(28.88%)				(43,82%)				(43.27%	)			(40.489

3
3

	1997		100		1993				1990				1988		
SI. No.	The state of the s		Votes polled	SI No.			Votes polled	SI. No.			Votes folled	SI. No.	Names of contesting care		Vote
	PP-126 Lahore-XI				PP-126 Lahore-XI				PP-126 Lahore-XI				PP-126 Labore-XI		(frynns,
L.	Mr. Ejaz-ur-Rehman Zia	IND	29	1.	Mr. Ihsan Ullah Wagas	PIF	416		TOPS AND THE SECOND			5.5			
2.	Haji Allah Rakha alias Lala Ayub	PPP(SB		2.	Pir Akhar Hussain	IND	14		MR. SOHAIL ZIA BUTT Mr. Pervaiz Saleh	DI PDA	30,041 22,277	2.	Mr. Ihsan Ullah Waqus Mr. Idrees Ahmad	IJI IND	20,871
3.	Haji Abdul Mannan	PPP	9,748	3.	Ch. Fagir Muhammad	15156	999		tala o a more com				Tartes 7 tilling	INC	0.30
4.	Raja Azmat Rehman alias	IND	36	4.	Ch. Mashoog Ali	IND	177		Mr. Azhar Sohail	IND	541	3.	MR. PERVAIZ SALEH	ppp	30,601
5.	Soofi Dhamaka Rai Shahbaz Siddia				· ·		59	4.	Qari Muhammad Zawar Bahadar	JUP (Nograni)	249	4.	Mr. Hasib Ahmed Rashed (Reid.)	IND	41
	SERVICE CONTRACTOR	IND	.34	5.	Kh. Ahmed Tariq Raheem	PPP	28,497	5.	Mr. Mazhar Ali Khan Sherwani	PAT	164	5.	Mr. Riaz Muhammad	IND	6
6,	Mr. Rehmat Elahi	HPG	284	6,	Dr. Asif Shuja Siddiqui	IND	- 13	6.	Sardar Mazhar Ali Khan	IND	99	6.	Khan Mr. Sohail Zia Butt	IND	47
7.	Syed Ali Qadir Gillani	PTI	2,872	7.	Mr. Saleem Kabir	IND	108	7.	Mr. Zaheer Alam Zaidi	200	200	100	(Retired)		
8,	MR. FAZAL HAQ	PML(N)	28.123	8.	Mr. Zaheer Alam Zaidi	IND	15		Major (Retd.) Faisal	IND	53	7.	Sh. Abdul Jabbar Shahid Mr. Zaheer Alam Zaidi	IND	82 16
O.	Mian Tariq Aziz	IND	842	9.	70				Nascer Khan		. 4.0	7577	(Retired)	IND	16
	what third sizes	DOLL	892	10.	Allama Saif-ud-Din Saif Mr. Farmaish Ali Bhatti	IJМ	126	9.	Mr. Saced Ahmed Siddiqui	IND	34	9.	Qari Zawar Bahadar	PAI	2,506
						IND	6	10.	Mr. Muhammad Hanif Chaudhry	IND	27	10.	Mr. Quisar Abbas Bokhari	TNFJ	170
				11.	MR. FAZAL HAQ	PML(N	31,721	11.	Mr. Muhammad Shabbir	IND	18	11.	Mr. Muhammad Ashfaq	IND	22
				12,	Qari Muhammad Zawar Bahadar	IND	175	12.	Rao Iqtidar Ali	IND	12	12.	Sheikh Mr. Muhammad Pathan	PQLP	9
				13,	Mr. Muhammad Sadiq	IND	51	13.	Mr. Muhammad Saleem	IND	2		Khan		
					Chaudhry				Khan						
				14.	Mr. Muhammad Abdul Khaliq	IND	31								
				15.	Mr. Munir Ahmed	ANP	32								
		Valid	42,103		=1		61,441				53,563	_			Serinio
		Rejected					376				299				55JU6
		Total	42,103				61.817				53,862			-	55,372
	Registered voters Percentage of votes polled		1,48,101				1,43,127	Ī		1.	30,066	T		Į,	,28,374
	to registered voters		(28.42%)				(43.19%)			14	(41%)			100	3.13%)

,=	1997				1993				1990				1988		
SI.	Names of contesting can with party allillation		Votes polled	St			Votes polled	Sl. No.	Names of contesting cand with party affiliation		Votes polled	St. No.	Names of contesting candidates with party affiliation		Aotes offed
-	PP-127 Luhore-XII				PP-127 Lahore-XII				PP-127 Lahore-XII				PP-127 Lahore-XII		
	MR, ARSHAD IMRAN	PML(N)	32,291	1.,	MR. ARSHAD IMRAN SULEHRY	PML(	N) 39,062	1.	MR.MEHMOOD-UR- RASHID	ונו	38,022			IND	5,883
	SULEHRI Mr. Javed Akhter	HPG	119	2	Mr. S. M. Bashir	IJM	131	2.	Mr. Aish Bahader Rana	PDA	20,188		Mr. Hassan Farooq	JUI(F)	189
	Ar. Jameel Durrani	IND	19	3.	Ch. Muhammad Akbar	IND	104	3.	Mirza Zahid Hussain	IND	241	3.	Mr. Sarfraz Nawaz	PPP	
	h. Manzoor Hussain	IND	5	4.	Mr. Aish Bahadur Rana	ppp	24.076	4.	Rana Javid Majeed Alqadri	PAT	207	4.		IND	28
5, 1	tana Azhar Abbas	IND	39	5.	Mr. Muhammad Shakeel Noshahi	IND	47	5.	Mirza Saldar Ali	JUP (Noora			Mr. Ahdul Hameed	IND	115
6. 1	Ar, Sohail Akhter Malik	ANP	216	6.	Malik Ghulam Raza Mohota	IND	42	6.	Mr. Muhammad Arshad Janjua	IND	42	6,	Mr. Ali Hussain Shah	TNF	340
7. 1	dr. Tahir Mahmood	IND	16	7.	Mr. Munir Ahmad Khan	IND	19	7.	Mr. Muhammad Saleem Ch.	IND	37	.7,	Mr. Muhammad Javed Iqbal	PAI	255
8. 1	Ar. Ali Haroon Shah	IND	198	8.	Mian Mahmood-or-Rushid	PIF	3,342	8.	Mr. Munit Ahmad Khan	IND	27	8.	MR. MAHMOOD-UR- RASHID	DI	26,729
9. 1	dr. Kamaran lqbal	PTI	4,393					9.	Mr. Shahid Rauf Razu	IND	24	9.	Mr. Mustafa Haider Naqvi (Retired)	IND	21
	Ar, Muhammad Akhar Chan	IND	24					10.	Ch. Muhammad Ishfaq	IND	1.4				
1. 1	chan Malik Abdul Rehman Ilias Shaheen	IND	138												
	Mr. Munir Ahmed Khan	PPP	6,972												
	Mian Javed Ali	IND	55					0							
	Mian Abdul Waheed	PML(J)	515												59,424
		Valid Rejected	45.000				66,803 422				58,87 32				392
		Total	45,000	_			67,225				59,19	8			59.816
			1,59,440	_			1,52,155				1,35,41	5			1.29,376
	Registered voters Percentage of votes polled						(44,18%)				(43.72%	)			(46.23%)
	to registered voters	(	28,22%)				(author)								

_	1997				1993				1990				1988		
No.	The second secon		Votes polled	N	Names of contesting can     with party affiliation		Votes polled	Si			Votes polled	SI.	Names of contesting candi	dates	Vote
	PP-130 Lahore-XV				PP-130 Lahore-XV				PP-130 Lahore-XV				PP-130 Lahore-XV		Tribine.
1.	Mr. Anjum Pervaiz	IND	343	1.	Mr. Afzaul Ahmad	IND	42	L	MR. MUHAMMAD	D1	19,513	1.	Chaudhry Jafar Hussain	ppp	8,59
2.	Mr. Javed Bashir Khan	PTI	486	2	Ch. Abdul Ghafoor Khan	IND	78	2	HAYAT					0.44	SOLUTION .
3.	CH. ABDUL GHAFOOR	PML(N)	15,945	3.		IND	3.917	2.	Sardar Adil Umar	PDA	12,643	2	Chaudhry Hafeez Ullah	IND	-10
3	Ch. Muhammad Shahzad	IND	137	4.	·			3.	Mian Muhammad Ashiq	IND	577	3.	CHAUDHRY MOHAMMAD HAYAT	Ш	9.19
	Gujar Haji Maqbool Ahmed	IND	26	- 20		MDM	470	4.	Mr. Farukh Zaman Khan	PMKP (FY)	385	4.	Haji Noor Muhammad	IND	13
	Bhota Dr. Saeed Zafar Abbas			5.	Dr. Syed Zafar Abbas Gilani	IND	281	5.	Chaudhri Muhammad Ibrahim	IND	184	5.	Rana Umer Draz	IND	61
	Rana Umer Draz Khan	PML(J)	269	6.	Rana Umar Druz Khan	IND	21	6:	Mr. Iftikhar Ali	PAT	102	6.	S 1 . 11111		
		bbb	4,036	7.	Mr. Rasheed Ahmad Bhatti	IND	68	7.	Mr. Muhammad Abdul Ghafoor Alveri	IND	100		Surdar Adil Umar Sheikh Mohammad Bashir	PAI	4,806
	Mr. Safarash Ali	IND	459	8,	Surdar Arif Rasheed	IND	9,876	8.	Mr. Muhammad Akram	IND	50		Manga		
	Mr. Abdul Rashid Bhatti	IND	7,508	9,	Syed Mohammad Ances	IND	231	9	Sardar Arif Rasheed	IND	58 44		Sheikh Mukhtar Ahmed Subedar Mohammad	IND	70 252
	Mr. Ghulam Mustafa Khan	IND	70	10.	MR. ABDUL RASHEED BHATTI	PPP	11,704	10.	Hafiz Abdul Jahar	IND	30		Hussain Mr. Ghulam Mustafa	IND	1,615
	Mr. Muhammad Shafi Bhatti	IND	5,942	H.	Mr. Muhammad Shafi Bhatti	PML(N	10,594	11.	Mr. Umar Daraz Khan	IND	30		Khan Mr. Faqir Hussain	IND	251
	Mr. Muhammad Abdul Ghafoor Alwari	JUP	13	12.	Mr. Muhammad Abdul Ghafoor Alvari	IJM .	522	12.	Sheikh Nisar Ahmad	IND	14	12.	Mr. Mohammad Ali	IND	124
				13.	Mian Muhammad Ashiq	IND	13	13.	Mr. Fayyaz-ur-Rehman	IND					
								14	Mr. Abdul Rashid Bhatti	IND	12				
		97000		_				ACCE.	1711, 711-July Rassing Billian	IND	6				
		Valid Rejected	35,234 855				37.817 320				33,698				33,207
				-			2500				254				221
		Total	36.089				38,137				33.952			-	33,428
	Registered voters Percentage of votes polled		81,564				75.792				74,884			-	74,154
	to registered voters	(4	4.24%)			(2	0,32%)			(a	15.34%)				5.08%)

lames of contesting can with party affiliatio 31 Lahore-XVI bilawar Hussain Bara Saceda Hashmi luhammad Tufail Nadu Zawar Ali Dogar IK SARFRAZ AIN KHOKHAR Karamat Ali nar	IND IND IND PTI PML(N)	Votes pailed 66 169 40 963	2. 3. 4.	Names of contesting can with party affiliation PP-131 Lathore-XVI Ch. Riasat Ali Dr. Choudhry Zahid Akram Nutt Mr. Zulfikar Ali Bara		Votes policd 1,403 342		Names of contesting cand with party affiliation PP-131 Lahore-XVI MAJOR (RETD.) HABIB ULLAH KHAN		Votes polled		Names of contesting candid: with party affiliation PP-131 Lahore-XVI Agha Shahnawaz Khan		fenes offed 643
oilawar Hussain Bara Saecda Hashmi Iuhammad Tufail Nadu Zawar Ali Dogar IK SARFRAZ AIN KHOKHAR Karamat Ali	IND IND PTI PML(N)	169 40 963	2. 3. 4.	Ch. Riasat Ali Dr. Choudhry Zahid Akram Nutt	IND			MAJOR (RETD.)	ш	22,356			IND	643
Saeeda Hashmi fuhammad Tufail vadu Zawar Ali Dogar K. SARFRAZ AIN KHOKHAR Karamat Ali	IND IND PTI PML(N)	169 40 963	2. 3. 4.	Dr. Choudhry Zahid Akram Nuu	IND				131	22,356	1.	Agha Shahnawaz Khan	IND	643
fuhammad Tufail Vadu Zawar Ali Dogar IK SARFRAZ IAIN KHOKHAR Karamat Ali	IND PTI PML(N)	40 963	3. 4.	Akram Nutt		342	100							
vadu Zawar Ali Dogar IK SARFRAZ AIN KHOKHAR Karamat Ali	PTI PML(N)	963	4.		7605		2.	Mr. Raza Abbas Qazilbash	PDA	11,035	2.	Ch. Riasat Ali	IND	2,325
Zawar Ali Dogar K SARFRAZ AIN KHOKHAR Karamat Ali	PML(N)				TIAD	83	3.	Mian Muhammad Ashfaq	PPI (MHK)	173	3.	Dr. Mohammad Ali Naqvi	TNFI	30
AIN KHOKHAR Karamat Ali				Mr. Sarfraz Ahmed alias Kula	IND	87	4.	Mian Amjad Ali	IND	162	4.	Rao Iqtedar Ali	IND	29
Karamat Ali		21,676		Mr. Ghulam Hussain	IND	1,667	5.	Rana Zuhair-ul-Hassan	IND	44	5,	Mr. Raza Abbas Qazilbash	IND	8,08
121	PPP	13,388		Mr. Muhammad Ahmed Ondri	IJM	49	6.	Maulana Muhammad Ahmad Qadri	IND	26	6.	Mr. Saleem Akhtar	PAI	1,78
Muhammad Aslam	IND	1,495		Mirza Zahid Hussain	IND	201	7.	Ch. Mohammad Yousaf	IND	5	7,	Mr. Shah Taj Qazilbash	IND	61
Muhammad Ameer	IND	61	8.	MALIK KARAMAT ALI	PPP	22,578					8.	Mr. Mohammad Ahmed Oudri	JUI(D)	78
			9.		PML(N	19,307					9.	Mr. Mohammad Asghar	IND	3.10
				Major (R) Habih Ullah	IND	73					10.	Malik Khadim Hussain	IND	15
				Warraich							11.	Malik Zulfiqar Ali Bara	IND	12.2
												MUHAMMAD MOHSIN		8.11
												Bara		1
	20/2/0	10000000				(e ann	_			22.901	1.000	What Walterman Assirace	1110	38.6
	Valid Rejected	37,858 874				337				167				4
	Total	38,732				46,127				33,968				39,0
tered voters		1,05,388				96,290				88,896				87,8
ntage of votes polled istered voters		36.75%)				(47.90%)				(38.21%)			(4	44,49
1	tage of votes polled	Total reed voters tage of votes polled	Rejected   874	Valid 37.858 Rejected 874  Total 38,732  ered voters 1,05,388 tage of votes polled	Valid 37.858 Rejected 874 Total 38,732  ered voters 1,05.388 tage of votes polled	Valid 87.858 Rejected 874 Total 38,732  ared voters 1.05.388 tage of votes polled	Valid Rejected   37,858   45,790   337     Total   38,732   46,127     ared voters   1,05,388   96,290	Valid Name of voters and specified 1.05.388 Bara 10. Bara Major (R) Habib Ullah 1ND 73  Valid Name of voters 1.05.388 96,290  Bara Major (R) Habib Ullah 1ND 73  45,790 337  Total 38,732 46,127	Valid 37.858 45.790 Rejected 874 337  Total 38.732 46.127  ared voters age of votes polled 45.888 96.290	Valid Najor (R) Habih Ullah IND 73  Valid Rejected 874 45.790  Total 38,732 46.127  ared voters 1,05.388 96,290  unge of votes polled	Valid   37,858   45,790   33,801   Rejected   874   337   167     Total   38,732   46,127   33,968   396,290   88,896   88,896   88,896   89,290   88,896   89,290   88,896   89,290   88,896   89,290   88,896   89,290   88,896   89,290   88,896   89,290   88,896   89,290   88,896   89,290   88,896   89,290   88,896   89,290	Baru   10.   Major (R) Habib Ullah   IND   73   10.	9. Malik Muhammad Ashraf Bara 10. Major (R) Habib Ullah Warraich  10. Major (R) Habib Ullah Warraich  10. Major (R) Habib Ullah Warraich  11. Malik Kadim Hussain Bara 11. Malik Kadim Hussain Bara 12. MALIK SHAH MUHAMMAD MOHSIN 13. Malik Muhammad Ashraf Bara 14. Mian Muhammad Ashraf Bara 15. Malik Muhammad Ashraf Bara 16. Mian Muhammad Ashraf Bara 17. Mian Muhammad Ashraf Bara 18. Mian Muhammad Ashraf Bara 19. Mr. Mohammad Ashraf Bara 10. Malik Malik Malik Muhammad Ashraf Bara 11. Malik Muhammad Ashraf Bara 12. Malik Muhammad Ashraf Bara 13. Malik Muhammad Ashraf Bara 14. Mian Muhammad Ashraf Bara 15. Malik Sulfiqar Ali Bara 16. Malik Salfiqar Ali Bara 18. Malik Muhammad Ashraf Bara 19. Malik Salfiqar Ali Bara 10. Malik Salfiqar Ali Bara 10. Malik Salfiqar Ali Bara 11. Malik Zulfiqar Ali Bara 12. Malik Muhammad Ashraf Bara 13. Malik Muhammad Ashraf Bara 14. Mian Muhammad Ashraf Bara 14. Mian Muhammad Ashraf Bara 15. Malik Salfiqar Ali Bara 16. Malik Salfiqar Ali Bara 18. Malik Muhammad Ashraf Bara 19. Malik Salfiqar Ali Bara 19. Malik Salfiqar Ali Bara 10. Malik Salfiqar Ali Bara 10. Malik Salfiqar Ali Bara 11. Malik Zulfiqar Ali Bara 12. Malik Salfiqar Ali Bara 13. Malik Muhammad Ashraf Bara 14. Mian Muhammad Ashraf Bara 14. Mian Muhammad Ashraf Bara 15. Malik Salfiqar Ali Bara 16. Malik Salfiqar Ali Bara 18. Malik Muhammad Ashraf Bara 19. Malik Salfiqar Ali Bara 19. Malik Salfiq	9. Malik Muhammad Ashraf Bara   10. Major (R) Habib Ullah Warraich   10. Major (R) Habib Ullah Warraich   10. Major (R) Habib Ullah Warraich   10. Malik Khadim Hussain   10. Malik Khadim Hussain   10. Malik Khadim Hussain   11. Malik Zulfiqar Ali Bara   11. Malik Zulfiqar Ali Bara   12. MALIK SHAH   PPP   MUHAMMAD MOHSIN   13. Malik Muhammad Ashraf   11. Malik Muhammad Ashraf   12. Malik Muhammad Ashraf   13. Malik Muhammad Ashraf   14. Mian Muham

	1997				1993				1990			1988		
SL.	Names of contesting cand with party affiliation		Votes polled	SI.			Votes olled	SI. No.	Names of contesting candidat with party affiliation	es Votes polled	SI No		dates	Vote
	PP-132 Lahore-XVII				PP-132 Lahore-XVII				PP-132 Lahore-XVII			PP-132 Lahore-XVII		
Ĺ	Mr. Ijaz Ahmed Deyal	IND	88	Ę.	Mr. Ijaz Ahmud Dial	IND	123	1.	MR. MUHAMMAD III AKRAM BUTT			Mr. Shaukat Ali s/o Muhammad Sultan	PAI	426
	Haji Muhammad Iqbal Ghurki	PPP	10.262	2.	Ch. Muhammad Ismail	IND	471	2.:	Mr. Muhammad Iqbal PE	DA 16,134	2.	MR. SHAUKAT ALI S/o MUHAMMAD SIDDIQUE	PPP	20,19
į.	Haji Muhammad Farooq	IND	487	3.	Ch. Muhammad Akram	IND	186	3.	Mr. Shaukat Ali Butt IN	D 364	3.	Mr. Muhammad Ismail	IND	13
k.	Butt Mr. Saeed iqbal Mayo	PII	485	4.	Ch. Muhammad Ashiq Dial	PML(N)	747	4.	Malik Muhammad Iqhal PA Awan	CT 110	4.	Mr. Muhammad Akram	ПI	18,77
i.	MR. SHAUKAT ALI BUTT	IND	13,665	5.	Dr. Zahid Akram Chaudhary	IND	22	5.	Mr. Muhammad Ashraf IN	ID 47				
	Mr. Ghulam Habib	IND	37	6.	Rana Tajammal Hussain	IND	24							
	Mr. Muhashir Luqman	JUI(S)	17	7.	Mr. Sadiq Ali	IND	8							
	Mr. Mohsin Bilal Ghurki	IND	81	8.	Mr. Muhammad Idrees Butt	IND	49							
	Mr. Muhammad Ashraf	IND	164	9.	Mr. Muhammad Ashraf	IND	182							
0.	Mr. Muhammad Tajamul	IND	72	10.	MR. MUHAMMAD	PPP	19,869							
	Hussain				IQBAL GHURKI									
,	Malik Qadeer Hussain	PML(N)	12,542	11.		IND	16.776							
	Awan		100	12.	Butt Malik Javaid Awan	IND	161							
	Malik Muhammad Ashraf Abbas	IND	135	120	Mank Javana Swan	11412	1301							
3.	Malik Nacem Awan	IND	51	13.	Malik Muhammad Sharif	IND	223							
77.	THE STATE OF THE S			14.	Mian Mustafa Rashid	PIF	2,958							
		Valid	38,086				41.799			41,160				39.5
		Rejected	781				490			300	)			1
			38,867				42,289			41,460	)			39,8
		Total	28,807					_		mm 10.5				77.7
	Registered voters		85,185				79,279			77,814				4.44
	Percentage of votes polled to registered voters		(46.62%)				(53,34%)			(53.28%)	)			(51.28

							_	1990				1988		
1997				1993		Votes	SL	Names of contesting candi	dates	Votes	SI.	Names of contesting candidates with party affiliation		Votes polled
L Names of contesting cand with party affiliation	ACCOUNTS OF	Votes offed	SI. No.	Names of contesting candid with party affiliation		olled	No.	with party affiliation		polled	No.			Provident
with party attribution			_	WWW.				PP-133 Lahore-XVIII				PP-133 Lahore-XVIII		
PP-133 Lahore-XVIII				PP-133 Lahore-XVIII	0.0 8360	27		CH. SHAUKAT ALI	ш	25,775	1.	CH. DEGREEFING LOS	PAI IJI	4,292
** //-	IND	11.847		Children Arthur Camer	IND	37 328	2.	Ch. Shabir Ahmed Khan	PDA	12,602	2.	Suluai Pilit Kasiina	ppp	16,94
Ch. Akhtar Hussain	IND	54	2.	Chaudin's Diagrammes	IND		3.	Mst. Shaista Hina Mirza	IND	486	3.	MR. SHABBIR AHMED	titt	3800
Ch. Zulfiqur Ali Sindhu	IND	79	3.	Chaudhry Shabbir Ahmad	ppp	18,292	12.	Mar dimion i ma				KHAN	IND	1.1
Ch. Mohammad Ashraf	100000	328	4.	Khan Chaudhry Muhammad	IND	47	4.	Syed Shahid Pervaiz	IND	460	:4;	Mr. Muhammad Aslam Khan Niazi	HALK	15.5
Dr. Jawwad Syed	PTI	320		Ramzan Sohal			- 3	ex ct. tid Zehoor	PML(	282				
Dr. Atta Ullah	IND	600	<b>5.</b>	Chaudhry Muhammad	IND	98	5.	Mr. Shahid Zahoor	IND	105				
Raja Mohammad Sharif	IND	200	6.	CHAUDHRY MUHAMMAD MANSHA	PML(N	20,838	6.	Ch. Muhammad Sharif Sindhu	HAD	. 4.5447)				
		10	7.	SANDHU Sardar Adnan Ahmad	IND	2,059	7.	Mr. Abdul Qayyum Pahat	PAT	51				
Syed Rashid Ahmad Shah	IND	67		Khan	IND	1.058	8.	Mr. Muhammad Abdul	IND	19				
Mr. Subhan Khan	PPP	8,882	8.	Mr. Tahir Mehmood				Ghafoor Alwari						
Syed Tahir Sajjad Kazami	IND	1,376	9.	Mr. Muhammad Ishaque Khan	IND	25								
Zunjani		253	10.	Mr. Muhammad Ayuh Khan	PIF	2,301								
Malik Ali Ahmad MR. MOHAMMAD	IND PML(N)		TU:	IVII. IVANIA								2		
MANSHA SINDHU						15.002				39.780				37
	Valid	40,176				45,083 321				270	}			
	Rejected	100000000000000000000000000000000000000				-	-			40,050	)			3
	Total	41,267	-	•		45,404			-	80,24				75
		91,793				87,453				00.24	9"	<u> </u>		(47.
Registered voters Percentage of votes polled to registered voters		(44.95%)				(51.92%)	ř.			(49.91%	)			fav.

	1997				1993				1990				1988		
SI. No.			Votes policd	St. No.			Votes polled	SI. No.			Votes polled	SI No.			Votes
	PP-134 Sheikhupura-I				PP-134 Sheikhupura-I				PP-134 Sheikhupura-I				PP-134 Sheikhupura-1		
1,	Mr. Ejaz Ahmed Schol	IND	9,253	I,	BRIG. (RETD.) ZULFIQAR AHMAD DHILLU	PML(N)	16,909	1.	MR. WAJID ALI KHAN	IJI	30,466	, Į,	Mr. Qurban Ullah Khan	ppp	12,458
2.	BRIG. (RETD.) ZULFIQAR AHMAD DHILLON	PML(N)	17,901	2.	Mr. Javed Butter	IND	719	2.	Mr. Muhammad Gulfam Ashraf	IND	13,165	2.	Mr. Muhammad Gulfam Ashraf	Ш	11,497
3.	Ch, Shahbaz Ahmad Dhillon	IND	125	3.	Mr. Rahat Aman Ullah Bhatti	PPP	15,983	3.	Mr. Mehmood Ahmad	PDA	1,289	3.	MR. NISAR AHMAD	IND	18,042
4.	Ch. Irfan Rasul Bhulla	IND	184	4.	Mr. Muhammad Gulfam Ashraf	IND	86	4.	Mr. Riaz Ahmed	IND	1,055				
5.	Mr. Rahat Amun Ullah Bhatti	PPP	6,841	5.	Mr. Muhammad Nisar Ahmad	IND	3,762		Mr. Muhammad Akram Butter	PAT	250				
6.	Rana Muhammad Sarwat Iqbal	WP	- 236	6.	Mr. Muhammad Nawaz Jathol	PIF	4,612		Mr. Tanweer Hussain	IND	55				
7	Mr. Wajid Ali Khan	PTI	1,884					7.	Ch. Nisar Ahmed Dhelu	IND	22				
		Valid Rejected	36,424 1,256	-+			42,071 280				46,302 495				41,997 410
		Total	37,680				42,351				46,797				42,407
	Registered voters Percentage of votes polled		1,03,628				98,301				99,025				98,897
	to registered voters	(	36,36%)			(4	3.08%)				(47,26%)			17	42.88%)

-	1997	-			1993				1990				1988		
SI No.	Names of contesting can	didates	Votes polled	SI. No.	Names of contesting candi with party affiliation		Votes solled	St. No.	Names of contesting cand with party affiliation		Votes polled	SI. No.	Names of contesting candidate with party affiliation		Votes polled
	PP-135 Sheikhupura-II				PP-135 Sheikhupura-II				PP-135 Sheikhupura-H				PP-135 Sheikhupura-II		
	TE-100 Onemnopor				72 4	IND	20.991	1	CH. UAZ AHMAD	ш	39,919	4.	CH. BASHIR AHMAD	PPP	41,895
1.	Mr. Ijaz Ahmed Chatha	IND	18,622		Mr. Ejaz Ahmad	PPP	26,779		Ch. Bashir Ahmad	PDA	12,168	2.	Ch. Fazal Elahi	PAI	2,430
	Ch. Bashir Ahmad Gujjar	PPP	12,638		CH. BASHIR AHMAD	PPE	20,119	-	Cit. Dianti / Cities						
			72.0		GUJAR	IND	157	3.	Mr. Abdur Rasheed	IND	8,198	3.	Ch. Manzoor Ahmad	IND	425
l.	Haji Muhammad Afzal	IND	85	31	Ch. Mushtaq Ahmad	HAD				- 1			He at the second control of the cont	****	
	Chadhar	-	1979	1981	Haii Abdul Rashid	IND	107	4.	Sh. Muhammad Jamil	IND	5,230	4:	Mr. Khalid Mehmood (Retired)	IND	34
	Syed Zayar Hussain Naqvi	TI	184		Haji Muhammad Umer	MDM	765	5.	Haji Muhammad Aslam	IND	1,637	5.		IND	-34
	SYED ALI ABBAS	PML(N)	28,175	-5	riaji isidhammad Omer	ALMERICA, S							Shah (Retd.)	IND	8,129
	BOKHARI	IND	253	6.	Hafiz Sana Ullah	PIF	580	6.	Mr. Muhammad Sadiq Ali	IND	1.632	6.	Mr. Sher Azam Malik	IND	5,221
	Mr. Muhammad Rafi	NLP	140		Rana Muhammad	IND	309	7.	Mr. Muhammad Sikander	IND	845	7.	Mr. Safdar Ali Dar	11502	Dien't
	Mr. Muhammad Ashiq	NLP	3.543.7	F)C	Usman, Labour Leader				Hayat	120722	ma	100	Sufi Muhammad Tufail, B.A.	IND	3.30)
	Churianwala	IND	113	8.	Mr. Riaz Yazdani	IND	86		Mr. Shafqat Mahmood	IND	499	9.	Mr. Finz Hussain Bhatti (Read.)		49
	Malik Javed Shahhaz Heera	PTI	1,306		Mr. Abdul Ghafoor	IND	79	9.	Mr. Ali Hussain	IND	378	10		IND	
9.	Mian Asif Nazeer	(P_1)	1,	10.	Mian Ali Asghar	IND	62	10.	Mr. Muhammad Rafique	IND	270	111	Chaudhry (Retired)	M.ID	200
										IND	152	11	Mr. Muhammad Boota	IND	641
				11.	Mian Mehmood Ahmad	IND	6,523	11.		IND	84	12	The state of the s	IND	
				12.	Mian Nasir Jahran	PML(N	) 16,912	12.	Ch. Mushtaq Ahmad	IND	53	13		IJI	589
								13.		IND	39	,8445			
								14.	Syed Ali Abbas Bukhari	11812	218				
							42.250				71,104				59,933
		Valid	61.516				73,350				560				824
		Rejected	1873				627							_	Service della
			220 2000				73,977				71,664				60,757
		Total	63,389				Tanke 1.0							_	1 00 00 0
							1,69,214				1,58,838	Ē			1.58.624
	Registered voters		1,79,793												(38,30%)
	Percentage of votes polled		ar arms				(43.72%)				(45.12%)	)			(sames)
	to registered voters		(35.25%)							_					

	1997				1993				1990				1988		
Sl. No.	Names of contesting cand with party affiliation		Votes polled	SL No.	Names of contesting can with party affiliation	mratice.	Votes polled	SI. No.	Names of contesting can with party affiliation		Votes polled	SI. No.			Votes polled
	PP-136 Sheikhupura-III				PP-136 Sheikhupura-III				PP-136 Sheikhupura-III				PP-136 Sheikhupura-III		
1.	Ch. Iftikhar Ahmad Bhangu	IND	14,781	6	Ch. Javid Nasrullah	IND	109	E,	MALIK SARFRAZ AHMAD	m	20,781	L	Mr. Ahmad Saced	IND	191
2.	Ch. Ghulam Nabi Virk	PTI	213	2.	Ch. Muhammad Yousaf Virk	IND	3,777	2.	Malik Hussain Ali Noorka	PDA	17,778	2.	HAJI IFTIKHAR AHMAD BHANGU	IJ	15,910
3.	Haji Malak Iftikhar Ahmad	IND	123	3.	Haji Iftikhar Ahmed Bhangoo	IND	15,937	3.	Chaudhri Jayid Nasrullah	IND	3,590	3.	Mr. Fazal Ahmad	NPP(	K) 2,051
4.	Mr. Riaz Ahmad Khan	IND	792	4.	Mr. Muhammad Rauf	IND	827	4,	Chaudhry Muhammad Abbas	IND	2,961	4.	Malik Bashir Ahmad	IND	109
-	Sardar Abdul Majeeb Khan	IND	505	5.	Malik Sarfraz Ahmed	PML(J)	10.981	5.	Haji Atta Rasool	IND	869	5.	Malik Hussain Ali	IND	10,928
6,	SAHIBZADA MIAN SAEED AHMAD SHAROPURI	PML(N)		6.	MIAN SAEED AHMED	PML(N)		6.	Raja Aftab Hussain	IND	758	6.	Malik Zulfiqar Ali	IND	483
7.	Malik Muhammad Ajmal Sharqpuri	PPP	4,014					7.	Malik Ahmad Saeed	IND	185	7.	Malik Muhammad Ajmal	ppp	12.98.
	Shartpari							8.	Syed Muhammad Afzal Shah	IND	141	8.	Mr. Manzoor Ahmad Bhatti	PND	A 200
								9.	Mr. Nasir Ahmad	IND	133				
								10.	Chaudhry Karim Din Gujjar	IND	20				
		Valid	39,107		74		49,038				47,216				42,863
		Rejecte					432		9		455	ţ:			557
		Total	40,741				49,470				47,671				43,420
	Registered voters		1,09,134				1,08,507				1,06,109				1,05,212
	Percentage of votes polled to registered voters		(37.33%)			(	45.59%)				(44.93%)				(41.27%

										1990				1988		
		1997				1993							615	Names of contesting candidates		Votes
-	SI.	Names of contesting cand		Votes	SL	Names of contesting candi with party affiliation		Votes polled	SI. No.	Names of contesting candid with party affiliation	lates	Votes polled	St. No.	with party affiliation	į	polled
	No.	with party affiliation	p	offed	No.					PP-137 Sheikhupura-IV				PP-137 Sheikhupura-IV		
		PP-137 Sheikhupura-IV				PP-137 Sheikhupura-IV				Charles Constituted	ш	20,762	È	Mr. Muhammad Hanif	IND	243
1		Mr. Akhtar Iqbal Dar	IND	51	1.	Mr. Akhtar Iqbal Dar	PML(J)	204	- An	NAWAZ	IND	15,024	2	HAJI MUHAMMAD	IND	26,405
			IND	32	2.	Mr. Tanveer Hussain	IND	45	2.	Mr. Qaiser Zulfiqur Bhatti			2	NAWAZ Mr. Shahbaz-ul-Haq Siddiqui	PAL	187
- 2			IND	154	3.	Chaudhry Javed Iqbal	IND	493	3.	Mian Abdul Rauf Ch. Ibne Saood Virk	IND PDA	9,803 6,888	4,	Mr. Quisar Zulfiqar Bhatti	PPP	25,739 152
3	41	Ch. Mirai Din Khalid Gujar	PTI	2,413 33,451	4.	Chaudhary Ibne Saud Virk Chaudhary Nazir Ahmad	PIF	156	5.	Mr. Fazal Ahmed Virk	IND	473	5.	Manj		362
		HAJI MUHAMMAD NAWAZ				Virk Haii Muhammad Nawaz	PML(N	1) 28,354	6.	Mr. Shahbaz-ul-Haq	PAT	328	6.	Mr. Muhammad Farooq Malik	IND	
(	б.	Rana Muhammad Iqbal Khan	IND	756	6.		MDM	1,926	7.	Siddiqui Mr. Mushtaq Jamal Pasha	ANP	132	7.	4 4 4 4	IND	228
5	7.	Rana Muhammad Akram	IND	70	7.	Hafiz Muhammad Ishfaq		38	8.	The communication	IND	95	8	Mr. Munawar Hussain	Ш	168
)	8.	Naz Syed Jarrar Hussain Zaidi	IND	48	8.	Sh. Muhammad Ishaq Pressure Cooker Mechanic	IND			d Pi	IND	71		Manj		
	9.	Mr. Shabbir Hussain	PPP(ZAE	3) 967	9.	Mr. Zafar Iqbal Dar	IND	18	9.	Khan		64	į.			
		Shah	PPP(SB)	524	10.	Mr. Gulzar Ahmad Malhi	IJM	226	10.		IND	47				
4	0.	Mr. Tariq Mahmood Awan	IND	497	II.	Mr. Muhammad Arif	IND	90	11.		IND	4.	3			
1	11.	Mr. Qaisar Zulfiqar Bhatti	IND	177	12.	Malik Ishtiaq Ahmad	IND	35			JUP	33	5			
	12.	Mr. Muhammad Ali Virk Malik Ishtiaq Ahmad	IND	140	13.	MALIK MUSHTAQ AHMAD	PPP	29,420		. Maile Milwai Staces	(Noc	rani)				
	14.	Malik Mushtaq Ahmad	PPP	12,197	14.		IND	26								en 40
					_	2000		61,062	į			53,76				53,484 480
			Valid Rejected	51,477 1 1,002				429				VIC.00	_		-	53.96
			-					61.491				54,36	9		_	
			Total	52.479	_			1,37,50	7	J:		1,27,2	35			1.26.82
		Registered voters		1,44,500				(44.72%				(42,739	(i)			(42.55%
		Percentage of votes polled to registered voters		(36.31%)				(44.12%	/.							

1997	-			1993				1990				1988		
Names of contesting candi with party affiliation		Votes polled	SI. No.			Votes polled	SI No			Votes polled	SI		dates	Votes
PP-138 Sheikhupura-V				PP-138 Sheikhupura-V	-			PP-138 Sheikhupura-V				PP-138 Sheikhupura-V		
Ch. Dilawar Hussain Virk	IND	47	Ĩ,	Pir Iftikhar Shah	IND	299	1.	SARDAR MAHBOOB	131	20,274	1.	Mr. Altaf Hussain Cheema	PAI	1.539
Ch. Muhammad Afzal Guru	IND	54	2.	Sardar Mehhooh Hussain	IND	12,068	2.	Mian Mushtaq Hussain	PDA	7,351	2.	Mr. Amir Afzal, Advocate	131	4,992
Mr. Sajjad Haider	IND	5,108	3.		IND	584	3.	Mr. Muhammad Javed	IND	7,250	3.	Ch. Ashiq Hussain (Retd.)	IND	54
	IND	3,993	4.		IND	131	4,	Sheikh Muhammad	IND	4,990	4.	Rana Hamid Saced	PMI	KP 5,906
Saith Muhammad Hanif	IND	22	5.		PML(N	N) 12,139	5.	Mr. Muhammad Ashiq	IND	2,133	5.	Sardar Mehboob Hussain	IND	10,987
Syed Phul Hasan Sahibzada Ghulam Murtaza	IND IND	1,679 155	6. 7.	Mr. Muhammad Bashir	IND IND	136 187	6. 7.	Mr. Muhammad Mohsin Rana Hamid Saeed	IND PAT	552 259	6. 7.	Mr. Mobashar Mahboob (Retd. Mr. Munawar Hussain	) IND	
	IND	128	8.		PPP	18,972	8.	Mr. Maqsood Ali	IND	129	8.		PPP	14,638
	IND	77	9.	Mian Mushtaq Hussain	IND	372						HUSSAIN		
Mr. Muhammad Bashir	PPP(SB)	164		and the second							v			
	IND	7.555												
Mr. Muhammad Hussain	IND	398 350												
MIAN JAVED LATIF	PML(N)	14,125		5										
Dogar		1334-14-15										):		
	Valid Rejected	41,469 1,642				44,888 321				42,938 379				40,095 419
	Total	. 43,111				45,209				43,317				40,514
Registered voters		1,03,609				1,02,024				99,829				99,813
to registered voters		41.60%)				(44.31%)				(43.39%)				(40,59%)
												1800		
			Ŧ	1993				1990				1988		Votes
1997 Names of contesting candis		Votes	SI.	1993  Names of contesting candic with party attribution	Jates P	Votes polled	SI. No.	1990 Names of contesting candi with party affiliation	dates 7		SI.	Names of contesting candidates with party affiliation		Votes polled
Names of contesting candic with party affiliation		Votes offed	No.	Names of contesting candic with party affiliation	dates p		No.	Names of contesting cardi	dates		¥α.	plames of contesting candidates with party affiliation	ī	polled
Names of contesting candic with party affiliation PP-139 Sheikhupura-VI	De	olled	No.	Names of contesting candic with party affiliation PP-139 Sheikhupura-VI	dates p		No.	Names of contesting candi with party affiliation PP-139 Sheikhupura-VI MALIK ZULFIQAR	dates 7	25,656	So.	Names of contesting candidates with party affiliation PP-139 Sheikhupura-VI Haji Nazir Ahmad	IND	polled 8,906
Names of contesting candic with party affiliation PP-139 Sheikhupura-VI Mr, Amjad Áli	IND	offed 228	No.	Names of contesting candic with party affiliation PP-139 Sheikhupura-VI Mr. Javed Asghar Virk		5.505 17.260	No.	Names of contesting candi with party affiliation PP-139 Sheikhupura-VI MALIK ZULFIQAR AHMAD AWAN Haji Nazir Ahmad		25,656 9,449	1. 2.	Names of contesting candidates with party affiliation  PP-139 Sheikhupura-VI  Haji Nazir Ahmad  Rana Fazal-ur-Rehman  Mahmood	IND	8,906 854
Names of contesting candic with party affiliation PP-139 Sheikhupura-VI Mr. Amjad Ali Haji Nazcer Ahmed	IND PPP	228 - 12,006	No	Names of contesting candic with party affiliation PP-139 Sheikhupura-VI Mr. Javed Asghar Virk Haji Nazir Ahmad	PIF	5.505 17.260	1. 2. 3.	Names of contesting candi with party affiliation PP-139 Sheikhupura-VI MALIK ZULFIQAR AHMAD AWAN Haji Nazir Ahmad Syed Tayyah Hussain Shah	IJI IND PDA	25,656 9,449 5,980	1. 2. 3.	Names of contesting candidates with party affiliation  PP-139 Sheikhupura-VI  Haji Nazir Ahmad  Rana Fazal-ur-Rehman  Mahmood  SYED ABDUL LATIF- AHMAD SHAH	IND IND	polled 8,906
Names of contesting candic with party affiliation PP-139 Sheikhupura-VI Mr, Amjad Ali Haji Nazeer Ahmed Mr, Muhammad Latif Ahean	IND PPP IND	228 - 12.006 2,691	No. 1. 2. 3.	Names of contesting candic with party affiliation  PP-139 Sheikhupura-VI  Mr. Javed Asghar Virk  Haji Nazir Ahmad  Syed Athar Ahhas Shah	PIF IND	5.505 17.260	1. 2. 3.	Names of contesting candi with party affiliation PP-139 Sheikhupura-VI MALIK ZULFIQAR AHMAD AWAN Haji Nazir Ahmad Syed Tayyah Hussain Shah Rana Fazal-ur-Rehman	IJI IND PDA PML(Q	25,656 9,449 5,980 ) 3,573	1. 2. 3. 4.	Names of contesting candidates with party affiliation  PP-139 Sheikhupura-VI  Haji Nazir Ahmad  Rana Fazal-ur-Rehman  Mahmood  SYED ABDUL LATIF  AHMAD SHAH  Mian Zia Ullah Zia	IND IND PPP IND	8,906 854 17,421
Names of contesting candic with party affiliation PP-139 Sheikhupura-VI Mr. Amjad Ali Haji Nazcer Ahmed Mr. Muhammad Latif Ahsan MR. MUNIR AHMAD MALIK	IND PPP IND PML(N)	228 - 12,006 2,691 22,444	No. 1. 2. 3. 4.	Names of contesting candic with party attribution PP-139 Sheikhupura-VI Mr. Javed Asghar Virk Haji Nazir Ahmad Syed Athar Abbas Shah Syed Tayyah Hassan Mr. Masood-ul-Haq	PIF IND PPP IND	5.505 17.260 3.921 126	No. 1. 2. 3. 4.	Names of contesting candi with party affiliation  PP-139 Sheikhupura-VI  MALIK ZULFIQAR AHMAD AWAN Haji Nuzir Ahmad  Syed Tayyah Hussain Shah Rana Fazal-ur-Rehman Mahmood Mr. Muhammad Ishtiaq	IJI IND PDA	25,656 9,449 5,980	1. 2. 3. 4.	Names of contesting candidates with party affiliation  PP-139 Sheikhupura-VI  Haji Nazir Ahmad  Rana Fazal-ur-Rehman  Mahmood  SYED ABDUL LATIF- AHMAD SHAH	IND IND	8,906 854 17,421
Names of contesting candic with party affiliation PP-139 Sheikhupura-VI Mr. Amjad Ali Haji Nazeer Ahmed Mr. Muhammad Latif Ahsain Mr. MUNIR AHMAD MALJK Mian Zia Anwar Dogar Mian Muhammad	IND PPP IND	228 - 12.006 2,691	No. 1. 2. 3. 4.	Names of contesting candic with party affiliation  PP-139 Sheikhupura-VI  Mr. Javed Asghar Yirk  Haji Nazir Ahmad  Syed Athar Abhas Shah  Syed Tayyah Hassan  Mr. Masood-ul-Flaq	PIF IND PPP IND	5.505 17,260 3,921 126	No.  1. 2. 3. 4. 5. 6.	Names of contesting candiwith party affiliation PP-139 Sheikhupura-VI MALIK ZULFIQAR AHMAD AWAN Haji Nazir Ahmad Syed Tayyah Hussain Shah Rana Fazal-ur-Rehman Mahanood Mr. Muhammad Ishting Mr. Zulfiqar Ali	IJI IND PDA PML(Q	25,656 9,449 5,980 ) 3,573	1. 2. 3. 4.	Names of contesting candidates with party affiliation  PP-139 Sheikhupura-VI  Haji Nazir Ahmad  Rana Fazal-ur-Rehman  Mahmood  SYED ABDUL LATIF  AHMAD SHAH  Mian Zia Ullah Zia	IND IND PPP IND	8,906 854 17,421
Names of contesting candic with party affiliation PP-139 Sheikhupura-VI Mr, Amjad Ali Haji Nazeer Ahmed Mr, Muhammad Latif Ahsait MR, MUNIR AHMAD MALIK Mian Zia Anwar Dogar	IND PPP IND PML(N)	228 - 12,006 2,691 22,444 84	No. 1. 2. 3. 4. 5.	Names of contesting candic with party attribution  PP-139 Sheikhupura-VI  Mr. Javed Asghar Virk  Haji Nazir Ahmad  Syed Athar Ahhas Shah  Syed Tayyah Hassan  Mr. Masood-ul-Haq  MR. MUNIR AHMAD	PIF IND PPP IND	5.505 17.260 3.921 126	No.  1. 2. 3. 4. 5. 6.	Names of contesting candi- with party affiliation  PP-139 Sheikhupura-VI  MALIK ZULFIQAR AHMAD AWAN Haji Nazir Ahmad  Syed Tayyab-Hussain Shah Rana Fazal-ur-Rehman Mahmood Mr. Muhammad Ishting Mr. Zulfigar Ali  Mr. Nusir Mahmood Javed	IJI IND PDA PML(Q) PAT IND	25,656 9,449 5,980 ) 3,573 175 92	1. 2. 3. 4.	Names of contesting candidates with party affiliation  PP-139 Sheikhupura-VI  Haji Nazir Ahmad  Rana Fazal-ur-Rehman  Mahmood  SYED ABDUL LATIF  AHMAD SHAH  Mian Zia Ullah Zia	IND IND PPP IND	8,906 854 17,421
Names of contesting candic with party affiliation PP-139 Sheikhupura-VI Mr. Amjad Ali Haji Nazeer Ahmed Mr. Muhammad Latif Ahsain Mr. MUNIR AHMAD MALJK Mian Zia Anwar Dogar Mian Muhammad	IND PPP IND PML(N) IND PTI	228 - 12,006 2,691 22,444 1,353	No. 1. 2. 3. 4. 5.	Names of contesting candic with party attribution  PP-139 Sheikhupura-VI  Mr. Javed Asghar Virk  Haji Nazir Ahmad  Syed Athar Ahhas Shah  Syed Tayyah Hassan  Mr. Masood-ul-Haq  MR. MUNIR AHMAD	PIF IND PPP IND	5.505. 17.260 3.921 126 135 4) 20,197	1. 2. 3. 4. 5. 6. 7. 8.	Names of contesting candiwith party affiliation  PP-139 Sheikhupura-VI  MALIK ZULFIQAR AHMAD AWAN Haji Nazir Ahmad  Syed Tayyab Hussain Shah Rana Fazal-ur-Rehman Mahmood Mr. Muhammad Ishtiaq Mr. Zulfiqar Ali  Mr. Nusir Mahmood	IJI IND PDA PML(Q) PAT IND IND	25,656 9,449 5,980 ) 3,573 175 92 51	1. 2. 3. 4.	Names of contesting candidates with party affiliation  PP-139 Sheikhupura-VI  Haji Nazir Ahmad  Rana Fazal-ur-Rehman  Mahmood  SYED ABDUL LATIF  AHMAD SHAH  Mian Zia Ullah Zia	IND IND PPP IND	8,906 854 17,421
Names of contesting candic with party affiliation PP-139 Sheikhupura-VI Mr. Amjad Ali Haji Nazeer Ahmed Mr. Muhammad Latif Ahsain Mr. MUNIR AHMAD MALJK Mian Zia Anwar Dogar Mian Muhammad	IND PPP IND PML(N)	228 12.006 2,691 22.444 84 1.353	No. 1. 2. 3. 4. 5.	Names of contesting candic with party attribution  PP-139 Sheikhupura-VI  Mr. Javed Asghar Virk  Haji Nazir Ahmad  Syed Athar Ahhas Shah  Syed Tayyah Hassan  Mr. Masood-ul-Haq  MR. MUNIR AHMAD	PIF IND PPP IND	5.505 17,260 3,921 126 135 4) 20,197	No.  1. 2. 3. 4. 5. 6. 7. 8.	Names of contesting candi- with party affiliation  PP-139 Sheikhupura-VI  MALIK ZULFIQAR AHMAD AWAN Haji Nazir Ahmad  Syed Tayyab-Hussain Shah Rana Fazal-ur-Rehman Mahmood Mr. Muhammad Ishting Mr. Zulfigar Ali  Mr. Nusir Mahmood Javed	IJI IND PDA PML(Q) PAT IND IND	25,656 9,449 5,980 ) 3,573 175 92 51 12 44,988	1. 2. 3. 4.	Names of contesting candidates with party affiliation  PP-139 Sheikhupura-VI  Haji Nazir Ahmad  Rana Fazal-ur-Rehman  Mahmood  SYED ABDUL LATIF  AHMAD SHAH  Mian Zia Ullah Zia	IND IND PPP IND	8,906 854 17,421 161 14,832
Names of contesting candic with party affiliation PP-139 Sheikhupura-VI Mr. Amjad Ali Haji Nazeer Ahmed Mr. Muhammad Latif Ahsain Mr. MUNIR AHMAD MALJK Mian Zia Anwar Dogar Mian Muhammad	IND PPP IND PML(N) IND PTI	228 12.006 2,691 22.444 84 1.353	No. 1. 2. 3. 4. 5.	Names of contesting candic with party attribution  PP-139 Sheikhupura-VI  Mr. Javed Asghar Virk  Haji Nazir Ahmad  Syed Athar Ahhas Shah  Syed Tayyah Hassan  Mr. Masood-ul-Haq  MR. MUNIR AHMAD	PIF IND PPP IND	5.505 17,260 3.921 126 135 4) 20,197 47,144 424 47,568	1. 2. 3. 4. 5. 6. 7. 8.	Names of contesting candi- with party affiliation  PP-139 Sheikhupura-VI  MALIK ZULFIQAR AHMAD AWAN Haji Nazir Ahmad  Syed Tayyab-Hussain Shah Rana Fazal-ur-Rehman Mahmood Mr. Muhammad Ishting Mr. Zulfigar Ali  Mr. Nusir Mahmood Javed	IJI IND PDA PML(Q) PAT IND IND	25,656 9,449 5,980 3,573 175 92 51 12 44,988 332	1. 2. 3. 4.	Names of contesting candidates with party affiliation  PP-139 Sheikhupura-VI  Haji Nazir Ahmad  Rana Fazal-ur-Rehman  Mahmood  SYED ABDUL LATIF  AHMAD SHAH  Mian Zia Ullah Zia	IND IND PPP IND	8,906 854 17,421 161 14,832 42,174 357
Names of contesting candic with party affiliation PP-139 Sheikhupura-VI Mr. Amjad Ali Haji Nazeer Ahmed Mr. Muhammad Latif Ahsain Mr. MUNIR AHMAD MALJK Mian Zia Anwar Dogar Mian Muhammad	IND PPP IND PML(N) IND PTI  Valid Rejected	228 - 12,006 - 2,691 - 22,444 - 84 - 1,353 - 38,806 1 - 790	1. 2: 3. 4. 5. 6.	Names of contesting candic with party attribution  PP-139 Sheikhupura-VI  Mr. Javed Asghar Virk  Haji Nazir Ahmad  Syed Athar Ahhas Shah  Syed Tayyah Hassan  Mr. Masood-ul-Haq  MR. MUNIR AHMAD	PIF IND PPP IND	5.505 17,260 3,921 126 135 4) 20,197	No. 1. 2. 3. 4. 5. 6. 7. 8.	Names of contesting candi- with party affiliation  PP-139 Sheikhupura-VI  MALIK ZULFIQAR AHMAD AWAN Haji Nazir Ahmad  Syed Tayyab-Hussain Shah Rana Fazal-ur-Rehman Mahmood Mr. Muhammad Ishting Mr. Zulfigar Ali  Mr. Nusir Mahmood Javed	IJI IND PDA PML(Q) PAT IND IND	25,656 9,449 5,980 3,573 175 92 51 12 44,988 332	1. 2. 3. 4.	Names of contesting candidates with party affiliation  PP-139 Sheikhupura-VI  Haji Nazir Ahmad  Rana Fazal-ur-Rehman  Mahmood  SYED ABDUL LATIF  AHMAD SHAH  Mian Zia Ullah Zia	IND IND PPP IND	8,906 854 17,421 161 14,832 42,174 357 42,531
C C I SISISSI I I I I I I I I I I I I I	Ch. Dilawar Hussain Virk Ch. Muhammad Afzal Guru Mr. Sajjad Haider Sardar Mahbooh Hussain Dogar Saith Muhammad Hanif Rahi Syed Phul Hasan Sahibzada Ghulam Murtaza Shazi Mr. Ashiq Hussain Bhatti Mr. Muhammad Arshad Naz Mr. Muhammad Bashir Hinjra Mr. Muhammad Javed Bhatti Mr. Muhammad Hussain Dogar Registered voters Percentage of votes polled	Ch. Dilawar Hussain Virk IND  Ch. Muhammad Afzal Guru IND  Mr. Sajjad Haider IND  Sardar Mahboob Hussain IND  Sardar Mahboob Hussain IND  Sardar Mahboob Hussain IND  Sardar Muhammad Hanif IND  Sahibzada Ghulam Murtaza  Shazi IND  Mr. Ashiq Hussain Bhatti IND  Mr. Muhammad Jassain IND  Mr. Muhammad Javed Bhatti  Mr. Muhammad Javed Bhatti  Mr. Muhammad Hussain IND  Mr. Muhammad Hussain  Mr. Audid Rejected  Total  Registered voters  Percentage of votes polled	Ch. Dilawar Hussain Virk         IND         47           Ch. Muhammad Afzal Guru         IND         54           Mr. Sajjad Haider         IND         5,108           Sardar Mahboob Hussain Dogar Saith Muhammad Hanif Rahibzada Ghulam Murtaza Shuzi         IND         1,679           Sahibzada Ghulam Murtaza IND         155         155           Shazi         IND         128           Mr. Ashiq Hussain Bhatti         IND         77           Naz         IND         77           Mr. Muhammad Bashir         PPP(SB)         164           Hinjra         IND         7,555           Mr. Muhammad Hussain Mr. Mushtaq Ahmad IND         398           Mr. Mushtaq Hussain Dogar         IND         360           Valid Al-(469)         Rejected         1,642           Total         43,111         43,111           Registered voters         Percentage of votes polled         1,03,609	Ch. Dilawar Hussain Virk IND 47 1.  Ch. Muhammad Afzal Guru IND 54 2.  Mr. Sajjad Haider IND 5,108 3.  Sardar Mahbooh Hussain IND 3,993 4. Dogar Saith Muhammad Hanif IND 22 5. Sardia Muhammad Hanif IND 1,679 6. Sahibzada Ghulam Murtaza Shazi IND 155 7.  Shazi IND 155 7.  Mr. Ashiq Hussain Bhatti IND 128 8.  Mr. Muhammad Arshad IND 77 9.  Mr. Muhammad Bashir PPP(SB) 164 Hinjra IND 7,555 Bhatti IND 398 IND 350 IND 398 IND 350 IND 309 IND 300 IN	Ch. Dilawar Hussain Virk IND 47 1. Pir Iftikhar Shah  Ch. Muhammad Afzal Guru IND 54 2. Sardar Mehboob Hussain  Mr. Sajjad Haider IND 5.108 3. Sardar Mukhdoom Hussain  Mr. Sajjad Haider IND 3.993 4. Sh. Muhammad Iftikhar Dogar Saith Muhammad Hanif IND 22 5. Mr. Muhammad Aurang Zeb Syed Phul Hasan IND 1.679 6. Mr. Muhammad Bashir IND 155 7. Mr. Maqsood Ali  Mr. Ashiq Hussain Bhatti IND 128 8. MIAN MUSHTAQ HUSSAIN  Mr. Muhammad Arshad IND 77 9. Mian Mushtaq Hussain Dogar, Advocate  Mr. Muhammad Hussain  Dogar  Valid 41.469  Rejected 1.642  Total 43.111  Registered voters  Percentage of votes polled	Ch. Dilawar Hussain Virk IND 47 1. Pir Iftikhar Shah IND Ch. Muhammad Afzal Guru IND 54 2. Sardar Mehboob Hussain IND Mr. Sajjad Haider IND 5.108 3. Sardar Makhdoom IND Hussain IND 3.993 4. Sh. Muhammad Iftikhar IND Dogar Saith Muhammad Hanif IND 22 5. Mr. Muhammad Aurang PML(I Rahi Zeb Syed Phul Hasan IND 1.679 6. Mr. Muhammad Bashir IND Sahibzada Ghulam Murtaza IND 1.55 7. Mr. Maqsood Ali IND Shazi Mr. Ashiq Hussain Bhatti IND 128 8. MIAN MUSHTAQ PPP HUSSAIN Mr. Muhammad Bashir PPP(SB) 164 Hinjra Mr. Muhammad Bashir PPP(SB) 164 Hinjra Mr. Muhammad Hussain IND 398 IND 398 IND 398 IND 398 IND 398 IND 300 IND 398 IND 300 IND 398 IND 300 IN	Ch. Dilawar Hussain Virk         IND         47         1. Pir Iftikhar Shah         IND         299           Ch. Muhammad Afzal Guru         IND         54         2. Sardar Mehboob Hussain         IND         12,068           Mr. Sajjad Haider         IND         5,108         3. Sardar Makhdoom         IND         584           Mr. Sajjad Haider         IND         3,993         4. Sh. Muhammad Iftikhar         IND         131           Dogar         Saith Muhammad Hanif         IND         22         5. Mr. Muhammad Aurang         PML(N)         12,139           Zeb         Syed Phul Hasan         IND         1,679         6. Mr. Muhammad Bashir         IND         136           Sahibada Ghulam Murtaza         IND         155         7. Mr. Maqakood Ali         IND         187           Shazi         Mr. Ashiq Hussain Bhatti         IND         428         8. MIAN MUSHTAQ         PPP         18,972           Mr. Muhammad Javed         IND         7,555         Bhatti         Mr. Muhammad Hussain         IND         350           Mr. Muhammad Hussain         IND         398         Mr. Muhammad Hussain         PPP         7,614           Dogar         Valid         41,469         44,888         321	Ch. Dilawar Hussain Virk IND 47 1. Pir Iftikhar Shah IND 299 1.  Ch. Muhammad Afzal Guru IND 54 2. Sardar Mehboob Hussain IND 12,068 2.  Mr. Sajjad Haider IND 5,108 3. Sardar Makhdoom IND 584 3.  Bardar Mahboob Hussain IND 3,993 4. Sh. Muhammad Iftikhar IND 131 4.  Dogar Saith Muhammad Hanif IND 22 5. Mr. Muhammad Aurang PML(N) 12,139 5.  Zeb Syed Phul Hasan IND 1,679 6. Mr. Muhammad Bashir IND 136 6.  Sahibzada Ghulam Murtaza IND 1,679 6. Mr. Muhammad Bashir IND 136 6.  Sahibzada Ghulam Murtaza IND 1,679 6. Mr. Muhammad Bashir IND 187 7.  Mr. Ashiq Hussain Bhatti IND 128 8. MIAN MUSHTAQ PPP 18,972 8.  Mr. Muhammad Bashir PP(SB) 164  Hinjra Mr. Muhammad Bashir IND 398 IND 7,555  Bhatti Mr. Muhammad Hussain IND 398 IND 350  Mr. Muhammad Hussain PPP 7,614  Dogar  Valid 41,469 PPP 7,614  Dogar  Valid 41,469 Ageicted 1,642 321  Total 43,111 45,209  Registered voters Percentage of votes polled	Ch. Dilawar Hussain Virk   IND   47   1.   Pir Iftikhar Shah   IND   299   1.   SARDAR MAHBOOB   HUSSAIN DOGAR   HUSSAIN   H	Ch. Dilawar Hussain Virk	Ch. Dilawar Hussain Virk   IND   47   1.   Pir Iftikhar Shah   IND   299   1.   SARDAR MAHBOOB   IJI   20,274	Ch. Dilawar Hussain Virk   IND   47   1.   Pir Iftikhar Shah   IND   299   1.   SARDAR MAHBOOB   IJI   20,274   1.	Ch. Dilawar Hussain Virk	Ch. Dilawar Hussain Virk   IND   47   1.   Pir Iftikhar Shah   IND   299   1.   SARDAR MAHBOOB   III   20,274   1.   Mr. Altaf Hussain Cheema   PAI

	u	IJ
	23	S
	-	•

	1997				1993				1990				1988		
SI. No.	Names of contesting can with party affiliation		Votes polled	S No			Votes polled	SI No		ndidates on	Votes polled	SI.		idates	Vote
	PP-140 Sheikhupura-VII				PP-140 Sheikhupura-VII				PP-140 Sheikhupura-VI	1			PP-140 Sheikhupura-VII		Econoc
	Ch. Iftikhar Ahmad Kisana	IND	247	1.	Ch. Rehmat Ullah Mand	IND	308	ī.	100				one initipara- y ii		
2.	Ch. Sakhawat Ali Manj	IND	194	2		IND	331	2.	MR. ABDUR RASHID	133	24,506	1.	Ch. Safdar Ali	ppp	6.73
3.	Ch. Abdul Rehman	IND	18	3.		IND	35		Rai Ahmad Sueed Khun	PDA	15.830	2.	Ch. Abdul Rehman	IND	2.60
					Goraiya	413.62	33	3.	Mr. Zia Ahmad Khan	IND	3.755	3.	Rana Muhammad Amjad	IND	20
4.	Haji Wajid Ali Khan	WP	2,651	4.		NDA	3400	17	20 73 1 2				Khan (Retired)		2.4
	Rana Zia Ullah	IND	7.944	5			34		Ch. Abdul Rehman	IND	2.235	4.	Rai Ahmed Ijaz Khan	IND	37
6.	Rana Aleem-ud-Din	PPP(SB		6.		IND	154	5.	Mr. Sardar Sarfraz	IND	1,347	5.	Rai Ahmed Saced Khan	III	13,64
	Rai Ejaz Ahmad Khan	PPP	3,096		Mr. Zahid Rafique Mughal	IND	20,269	6.	Mr. Abdul Ghani	IND	487	6.	MR. SAFDAR-UL-HAO	IND	22,50
	Rai Sarfraz Ahmad Khan	IND	609	- 8.	Mr. Sardar Sarfraz	IND	125	7.	Rai Ijaz Ahmad Khan	IND	364	7.	Mr. Tallat Rauf	PAI	
	The state of the s	31342	00.02	o.	Mr. Sardar Sartraz	PML(N)	7,856	8.	Rana Muhammad Amjid	IND	223		Mirza Muhammad Ishaq		84
0	Mr. Riaz Ahmad Virk	KT	266	500	Wall 8 10 10 20				Khan			0.	(Retired)	IND	2.18
	Sardar Sarfraz Dogar			9.	Mr. Saeed-ul-Haq	IND	16.207	9.	Mr. Nausher Khan Bhatti	IND	207		Malik Muhammad Nazim	William Inc.	
	Sardar Abdul Rashid	PML(N)		10,		IND	59		Mr. Riaz Ahmad Virk	PAT	171	136	Marik Muhammad Nazim	NPP(I	K) 1,24
	Dogar	IND	154	130	Mr. Tallat Rauf	IND	20		Mr. Ali Muhammad	IND	101				
	Sardar Magsood-ul-Hag	NATIONS!	5400	(552)	99 - COLUM- 1995 - C					** ***	33930				
	Dogar	IND	79	12.	Mr. Abdul Rashid Dogar	PML(J)	864	12.	Ch. Amir Ali Bhatti	IND	87				
		are the							30. 20.	11112	0.7				
	MR. SAEED-UL-HAQ	IND	14.958	13.	Mr. Farooq Akram	ppp	5.243	13.	Rana Zia Ullah Khan	IND	1000				
	DOGAR				Cheema				Runa Zila Ghan Khan	IND	38				
	Syed Ajmal Hussain Naqvi	IND	27()	14.	Mr. Muhammad Nasir Javid	IND	60	14.	Mr. Farman Ali Bhatti	***					
	Mr. Abdul Waheed Khan	IND	3,790	15.	Mr. Magsood-ul-Hag	IND	32	35.50	Mt. Parman All Bhatti	IND	31				
	Mr. Muhammad Saleem	IND	55	16.		IND	103								
	Joraya				The state of the s	11412	134.5								
7 1	Mr. Muhammad Umer	SNP	300												
I	Draz														
. 1	Mirza Muhammad Ishaque	IND	25												
. 1	Mian Muhammad Iqbal	IND	107												
		Valid	43,131				51,7(X)			_					
		Rejected	1,555				419				49,382				50,338
							419				398				886
		Total	44,686				52,119				49.780			23	51,224
	legistered voters ercentage of votes polled	į	.14,945			- 1,	10,641				1,08,230				
	o registered voters	6.2	88.87%)								-31.01.00000			1.0	08.193
		(7	10.07.20)			(4)	7.11%)				45,99%)				.35%)

									1990				1988		
	1997				1993	TORUM /	Votes	SI.	Names of contesting candid	Intes	Votes	SI.	Names of contesting candid with party affiliation	lates	Votes policd
1	Names of contesting candi	Manager Co.	Votes polled	St. No.	Names of contesting candid with party affiliation			No.	with party affiliation		palled	No:			100
0.	with party affiliation	_	Marray .		PP-141 Sheikhupura-VIII		<b>T</b>		PP-141 Sheikhupura-VII1				PP-141 Sheikhupura-VIII		·
	PP-141 Sheikhupura-VIII	•				IND	14,142	ŭ.	MIAN ZAHID YASIN	IND	17,978	. b.	MR. ZIA AHMAD KHAN	IND	15,845
	Mr. Khalid Pervaiz	PTI	1,270	3.	Rana Talu Iftikbar Hussain	PML(N		2.	Mr. Abdul latif Anwar	131	13,582	2.	Mr. Muhammad Arshad	IND	177
	Rana Muhammad Arshad	IND	4,357	2.	MR. ZIA AHMED KHAN				Mr. Nazir Ahmad Mallhi	PDA	9,153	3.	Sahi Mr. Masood Arshad	IND	5,388 15,225
	MR. ZIA AHMAD KHAN	PML(N)	24.234	3.	Mr. Zafar Iqbal Mr. Muhammad Asif	MDM	336 772	4.	Mr. Muhammad Arshad	IND	7,047	4.	Mian Zahid Yasin	131	
50	Mr. Falak Sher	IND	273	4.	Siddiqui	IND	469	5.	Sahi Mirza Muhammad Amin	IND	2,711	5.	Mian Shamim Haider (Retired)	IND	98
	Mr. Muhammad Arshad Sah	IND	55	5.	Mian Zahid Yasin		16,277	6	Baig Mr. Muhammad Akram	IND	1,332	6.	9 44 7	ppp	14,212
	Mr. Muhammad Akram	IND	5,645	6.	Mian Shamim Haider	PPP	1064.0	-	Ramay Rai Ijaz Khan	IND	435				
	Ramay	IND	215					- 0	Malik Muhammad Riaz	PAT	184				
	Mirza Muhammad Amin Mr. Murid Hussain Kazim	PPP(SI						1956	Khan alias Muhammad Riaz Ahmad						
7.	Malhî							9.	Mr. Muhammad Hamayon	IND	113				
9.	Maj. (Retd.) Mian Zahid Yasin Sitara-e-Jurrat	PPP	8,647					10.	Asif Khan Mian Abdul Majeed	IND	59				
	Yasin Sidita-e-Juriai						56,168	-			52,594				50,945
		Valid	45,359 gd 1,365				455				417				51,388
		Reject					56,623	Π			53,011				
		Total	46,72				1,19,803	T			1,15,363				1.15,313
	Registerede voters		1,25,99	2			(47,26%)			-	(45.95%)	E			(44,56%
	Percentage of votes polled to registered voters	E	(37,08%	)			(43,20%)								

	1997				1993				1990				1988		
SL No.	Names of contesting car with party affiliation		Votes polled	SI No			Votes polled	Si No.			Votes polled	Si	Names of contesting on		Vote polici
	PP-142 Sheikhupura-IX				PP-142 Shelkhupura-IX				PP-142 Sheikhupura-IX				PP-142 Sheikhupura-IX		4
	Al-Haaj Ch, Shafqar Hayat Virk	EII	1.509	t.	Rai Manzoor Hussain Kharal	IND	1,692	1.	MR. SHAJIID MANZOOR GILL	131	30,147	L	Mr. Anjum Sohail	NPP(K)	1.645
	Mr. Javed Manzoor Gill	**.542.	198	2.	MR. MUHAMMAD AKBAR SHAH	bbb	23,151	2	Syed Muhammad Akhar Shah	PDA	16.791	2.	Mr. Bashir Alimad	IND	(38)
	Ch. Islam-ud-din Marhail	PPP(ZA		3,	Mehr Shahid Manzoor Gill	PML(N	23,109	31	Ch. Muhammad Yaqooh s/o Rehmat Ali	IND	1,004	3.	Rai Mahmood Hussain	IND	3,857
	Ch. Habih Ullah Virk	PQT	103	d.	Mr. Nasrullah Khan Wattu	blh	4.157	4.	Sh. Muhammad Arif	IND	583	4.	Rai Mansah Ali	IJI =	12,212
	Syed Muhammad Akhar Shah	PPP	13,373					5.	Mr. Tariq Mahmood	PAT	562	5.	SYED AKBAR SHAH	PPP	13,975
	MR. SHAHID MANZOOR GILL	PML(N)	28,904					6	Mr. Anjum Sohail	IND	308	6.	Mr. Tariq Mahmood	IND	6,372
76	Mr. Ghafoor Bhatti	PPP(SB)	1,309						Ch. Mulanimad Yaqoob	IND	127	· 7.:	Mr. Muhammad Abdullah	JAHP	5.163
	Mirza Wasif Burg	AQP	485					8.	s/o Ghulam Nabi Syed Ghulam-ur-Rasool	IND	401	8	Mr. Noor Muhammad	IND	51
)	Malak Muhammad Zubair	IND	2.145						Shah						. pri
		Valid Rejected	48,636 1,158				52,009 339		) II		49,562 405				44,629
		Total	49,794				52,448				49,967				698
	Registerede voters		26.583				22,208				1.13.322	_			45,327
	Percentage of votes polled to registered voters	36	39(336)			rd	2,929 )							1	.13,373
						52	euseud()				(44.1)9%)			- (3	9.98%)



	1997				1993				1990				1988		
SI.	Names of contesting can with party all litation		Votes polled	SI.			Votes polled	SI. No.	Names of contesting cam with party affiliation		Votes polled	SI. No.			Voles polled
	PP-143 Sheikhupura-X				PP-143 Sheikhupura-X				PP-143 Sheikhupura-X				PP-143 Sheikhupura-X		
Ü	Mr. Ashraf Ali Javaid	SI	257	I.	Mr. Khadim Hussain Khan	IND	50)	<u>Re</u>	MEHR SAEED AHMAD ZAFAR	Ш	31,328	15	Mr. Ijaz Hussain (Retired)	IND	97
2.	Haji Shaikh Muhammad Idrees	PPP	3,566	2.	Rai Asghar Ali Bhatti	PML(	N) 19,637	2.	Rai Sarwar Khan	PDA	15,810	2.	Mr. Burkat Ali Ghayyur	PPP	6,307
3.	Dr. Muhammad Iqbal Tabasum	PTI	460	3.	Rai Maratah Ali Khan	PIF	913	3.,	Mr. Muhammad Yousuf	IND	596	$\mathcal{X}_{c}$	Pir Mehdi Zaman Shah	IND	132
4.	Mr. Zulfiqar Ahmad Nani	IND	2.152	4.	Surdar Muhammad Anwar Ahmad Khan	IND	87	4,	Mr. Zaman Khan	PAT	190	4,	Chaudhry Bashir Ahmad	IND	6,096
5.	Rana Khadam Hussain	MHITI	146	5.		IND	196	5.	Mr. Muliammad Hassan	IND	97	5.	Chaudhry Mushtaq Ahmad	PAI	3,163
6.	Rai Asghar Ali Khan	IND	11,216	6.	Mr. Muhammad Arif Sheikh	IND	44	6.	Mehr Rang Ilahi	IND	51	6.	Sardar Muhammad Anwar Ahmad Khan	IND	4,878
7.	Rai Sarwar Khan Kharal	PPP(ZA)	B) 788	7.	Malik Mehammad Siddique	IND	84					7.	MR, SAEED AHMAD ZAFAR	111	18.274
8.	Rai Saleem-ur-Rehman Bhatti	PTInglal	34	8.		PML(	J) 28,215					8_	Mahr Rung Ilahi	IND	6,172
	Maahar Rang Elahi Mr. Muhammad Ishfaque	IND	96 755		TREESPACES (ZUIN) (YMN)										
11.	Bhatti MALIK ZULQARNAIN	PML(N)	12,648												
12.	DOGAR Mehar Sacod Ahmad Zafar	IND	11.029												
		Valid Rejected	43.147 1.807				49,226 632				48,072 398				45,119 472
		Total	44,954				49,858				48,470				45,591
	Registerede voters		1,20,947				1,16,310				1,03,907				1,04,654
	Percentage of votes polled to registered voters	- (	37.16%)				(42,87%)				(46,65%)				(43,56%)

					1993		-		1990				1988		
Sti	Names of contesting cand		Votes	SL No.	Names of contesting candi with party affiliation		Votes polled	SI. No.	Names of contesting cand with party affiliation		Votes polled	Sl. No.	Names of contesting car with party affiliation		Votes polled
No.	with party affiliation		fronter						PP-144 Sheikhupura-XI				PP-144 Sheikhupura-XI		
	PP-144 Sheikhupura-XI				PP-144 Sheikhupura-XI			9	AGHA GHULAM	ÜΪ	26,338	1.	Agha Ghulam Haider	IND	9,436
la g	Agha Raza Haider	IND	131	Ĺ,	Agha Ghulam Haider	PML(N	) 14,670	els:	HAIDER		16,397	2	RANA SHAUKAT	PPP	11,776
5	AGHA GHULAM	PML(N	16,997	2.	Rana Shankat Mehmood	PPP	7,559	2.	Rana Muhammad Afzal Khun	IND		-	MEHMOOD		8,206
	HAIDER	UNA	289	3.	RANA MUHAMMAD	IND	15,463	3.	Ch. Manzoor Ahmad	IND	938	3.	Rana Muhammad Afzal Khan	nı	
	Ch. Muhammad Sharif		685	4.	AFZAL KHAN Rai Sajjad Ahmad Kharal	IND	158	4	Mian Allah Ditta	IND	407	42	Rana Muhammad Azeem Khan	PAI	1,076
4.	Rana Jamshaid Ali Khan	IND				IND	182	5.	Rana Shaukat Mahmood	PDA	400	5.	Rai Haji Muhammad	IND	5,924
5.	Rana Muhammad Afzal Khan	IND	9,323	5.	Rai Talib Hussain				Mehr Rang Italii	IND	80	6.	Hayat Khan Mr. Abdul Jabbar	IND	682
6.	Rana Muhammad	IND	33	6:	Rai Muhammad Aslam Khan	IND	253	6.		IND	55	71	Malik Akhar Ali Awan	IND	3,113
7.	Zulqarnain Khan Rana Munir Ahmad Khan	IND	145	7.	Rai Muhammad Hayat Khan Kharal	IND	36	7,0	Mr. Khizar Hayat Waraich	TINES	20	(69	THAT IS NOT THE OWNER.		
	Rui Muhammad Aslam	IND	6,546	8.	Syed Ijaz Hussain Shah	IND	26								
8.	Khan	PPP	4,425	- 9.	Mr. Asim Hameed	IND	3,922								
9.	Syed Ejaz Hussain Shah	1056		10.	Mr. Muhammad Nazir Malik Akhar Ali	IND	169 36								
				11.	Mehr Rang Elahi Padhyar	IND	59					_			(0.012
		Valid	38,574				42,533				44,615 396	2			40,213 606
		Rejec					368			-		-			40,819
		Total	40,064	Ų.			42,901				45,011	-			1.16.465
	WE STATISTANCE		1.27.60	V			1,23,863				1,15,421				
	Registerede voters Percentage of votes polled						(34.64%)				(39,00%)				(35.05%)
	to registered voters		(31.39%	77											

т	1997				1993				1990				1988		
SI.	Names of contesting can with party affiliation		Votes polled	Sl. No.	Names of contesting can with party affiliation		Votes polled	SI. No.	Names of contesting cano with party affiliation		Votes polled	SL. No.	Names of contesting can with party affiliation		Votes polled
	PP-145 Kasur-l		14		PP-145 Kasur-I				PP-145 Kasur-I				PP-145 Kasur-I		
Ł.	Mr. Basit Jehangir Shaikh	IND	1.070	'n.	Mr. Muhammad Saeed Maan	PPP	28.289	Ā,	HAJI GHULAM SABIR	UI	28,702	L	Ch. Surdar Muhammad	IND	255
	Mr. Tanveer Hussain	ANP	270	2.	Mr. Muhammad Nacem	IND	560	2.	Ch. Muhammad Saced	PDA	18,292	2.	Ch. Muhammad lqbal (Retired)	IND	423
3.	Shaikh HAJI GHULAM SABIR	PML(N)	31,272	3.	Haji Ali Muhammad	IND	2,687	3.	Miss Robina Ansari	IND	6.151	3.	Ch. Muhammad Saced	IND	10.417
4.	ANSARI Haji Mohammad Shafi	IND	83	4.	HAJI GHULAM SABIR	PML(N)	30,733	4.	Ch. Muhammad Arif	IND	922	4.	Haji Javaid Akhtar	IND	1,426
5.	Ansari Mr. Hassan Jawad Butt	IND	339	5,	Mr. Habibullah Khan	IND	121	5.	Mr. Sardar Muhammad	IND	422	5.	HAJI GHULAM SABIR	133	29,98
6.	Advocate Mr. Khan Ayaz Ahmed	IND	10.958	6.	Sh. Fazlur Rehman	IND	137	6.	Mr. Khalid Mahmood alias Dr. Amber Shahzada	IND	322	6.	Mr. Khushi Muhammad	IND	44
	Khan Syed Yousaf Ali Shah	IND	47	7.	Sahibzada Khizar Hayat Khan	IND	90	7.	Mr. Muhammad Iqbal	IND	149	7.	Mr. Sarfraz Ahmad	ppp	9.71
8.	Mr. Fayyaz Ahmed Kasuri	IND	270		Patron			8.	Mulik Muhammad Ashiq	IND	32	- 8.	Sahibzada Khizer Hayat Khan	IND	26
9;	Miss Rubina Ansari	ppp	3,803									9.	Mr. Farakh Mehmood Azhar	PAI	1,93
												10,	Mirza Muhammad Younis	IND	20
		Valid Rejected	48,112 1 979				62,617 434				54,992 400				55,06 45
		Total	49,091				63,051				55,392		-		55.52
	Registerede voters		1.31.244	T			1,26,408	1			1,20,937				1,20,65
	Percentage of votes polled to registered voters		(37.40%)				(49,88%)				(45.80%)				(46.02%

	1997				1993				1990				1988		
SI No.	Names of contesting can with party affiliation		Votes polled	SI. No.	Names of contesting cand with party affiliation		Votes polled	St. No:			Votes polled	SL No.	Names of contesting c with party affilia		Votes polled
	PP-146 Kastır-II				PP-146 Kasur-II				PP-146 Kasur-II			4	PP-146 Kasur-II		
1.	Ch. Muhammad Nagern Antin Advocate	IND	347	L.	Haji Sardar Khan	IND	22,360	1.	HAJI SARDAR KHAN	IÜ	26,362	i.	Ch. Barkat Ali	PAI	11,502
2	Sardar Rashid Ahmed	IND	1,179	2.	Hafiz Zubair Ahmad Zaheer	PML(N)	2,584	2.	Sardar Muhammad Hussain	PDA	24,908	2.	HAJI SARDAR KHAN	III	25,168
3.	Sardar Liagat Ali Dogar	IND	930	3	Mr. Rashid Ahmad Khan	IND	888	3.	Mian Mukhtar Ahmad	IND	2,799	3.	Sardar Liagat Ali	PPP	13:271
4.	Sardar Muhammad Jehangir Dogar	PTI	279	4.	Sardar Ghulum Hussain Dogar, Advocarw	IND	187	4.	Mr. Rashid Ahmad Khan	IND	1,708		Sardar Muhammad Hussain (Retired)	IND	661
5.	Sardar Muhammad Hussain Dogar	PPP	13,064	5.	SARDAR MUHAMMAD HUSSAIN DOGAR, ADVOCATE	PPP	31.874	5.	Mr. Sardar Ali	IND	588		trissain (izelitet)		
6.	Mr. Saced Ahmed Khan	IND	273	6.	Mr. Muhammad Yamin	IND	204	6	Sardar Asif Ahmad Ali	IND	528				
7)	Mr. Mujahid Muhammad Yaqoob	IND	786						Mujahid Muhammad Yaguh Shahid	IND	325				
8.	Mr. Muhammad Hanif Khan	IND	377					8.	Sardar Munawar Hussain	IND	93				
9.	MALIK RASHID AHMED KHAN	PML(N)	32,966					9.	Sufi Muhammad Shafique Akram Ansari	IND	40				
		Valid	50.201				58.097				57.351				an and
		Rejected					460				573				50.602 513
		Total	51,214				58,557				57,924				51,115
	Registerede voters		1,26,841			I	,19,947				1,16,279				1,16,242
	Percentage of votes polled to registered voters	i	40,37%)			(4	8.82%)				(49.81%)				(43,97%)

	1997				1993				1990				1988		
SI.	Names of contesting can-		Votes polled	SI.	Names of contesting cand with party affiliation		Votes	SI. No.	Names of contesting candi with party affiliation	dates	Votes polled	Sl. No.	Names of contesting candid with party affiliation	intes	Votes pelled
-	PP-147 Kasur-III	- 6			PP-147 Kasur-III				PP-147 Kasur-III				PP-147 Kasur-III		
	Ch. Muhammad Ilyas	IND	8,554	Į.	Mr. Bashir Ahmad Bhatti alias Major Bhatti	IND	156	Ι.	CH. MUHAMMAD ILYAS KHAN	IND	12,632	Ë	Ch. Hakim Ali	PPP	571
2.	Khan Haji Muhammad Siddique	ppp	405	2.	Ch, Muhammad Ilyas Khan	PML(J)	22,269	2,		IJI	10,011	2.	Ch. Mohammad Ashrat'	IND	8,811
	alias Shadi Khan Mr. Hassan Ali Khan	b.Ll	1.936	3_	CH. MUHAMMAD HANIF KHAN	PML(N	23,576	$3_{\circ}$	Ch. Muhammad Hanif Khan	IND	9.298	3.	CH. MUHAMMAD ILYAS KHAN	IND	10,530
			W 100 1 W	-	Syed Hussan Askari	IND	2,607	4.	Sved Hasan Askari	PDA	7,955	4.	Rai Muhammad Ashraf Khan	IND	67
£. :	MR. TARIQ HAKIM ALI Mr. Muhammad Ibrahim	IND	9,885 340		Mian Muhammad Ismail	PIF	116	5.	Mr. Hasan Ali Khan	IND	4,574	- 5,	Surdar Sultan Ahmad Khan (Retired)	IND	6
	Anjum	10000001	979					6.	Malik Shafat Hussain	IND	1.135	fo.	Syed Hassan Askari	IND.	9.74
	Mr. Muhammad Alial Khan	IND	267					7	Mr. Shahid Ahmad	IND	286	7.	Mr. Kamal-ud-Din Kamal	113	9.46
								8.	Rao Mushtan Ahngal	IND	148	8.	Mr. Muhammad Hanif Khan (Retired)	IND	28
								9	Mr. Farzur d Ali	IND	145	9.	Mr. Muhammad Zubair Alimad	IND	1.6
								10.	Mr. Muhammad Ashraf	IND	117	10.	Mr. Muhammad Shafique Akram (Retired)	IND	
								633	Mr. Muhammad Altaf Khan	IND	67				
								12.	Mr. Muhammad Abdul Ghafoor Alvari	IND	54				
							48,724				46,422				41.8
		Valid Rejecte	21.387 d 704				605				426	_			4
		Total	22,091				49,329				46,848				42.3
	Registerede voters		96,440				92,159				88.120				1.88
	Percentage of votes polled to registered voters		(22.90%)				(53.53%)				(53.16%)				(48.03

	1997				1993				1990				1988		
SI.			Votes polled	SI. No.			Votes polled	SI. No.	Names of contesting can with party affiliation		Votes polled	SI.			Votes
	PP-148 Kasur-IV				PP-148 Kasur-IV				PP-148 Kasur-IV				PP-148 Kasur-IV		
Į,	Mr. Imtiaz-ul-Hassan	IND	659	ĮĮ.	Mr. Basit Jehangir Sheikh	ppp	1,507	4.	SARDAR TUFAIL AHMAI	DUI	24.135	ţ,	Ch. Hakim Ali	IND	216
2.	Ch. Jamil Ahmed Sindhu Advocate	IND	117	2.	Sardar Raza Elahi	IND	. 86	2,	Sardar Muhammad Sharif	PDA	18,623	2.	Haji Muhammad Aslam Kha	ppp	14,369
3.	Haji Javaid Akhtar	IND	$\bar{1},800$	3,	Sardar Tufail Ahmed	PML(N)	21,900	3.	Sardar Sher Alam Khan	PDP	1,229	3.	Rao Muhammad Shamshad Khan	PAI	3,413
4.	Sardar Riaz Ahmed	IND	276	4.	SARDAR MUHAMMAD SHARIF	IND	24,144	4.	Professor Abdul Hakeem Saif	IND	767	4.	Sardar Sher Alam Khan	PDP	132
5.	Sardar Shaukat Ali Dogar	IND	788	5.	Sheikh Rafique Qamar	IND	95	5.	Ch. Muhammad Altaf Khan	IND	169	5.	SARDAR TUFAIL AHMAD KHAN	IJ	21,091
6.	SARDAR TUFAIL AHMAD KHAN	PML(N)	23,891	6.	Mr. Muhammad Hussain	IND	189	6.	Mr. Muhammad Abdul Ghafoor Alvari	IND	44	6.	Syeda Niloufer Mehdi	IND	1,145
7.	Sardar Muhammad Sharif	PPP	16,756	7.	Mr. Masood Ahmed Zafer	PIF	622					7.	Malik Wigar Ahmad Khan Naul	IND	1,638
8.	Mr. Muhammad Ali Dogar	IND	118	8.	Malik Muhammad Saddique Khalid	IND	35						Khair ivadi		
9,	Malik Waqar Ahmed Khan Naul	IND	83	ń.											
10,	Mian Muhammad Hussain Javaid	IND	65												
Ηz	Mr. Nasir Iqhal Gori	PII	503												
		Valid Rejected	45,056 1,393				48,578 279				44.967 378	i i			42,004
		Total	46,449				48,857				45,345				42,476
	Registerede voters		1,01,695				95.372				90,837				90,778
	Percentage of votes polled to registered voters	9	(45.67%)			0	51.23%)				(49.92%)				(46.79%)

	1997				1993				1990				1988		
S	Names of contesting can with party affiliation		Votes polled	SI.			Votes polled	SI. No.	Names of contesting car with party affiliation		Votes polled	SI. No.	Names of contesting can with party affiliation		Votes polled
	PP-149 Kasur-V				PP-149 Kasur-V				PP-149 Kasur-V				PP-149 Kasur-V		
1.	Chaudhry Sahih Din	PTI	715	1.	Rana Fiaz Ahmad Khan	IND	279	1.	RANA PHOOL MUHAMMAD KHAN	IJΙ	41,611	i.	AL-HAJ RANA POOL MUHAMMAD KHAN	uı	29,453
2.	Chaudhry Fazal Haq Gujjar	IND	1,271	2.	RANA MUHAMMAD IQBAL KHAN	PML(N)	31,457	2.	Rana Sarboland Khan	PDA	6,628	2.	Rana Muhammad Hayat Khan	IND	436
3	Rana Fayyaz Ahmad Khan	IND	315	3	Syed Zakir Hussain Shah	UM	141	3.	Ch. Noor Muhammad	IND	1,293	3.	Rana Muhammad Arif	IND	243
4,	RANA MUHAMMAD IQBAL KHAN	PML(N)	35.049	4.	Malik Muhammad Aslam	IND	705	4.	Rana Muhammad Iqbal	IND	291	4.	Rao Fazal-ur-Rehman	ppp	4,961
	Sardar Muhammad Arif Dogar	PML(J) (Chatha)	14.454	5.	Malik Mehr Din	PML(J)	29,062	5.	Rana Sharafat Ali Khan	IND	282	5.	Syed Akhtar Hussain Shah	IND	Ĥ.
î.	Malik Ashiq Hussain Awan	PPP	485					6.	Sardar Pervaiz Hassan	IND	200	6.	Syed Zakar Hussain Shah	IND	23
7.	Malik Mumtaz Hussain Awan	IND	45									7.	Malik Mehr-ud-Din	PAI	16,33
		Valid Rejected	52,334 1,038				61,644 559				50,305 259				\$1.770 595
		Total	53,372				62,203				50,564				52,371
	Registerede voters Percentage of votes polled		1.39.676				1,23,952				1,11,024				1,10,50
	to registered voters		(38,21%)			(	50.18%)				(45,54%)				(47.39%

	1997				1993				1990				1988		-
Sl.	Names of contesting can with party affiliation		Votes polled	Si			Votes polled	Si. No.			Votes polled	St. No.			Virtes
	PP-150 Kasur-VI				PP-150 Kasur-VI				PP-150 Kasur-VI				PP-150 Kasur-VI		1000
1.	Mr. Pervaiz Ahmed Khan	ELI	138	E	Haji Ch. Badar-ud-Din	PML(N	1) 20,761	És	SARDAR MUHAMMAD ARIF	111	25,245	E.,	Ch. Muhammad thrahim	PAI	12,012
	Ch. Saeed Akhter Khan Rudhi	IMD	800	2.	Haji Mukhtar Ali	IND	63	2.	Haji Ch. Baddar Din	IND	18,906	2.	Khan SARDAR MUHAMMAD ARIF	131	23,933
	Ch. Muhammad Ishaq (Retired)	IND	316	3.	Sardar Pervaiz Hassan	IND	274	3.	Mulik Ashiq Hussain	PDA	8,946	3.	Syed Sajjad Nasir Mehmood Jafri	IND	1.58
	Ch. Muhammad Aslam Advocate	IND	183	4,	Syed Tayyub Mahmood Jaffari	IND	3.763	4.	Mr. Sardar Muhammad Suleman	IND	1,302	4.	Syed Shabbir Ahmad Hashmi	IND	104
	RANA MUHAMMAD HAYAT KHAN	PML(N)	29,435	5.	SARDAR MUHAMMAD ARIF	PML(J)	30,740	5.	Malik Mahboob Alam	IND	355	5.	Syed Tayyob Hussain Jafri	bbb	11,784
	Sardar Perviaz Hussain Nakai	IND	464	6.	Mr. Muhammad Khalil Zaigum	HM	219	6.	Mr. Muhammad Sarwar	IND	146	6.	Mr. Ghulam Hussain	IND	44
	Sardar Muhammud Arif Nakai	PML(1) (Chatha)	17,281	7.	Malik Munutaz Hussain Awan	IND	30	7.	Malik Muhammad Nawaz	IND	[43				
	Kanwar Shaukat Mahmood	IND	87	8.	Malik Mahboob Alam	IND	25	8.	Malik Safdar Hussain	IND	(29)				
9.	Mr. Muhammad Anwar	IND	155	9.	Mr. Nazir Ahmad Naz	IND	730	0	Mr. Muhammad Abbas	IND	38				
0.	Malik Ashiq Hussain Awan	IND	209						Part Patrial Hillag Patriags	10.60%	-10				
11.	Malik Mahboob Alam	IND	251												
	Malik Mumtaz Hussain Awan	IND	26											×	
		Valid	491345				56,605						3	_	
		Rejected					398				55,210 543				48,035 496
		Total	50,326				57,003				55,753				48,53)
	Registerede voters Percentage of votes polled		1.18.316				1,15,480			Die.	1,08,362				1,08,283
- 1	o registered voters	(	42.53%)				49.36%)				(51.45%)				(44,82%)

	1997				1993				1990				1988		
No			Votes polled	SI No			Votes polled	SI. No.	Names of contesting cand with party affiliation		Votes polled	Sl.	Names of contesting cane with party affiliation		Votes polled
	PP-151 Kasur-VII				PP-151 Kasur-VII				PP-151 Kasur-VII				PP-151 Kasur-VII		
L	PIR MUKETAR AHMAD	PML(N)	28,819	IJ,	Peer Mukhtar Ahmad	PML	N) 25,860	Jag.	MR. MUKHTAR AHMAD	Ш	28,348	Ti.	Ch. Muhammad Yaqoob Sidhu	IND	163
2. 3.	Ch. Muhammad Taqi Rana Abdul Shakoor Khan	IND	510 541	2. 3.	Ch. Sibghatullah RAO ABDUL QAYYUM KHAN	IND PPP	555 31,277		Rao Abdul Qayum Khan Syed Ibrar Hussain Kazmi	PDA IND	21,920 4,013	3.	Dr. Raza Askri	PPP IND	11,179 13,350
4. 5.	Rao Abdul Qayyum Khun Shahzada Muhammad Dara	PPP	15,015 398	4. 5.	Mr. Muhammad Rafique Mr. Muhammad Shoaih	IND IND	259 327		Sardar Mohabat Ali Dogar Mr. Muhammad Yaqoob Sidhu	PML(Q IND	825 140	4. 5.	Sardar Ejaz Ali Kanwar Mumuaz Hussain	IND IND	6,190 2,260
6:	Kanwar Mumtaz Hussain (Retired)	IND	157					6.	Malik Muhammad Khan	IND	77	6.	MR. MUKHTAR AHMAD	IJI	20,329
7.	Mr. Muhammad Saeed Sindhu	IND	124												
8. 9. 10.	Mehar Liaqat Iqhal Mian Muhammad Jamil Mian Muhammad Sharif Advocate	PPP(SB) IND IND	302 627 39												
		Valid Rejected	46,532 1,299				58,278 262				55,323 461				53,471 564
		Total	47,831				58,540				55.784				54,035
	Registerede voters Percentage of votes polled		1,27.746				1,19,314				1,17,093				1.16,946
	to registered voters	10	37.44%)				(49.06%)				(47.64%)	54			(46,21%)

	1997				1993				1990				1988		
SL No.	Names of contesting cars with party affiliatio		Votes polled	SI. No.	Names of contesting can with party affiliation		Votes polled	SI. No.			Votes polled	SI. No.			Votes polled
	PP-152 Kasur-VIII				PP-152 Kasur-VIII				PP-152 Kasur-VIII				PP-152 Kasur-VIII		
l.	Haji Muhammad Sadiq	IND	3,645	I,	Rana Muhammad Shafiq	IND	525	l.	SARDAR HASSAN AKHTAR MOKAL	ni.	35,911	1.	Haji Muhammad Hanif Nasim	PPP	10,899
2.	Sardar Javed Iqbal	ppp	11,676	2.	Sardar Javaid Aslam	IND	837	2.	Sardar Amjad Masood, Advocate	PDA	17,498	2,	SARDAR HASSAN AKHTAR MOKAL	111	30,401
3	SARDAR HASSAN AKHTAR MOKAL	PML(N)	27,416	3.	SARDAR HASSAN AKHTAR MOKAL	PML(N	30,349	. 3.	Haji Muhammad Hanif Nasim	IND	233	3,	Mr. Ahdul Rashid	IND	5,029
4.	Surdar Muhammad Aslam Dogar	PTI	2,025	4.	Malik Asghar Ali	IND	1,247					4.	Malik Muhammad Idrees	PAI	5.870
5.	Mirza Qadeer Ahmad Kanganpur	PPP(SB)	2.076	5;	Malik Liaqat Ali	IND	227								
б.	Malik Jamil Ahmad Khan Kals	IND	554	6.	Malik Muhammad Ashiq	PPP	25,647								
7.	Mian Abdul Rashid	IND	519												
		Valid Rejected	47,911 1,362				58,832 493				53,642 316				52,199 506
		Total	49,273				59,325				53,958				52,705
	Registerede voters		1,21,072				1,22,137				1,19,233				1.19,182
	Percentage of votes polled to registered voters		40,69%)				(48.57%)				(45.25%)				(44.22%)

	1997				1993				1990				1988		
SI.	Names of contesting car with party affiliation		Vates polled	SL No.	Names of contesting can with party affiliation		Votes polled	Sl. No.	Names of contesting can with party affiliation		Votes polled	Sl. No.	Names of contesting cand with party affiliation		Votes police
	PP-153 Okara-I				PP-153 Okara-I				PP-153 Okara-I				PP-153 Okara-I		
I.	Ch. Sarfraz Ahmed Bhatti	IND	146	1.	CH. SHAFQAT ABBAS ROBERA	PML(N	25,945	l.	CH. SHAFQAT ABBAS	Ш	31,815	1.	Ch. Muhammad Nawaz	IND	483
2.	Ch. Shafqat Abbas Ribara	PPP	6,068	2.	Rao Sikandar Iqbal	PPP	22,730	2.	Malik Nazar Farid Khan	PDA	11,329	2.	Haji Malik Muhammad Ghias	131	22,607
3	Ch. Nadeem Abbas Ribara	IND	15,488	3.	Mr. Ali Shahid Khan	IND	812	3.	Mian Muhammad Iqhal	IND	4,700	-3.	RANA IKRAM RABBANI	PPP	24,70
	Mr. Zulfigar Khan Sapra	bll	686	4.	Mr. Muhammad Aslam Harry	IND	92	4.	Mr. Muhammad Aslam	IND	1,505	4.	Mr. Ghulam Sarwar (Retired)	IND	163
	Rao Ghulam Murtaza Khan alias Bhopal	IND	201	5.	Mian Raza Hussain	IND	356	5.	Mr. Ghulam Rasool	IND	1,196	5.	Mr. Muhammad Jameel	IND	91
5.	SYED GHULAM MOHY-UD-DIN SHAH	PML(N)	26,064	6.	Mian Muhammad Zaman	IND	146					6.	Mr. Muhammad Shafi	IND	25
				7.	Mr. Nasir Ahmed Wattoo	PIF	3,467								
		Valid	48,653				53,548				50,545				48.31-
		Rejected	2,184				318				278				49
		Total	50,837				53,866				50,823				48,80
	Registerede voters		1,20,673				1,17,200				1,10,852				1,10,77
	Percentage of votes polled to registered voters	(	42.12%)				(45.96%)				(45.85%)				(44,06%

	1997				1993				1990				1988		
\$1; ():	Names of contesting cand with party affiliation		Votes polled	SI. No.			Votes polled	SI. No.			Votes polled	SI.			Votes
	PP-154 Okara-II				PP-154 Okara-II				PP-154 Okara-II				PP-154 Okara-II		
	Alhaj Ch. Muhammad Sarwar	IND	49	t.	RANA IKRAM RABBANI	PPP	34,462	í.	RANA IKRAM RABANI	PDA	30,044	1.	Mr. Ameer Hossain Gilani	JUI(F)	2,543
	Haji Ehsan-ul-Haque	IND	374	2	Mr. Sajjadul Hassan	IND	67	2.	Ch. Ikram-ul-Haq	IJI:	29,741	2	WE WASTE THE TANK	9941	40.00
B	Rao Sikandar luhul	PPP	22,814	3.	Sh. Fayyaz-ul-Haq	IND	31			IND	686	2. 3.		IJI NPP(K)	18,353 ) 722
10	Mr. Riaz-nl-Haque Advocate	IND	43		Tabbassum	IND	531	4.	Mr. Shah Nawaz Ahmed Oulakh	IND	779	4.		IND	1.118
C	Mr. Abdur Rashid Chaudhry	IND	478	5.	Khan	IND	282		Anjum	IND	396	5.		IND	1,173
(1	(Retired)	IND	27		Chaudhry		N) 32,909			IND	117		Khan	IND	294
		IND PML(N)	147	7.0	Mr. Muhammad Farooq Sheikh	PIF	622		Mr. Shahadit Ali Sapra	PAT	112		(Retired)	IND	. 39
C	CHAUDHRY								Mr. Nazir Ahmed	IND	18			IND	40
1V	Mr. Mazhur Suhi	PII	639					9.	Sh. Azhar Mahmood	IND	15	9.	Mr. Farooq Ahmad Mr. Muhammad Arif	IND	(85 47
												ĬĬ.	Chaudhary Mehr Abdul Suttar (Retired)	IND	64
												12.	MIAN MUHAMMAD SARWAR KHOKHAR	ppp	35,977
												13.	Major (Reid.) Ghulam Abbas (Retired)	IND	44
		Valid	57.860				68,904				61,908				60,599
		Rejected					540				517				809
Ť			58,922			_	69,444				62,425				61,408
P	Registerede voters Percentage of votes polled		1.42,682				1,34,608				1,27,622				1,27,168
10	o registered voters	[4	(41.29%)	_		(	(51.59%)				(48,91%)				(48,29%)
			-				2								
	1997				1993				1990						

	1997				1993				1990				1988		
Sl. No.	Names of contesting co with party affiliat		Votes polled	S No		ididates in	Votes polled	SI. No.	Names of contesting can with party affiliatio		Votes polled	SL No.	Names of contesting c with party affilia		Votes
	PP-155 Okara-III	ħ			PP-155 Okara-III				PP-155 Okara-III				PP-155 Okara-III		1010000
	Ch. Sarfaraz Ahmed Bhatti Rai Mumtaz Ahmed	IND	1.770	E.	Dr. Maqbool Hussain Bhatti	IND	505	i.	RAI NOOR MUHAMMAD	nı	28,780	Te:	Rai Muhammad Aslam Khan	IND	13,64
	Advocate	PTI	1.818	2.	RAI NOOR MUHAMMAD KHARL	PML(J)	29,951	2.	Mian Muhammad Anwar Pasha	PDA	18,605	2.	RAI NOOR	IJI	20,17
1	Rai Noor Muhammad Kharal	PML(J) (Chatha)	20,242	3.	Malik Muhammad Akram Bhatti	PML(N	27,253	3.	Mr. Habib Ullah	IND	3,784	3.	MUHAMMAD Mr. Muhammad Yar	PPP	15,04
ě	Mr. Muhammad Hassan Chan Lashari	IND	380					4.	Mr. Muhammad Yousaf	IND	2,065		Khan Lashari		
	MALIK MUHAMMAD AKRAM BHATTI	PML(N)	27,400									2			
		Valid	51,610				57,709				53,234				
		Rejected	2,117	_			381				391				48,87 48
		Total	53,727			6	58,090				53,625				49,35
P	egisterede voters ercentage of votes polled		,24,062			i	,21,850	- 3			1,18,968				1.18,95
to	registered voters	(4	3.30%)			(4	7.67%)				(45.08%)				(41.49%

	1997				1993				1990				1988		
SI. No.	Names of contesting can with party affiliation		Votes polled	Sl. No.			Votes polled	SI. No.			Votes offed	SI.	Names of contesting of		Votes
	PP-156 Okara-IV				PP-156 Okara-IV				PP-156 Okara-IV				PP-156 Okara-IV		
1.	Mr. Ijaz Ali Kban	PPP	14.569	Ü	Mr. Ijaz Ali Khan Rao	IND	17,382	T.	MR. MUMTAZ ALI	IJI	33,990		Average appropriate to present the con-	SEARCH STATE	
	CH. ZIAUDDIN	PML(N)		2.	Ch. Muhammad Sajjad	PPP	16,850		Rao Ijaz Ali		21,663	2.	Mr. Akhtar Hussain Ch. Irshad Ali	PAI	1,468
3.	Syed Asad Raza	PTI	1.721	3.	Ch. Mumtaz Ali	IND	60		Mr. Muhammad Aslam	IND	672			IJI	19,764
									The state of the s	HALF	072	3.	Haji Asad Ullah Haider (Retired)	IND	1,007
	Syed Ijaz Hussain Shah	IND	448	4.	SYED SAJJAD HAIDER	PML(N	0 20,174	4.	Mr. Muhammad Nagem	JUP	604	4.		45.000	
	Gillani								Khan	(Noorani)		79)	Syed Asad Raza Shah	IND	89
	Syed Amir Hassan Shah	PML(J)	5.633	5.	Ms. Mujahida Bano	IND	226	5.	Syed Mushtag Haider	PAT	265	5.	Prof. Markey Professor	200	
	Mr. Tariq Zaman Khan	PPP(SB	3,483	6.	Mr. Wajid Ali Khan	IND	761		Hafiz Abid-ur-Rehman	IUI)(F)	198	6.	Syed Mushtaq Haider KANWAR IJAZ ALI	IND	97
	Bhatti				11		-		Qureshi	2019(19)	190	90+	KANWAR DAZAEL	PPP	30,666
	Mr. Muhammad Latif Kamboh	IND	838	7	Mr. Waheed-ud-Din	PIF	254		Secretary.			7.	Mr. Muhammad Sharif	IND	2,006
	Mr. Mumtaz Ali	IND	301		Chaudhry										
	Mr. Mumtaz Ali Chaudhry	IND	2,620									8.	Mr. Waris Ali (Retired)	IND	424
550	on maintax on emaionly	311312	.4,020												
		Valid	49.975				55.707				57,392				25.501
		Rejected	1,644				519				331				55.521 578
		Total	51,619				56,226				57,723				56,099
	Registerede voters		1,23,568				1.19.948				14.007	-			
	Percentage of votes pulled						1,12,240			į,	16,984				1.16.873
	to registered voters	(	41.77%)			3	44.88%)			(49	9.34%)				(48.00%)
													*		

	1997				1993				1990				1988		
SI.	Names of contesting ca with party affiliati		Votes policd	SI. No.			Votes polled	SL No.	Names of contesting cand with party affiliation		Votes polled	St. No.	Names of contesting candi with party affiliation		Votes
	PP-157 Okara-V				PP-157 Okara-V				PP-157 Okara-V				PP-157 Okara-V		
,	Ch, Allah Nawaz Khan	PPP	9,270	L	Mr. Rab Nawaz Khan	PIF	1,305	1.	MALIK MUHAMMAD ABBAS KHAN	III	56,049	1.	Mr, Javed Iqbal	PAI	1,334
-	Syed Abas Raza	PML(J)	19,752	2.	Mr. Riaz Ahmad Khan Wattoo	IND	183	2.	Mr. Nizam-iud-Din Tariq Bodla	PDA	17,204	2,	MR. SHAHID MAHMOOD NAWAZ	bbb.	32,56
	Mr. Muhammad Asam Manika	PTI	5,834	3.	Syed Abbas Raza Rizvi	PPP	28,458	3.	Mr. Abdul Qayyum	IND	741	3.	Malik Muhammad Abbas Khokhar	Ш	31,969
	MALIK MUHAMMAD ABBAS KHOKHAR	PML(N)	29,791	4.	Mian Muhammad Aslam Wattoo	MDM	791	4.	Mr. Ghulam Muhammad Wattoo	IND	392				
				5.	Mian Manzoor Ahmad Khan Wattu	IND	129	5.	Mr. Akhtar Zaman Khan	PAT	279				
					MALIK MUHAMMAD ABBAS KHOKHAR	PML(N	1) 36,263								
		Valid	64,647				67,129				74,665				65.86
		Rejected	2,013				707				520				749
		Total	66,660				67.836				75,185				66,583
	Registerede voters Percentage of votes polled	1	.67,267				1,62,325				1,59,466				1,59,390
	to registered voters	(3	39.85%)				(41,79%)				(47.15%)				(41.77%

200	1997				1993				1990			_	1000		
SI. No.	Names of contesting car with party affiliation		Votes polled	SI No		indidates ion	Votes polled	Si		ndidates on	Votes polled	S	and some some string ca	ndidates	
	PP-158 Okara-VI				PP-158 Okara-VI				PP-158 Okara-VI		I V V V V V V V V V V V V V V V V V V V	-	with party affiliati	on	polle
1.	Dr. Muhammad Yar Javaid	PTI	315						11-150 OKRIB-VI				PP-158 Okara-VI		
	SYED AFZAAL ALI		28,638	į.	SYED AFZAAL ALI SHAH GILLANI	PML(N	N) 33,377	$T_{\infty}$	SYED AFZAAL ALI SHAH	IJI	44,646	1.	Dr. Ashraf Ali	ANP	165
	SHAH GILLANI			2.	Syed Akmal Hassan	IND	102	2.	Mirza Ahmad Baig	IND	14,289	2.	SYED AFZAAL ALI	IJI	
	Syed Ali Nawaz Kirmani	IND	456	3,	Mr. Mubbasher Ali Shah Gillani	IND	110	3.	Syed Akmal Hassan	PDA	1,729	3.	SHAH Syed Zulfiqar Ali Shah		30,548
E) - (	Syed Gulzar Subtain Shah	PML(J)	19,647	4.	Mr. Muhammad Akram Shaheen	PIF	507	4.	Mr. Mehboob Elahi	PAT	265			IND	2,182
	Mr. Muhammad Subtain Khan Bhatti Advocate	PPP	4,346		Mian Manzoor Ahmad	PML(J)	24,156	5.	Qureshi Syed Zulfiqar Ali Gillani	IND		-40	Syed Sajjad Hussain Shah Gillani	IND	223
	The state of the s				Khan Mr. Naseer Ahmad Toor	IND	1,088		oyer saniqui zur Giram	IND	1.55	5.	Syed Shah Nawaz Kirmani	PPP	15,355
		Valid	53,402	-								6.	Mirza Ahmed Baig	IND	132
		Rejected					59,340 566				61,084				48,605
		Total	54,645				59,906				231				527
Ī	Registerede voters	0	1,33,297				-22,240				61,381				49,132
F	ercentage of votes polled					1	1,30,395				1,27,513			-	
ti	o registered voters	(-	10.99%)			(4	45.94%)				49 1465				1,27,507
											48.14%)				(38.53%)

	1997				1993				1990				1988		
SI. No.	Names of contesting car with party affiliation		Votes polled	SI. No.			Votes polled	SI. No.	Names of contesting cand with party affiliation		Votes polled	SI. No.	Names of contesting ca with party affiliati		Votes
	PP-159 Okara-VII				PP-159 Okara-VII				PP-159 Okara-VII				PP-159 Okara-VII		
i	Ch. Muhammad Hussain Chachar	PPP.	2,290	Ť	Mr. Shahid Sana Barki	IND	517	Ĭ.	MIAN MANZOOR AHMAD KHAN	m	75,431	f.,	Dr. Qasim Ali (Retired)	IND	6
	Mr. Shahid Sana Burki	PTI	485	2.	Sheikh Mushtaq Ali, Advocate (Retired)	IND	153	2.	Mian Atta Muhammad Maneka	PDA	2,031	-2,	Mr. Shahid Sana Barki	IND	1.6
	MOAZAM JEHANZEB AHMAD KHAN WATTOO	PML(J)	31,421	3.	Mian Imdad Hussain Dareka Wattoo	PML(N)	23,890	3.	Sheikh Muhammad Siddique	PAT	736	3.	Mian Imdad Hussain	PPP	27,25
	Mian Muhammad Yaseen Khan Wattoo	PML(N)	25,254		MIAN ATTA MUHAMMAD KHAN MANEKA	PML(J)	34,638	4	Syed Shakir Hussain Rizvi	IND	236	4.	MIAN MANZOOR AHMAD KHAN	DI	27,75
	Mian Manzoor Ahmad Khan Wattoo	IND	1,344	5.	Mian Muhammad Amir	IND	4,025								
					Mian Muhammad Sarfraz Ahmed Wattoo	IND	44								
				7.	Mian Muhammad Zafar Yasin Wattoo	IND	55								
					Mian Muhammad Munir Ahmed Wattoo	PIF	306								
					Mian Manzoor Ahmed Wattoo	IND	77								
				10.	Mr. Naseem Ahmed Khan	IND	34								
		Valid	60.794				63,739				78,434				55.2
		Rejected	1.555				784				305				57
		Total	62,349				64,523				78,739				55,78
	Registerede voters Percentage of votes polled		1,50,747			1	,47,014				1,44,054				1,43,6
	o registered voters	(	41_36%)			(4	3,89%)				(54.66%)				(38.839

	1997				1993				1990				1988		- 4
SI.			Votes - polled	SI.			Votes polled	SI No.			Votes polled	SI.			Vote
	PP-160 Multan-I				PP-160 Multan-I				PP-160 Multan-I				PP-160 Multan-I		
ī.	HAFIZ MUHAMMAD IQBAL KHAN KHAKWANI	PML(N	25,167	L	Peerzada Moeen-ud-Din Qureshi	IND	83	1.	MALIK SALAH-UD- DIN DOGAR	111	23,263	J.	Mr. Bashir Ahmad Bhutta	NPP(K)	41
2.	Mr. Habibullah Shakir	PPP	8,751	2.	HAFIZ MUHAMMAD IQBAL KHAN KHAKWANI		27,348	2.	Mr. Allah Nawaz Khan Durani	PDA	15,183	2.	Dr. Ch. Muhammad	IND	9
	Mr. Rashid Mahmood	HPG	73		Mr. Khadim Hussain Nadeem, Advocate	PSP	88	3.	Mr. Walayat Hussain Gardezi	PNP	420	3,	Ashraf Ali (Retired) Syed Khalid Mehmood Bukhari	PPP	19,28
	Sardar Marghoob Aamar Khaitran	JWP	16		Syed Khalid Mehmood Bukhari	PPP	17,900	4,	Mr. Muhammad Arif Sheikh	IND	282	4.	MALIK SALAH-UD- DIN DOGAR	111	20,00
	Syed Sajjad Haider Zaidi	IND	23		Mr. Mehbooh Razik Khetran	NDA	44	5.	Mr. Mohy-ud-Din Aurangzeb Alamgeer	IND	169		DIN DOCIAR		
	Mr. Muhammad Akram Shaheen	IND	34		Mr. Muhammad Zafar Iqbal Khan	IND	3	6.	Mr. Mehboob Razik Khetran	JWP	127				
	Mr. Muhammad Nadeem Qureshi	ANP	172					7.	Mr. Muhammad Altaf Qureshi	IND	126				
	Makhdoom Muhammad Altaf Qureshi	IND	. 22					8.	Syed Kashif Shahir Jaffari	JAS	65				
	Malik Imtiaz Ali (Retired)	PML(J)	65					9.	Sh. Muhammad Abdur Rehman	IND	37	41		357	
II.	Mr. Naseer Ahmed Shaikh Mr. Waseem Ullah Khan Sherwani	PT Inqla	b 1,238 19												
		Valid Rejected	35,580				45,466				39,672				39,806
		Total	35,580				264				226				245
							45.730				39,898				40,051
	Registerede voters Percentage of votes polled		1,23,795				.17,529				1,10,209			1,	09,454
	to registered voters	(	28.74%)			(3	38.91%)				(36.20%)			(N	550%)

(36.20%)

(36.59%)

_	1220				1993				1990				1988		
SL.	Names of contesting cand with party affiliation	Sing South Co.	Votes	SI. No.	Names of contesting candi	(4446	Votes polled	SI. No.	Names of contesting ca with party affiliati		Votes polled	Sl. No.	Names of contesting cardio with party affiliation	lates	Vistes polled
N CE:					PP-161 Multan-II				PP-161 Multan-II				PP-161 Multan-II		
	PP-161 Multan-II	HPG	165	Ú.	Mr. Ahmad Nawaz Sumro	PSP	106	1.	НАЛ МИНАММАР	111	30,758	1.	Mr. Anis Ahmad Ansari	IND	276
	Mr. Ayaz Ali Shaikh		50	2	Haji Ameer-ul-Hassan	PML(F)	.69	2.	BOOTA Mr. Abbas Ali Ansari	PDA	20,685	2.	Haji Ishfaq Ahmad	IND	109
	Mr. Bashir Ahmed Ansari Advocate	PML(I)		3.	Janjuu Haji Khushi Muhammad	MDM	161	3.	Rana Shafa Ali	IND	779	3.	Huji Abdur Rashid	PAT	2,122
	Syed Asad Abbas Shah Bukhari	PPP(SB)			Ansari HAJI SAEED AHMAD		29,038	4.	Syed Khalid Mehmood	IND	115	4.	Haji Muhammad Boota	133	18,29
	Mr. Abbas Ali Ansari	PPP	12,938	4.	ANSARI	IND	938	5	Nadim Mr. Muhammad Hanif	IND	52	5.	Haji Naseer Ahmad	IND	64
	Mr. Abdul Sattar Mr. Muhammad Nacem	PTI	884 24	6.	Haji Naseer Ahmad Mr. Abbas Ali Ansari	PPP	25,618	(4/1)				6.		PDP	
	Iqhal Ansari Malik Ameer-ul-Hassan	PML(F)	72	7.	Mr. Abdul Rashid Khizari	IND	36					7.		PPP	23,53
	Janjua MOLVI MUHAMMAD		25,922	8.	Qari Abdul Sattar	IJM	615					. 8.	Mr. Muhammad Ishaq Pehlwan	JUI(D)	
	SULTAN ALAM ANSARI	0.44444.	( 1892) 1000		3							9.	Mr. Muzamal Hussain Bhuta	IND	1.08
											52,389				46.7
		Valid	40,636 1 437				56.581 401				335				7.
		Rejected		-			56,982				52,724		(*)		47.4
		Total	41,073				1,37,649				1,29,203				1,27.9
	Registerede voters Percentage of votes nolled to registered voters		(28,30%)				(41.40%)				(40.81%)				(37.12

	1988	
St. Names of	of contesting candidates	Von
vitte	th party affiliation	polle
PP-162 Mul	ultan-III	
2 I. Haji Nazir Ah	hmad Awan IND	20
(Retired) 6 2 Kh. Muhamma	4.7	
Rauf 5 3. Rana Muhamn	25	247
Noon		195
on Succi Am		23,884
<ol><li>Syed Aquel Ha</li></ol>	laider Naqvi IND	277
<ol> <li>Sh. Hassan Mu</li> <li>Mr. Muhamman</li> </ol>	uhammad IND	565
To and the same of	770	66
Mchmood Oure	neshi	119
<ol> <li>MALIK KHALI LABAR</li> </ol>	I D. THER AND COMMON	24,640
	3	50,202 299
		50,501
	1,2	6,687
	Mr. Muhamm     Mr. Muhamm     Mchmood Qui     MALIK KHA	7. Mr. Muhammad Akbur IND 8. Mr. Muhammad Arif IND Mchmood Qureshi 9. MALIK KHALIL ULLAH PPP LABAR

	1997				1993				1990				1988		
SI, No.	Names of contesting can with party affiliation		Votes polled	SI.	Names of contesting cand with party affiliation		Votes olled	Sl. No.	Names of contesting can with party affiliation		Votes polled	SI. No.	Names of contesting candi with party affiliation		Votes polici
	PP-163 Multan-IV				PP-163 Multan-IV				PP-163 Multan-IV				PP-163 Multan-IV		
1. "	Mr. Akhtar Hussain Bhutta	PPP	11,550	t.	Pirzada Aftah Ahmad	IND	124	È	SHEIKH MUHAMMAD TAHIR	m	20,534	ĵ,	Haji Saleem Raza	IND	2,908
	RANA NOOR-UL- HASSAN	PML(N)	18,390	2.	Mr. Khizar Hayat Paharia	IND	63	2.	Syed Hassun Razu	PDA	13,901	2.	Mr. Haider Usman	IJl	9,410
3,	Mr. Ashiq Hussain Qureshi	PTI	1.047	3.	RANA NOOR-UL- HASSAN	PML(N)	19,612	3.	Malik Mumtaz Ahmad Munir	IND	288	3.	MR. KHURSHID AHMAD KHAN	PPP	14,676
4: 1	Malik A. D. Sajid Bhutta	IND	62	4.	Ms. Abida Shaheen alias Shabnam Shani	IND	70	4.	Mr. Mohy-o-Din Ahmad Mian	JUP (Noora	178 ni)	4.	Syed Hasnain Iqbal	IND	227
5: 1	Mian Mukhtar Ahmed	IND	3,211	- 4.4	Mr. Abdul Naeem Sheikh Mr. Muhammad Ilyas Khan	PIF	937 19,378		Mr. Khalid Javed Mr. Ijaz Ahmad Bhutta	IND	173 123	5. 6.	Sheikh Muhammad Idrees Mr. Muhammad Kaleem Bhutta	JUI(D) IND	45 89
				7.	Mr. Muhammad Salcem Baloch	PSP	22	7.	Mr. Jawaid Masood Bhatti	IND	39	7.	Malik Jaffar Naseem	IND	103
				8,	Mian Mukhtar Ahmad	IND	84	8. 9.	Sheikh Javed Ali Mr. Ibn-e-Kaleem Iqhal Ahsan Langah	IND IND	30 30	8.	Mian Mukhtar Ahmad	IND	5,966
								10.	Mr. Allah Bakhsh Bhutta	IND	20				
		Valid Rejected	34.260 471				40,290 253				35,316 238				33,424 388
		Total	34,731				40,543				35,554				33,817
	Registerede voters		1,04,087				98,712				91,342				91,965
	o registered voters	1	33.36%)			(4	1.07%)				(38.92%)				(36,77%


	1997				1993				4.000						
SI	Names of contesting car	ulidates	Votes	SI.					1990				1988		
No.	with party affiliation	on .	polled	No.			Votes polled	No.			Votes polled	SI		ndidates	Votes
	PP-164 Multan-V				PP-164 Multan-V				PP-164 Multan-V			_		O(I	polled
ī.	Mr. Ashfaq Ahmed Khan	IND	2012	20	W 20 20 00 00 00 00 00 00 00 00 00 00 00				rr-104 (viuitan-v				PP-164 Multan-V		
	The state of the s	IND	216	E.	Mr. Sultan Mehmood Zia	MDM .	2,058	1,8	MAKHDOOM SYED MUHAMMAD AHSAN	131	20,594	Î.	SYED NAZIM HUSSAIN SHAH	PPP	21.278
	Mr. Khalid Hafeez Khan	IND	127	2.	SYED NAZIM HUSSAIN SHAH	PPP	24,299	2.	SHAH Syed Nazim Hussain Shah	PDA	12,246	2.	Mr. Muhammad Yousaf	PAI	1,173
	Dr. Khalid Ahmed Khokhar		6.966	3.	Makhdoom Syed Hasan Raza	PML(N)	16,557	3.	Mian Sajid Parvez	IND	5.927	3.	Khan Makhdumzada Syed	ш	13.985
	Syed Babu Khurshid Ali Shah Bokhari, Advocate	IND	108					4.	Mian Abdul Aziz	JUI(F)	1,921		Muhammad Ahsan Shah Mian Abdul Aziz	IND	107
	Syed Hasnain Shah	IND	182					5.	Malik Shahid Hussain (Retired)	IND	915		•	(23)585	107
	Syed Muhammad Ehsan Shah Syed Muzaffar Bokhari	IND	199		a*				Mr. Muhammad Latif Ansar	IND	306	7.			
		PTI	579					7.	Pirzada Mian Muharik Ahmad	PAT	106				
9.	Syed Nazim Hussain Shah Mr. Muhammad Latif Ansar	PPP IND	9,681 308					P	Annag			10-1			
10,	Mian Khalid Hussain Marral	IND	2,898												
u.	MIAN TARIQ ABDULLAH	PML(N)	18,053												
		Valid Rejected	39,317 1,130				42,914 261				42,015 459				36,543
		Total	40,447				43,175				42,474				420
	registerede voters recentage of votes polled		,09,291			1.	03,767	-							36,963
	o registered voters	(3	87.(K)96)				.61%)			120	94.762 44.82%)				94,721

	1997 -				1993				1990				1988		
SI.	Names of contesting can with party affiliatio		Votes polled	St. No.	Names of contesting cand with party affiliation		Votes polled	SI. No.	Names of contesting cand with party affiliation		Votes polled	SL No.	Names of contesting cand with party affiliation		Votes polled
	PP-165 Multan-VI				PP-165 Multan-VI				PP-165 Multan-VI				PP-165 Multan-VI		
	HAJI SIKANDAR	PML(N)	34,389	Ťz	Mr. Sikandar Hayat Bosan	PML(N	27,350	Ĕ.	MR. SIKANDAR HAYAT BOSAN	ın	28,544	1.	Haji Ghulam Qasim Khan	(UI	11,654
	HAYAT BOSAN Raja Mohammad Yamin	HPG	410	2.	Mr. Muhammad Shahid	IND	367	2.	Syed Ali Haider Zaman Gardezi	PDA	18,698	2.	Hafiz Allah Ditta	IND	5,783
	Syed Mohammad Ahsan	IND	342	3.	Qureshi Mr. Muhammad Luqman	MDM	503	3.	Malik Hafiz Allah Ditta	IND	2,388	3.	Dr. Muhammad Mohsin Malik	TNFJ	1,727
	Shah Mr. Zafar Ali Bosan	IND	138	4.	MALIK MUHAMMAD	PPP	28,443	4,	Mr. Muhammad Ali Bucha	IND	424	4.	Mr. Muhammad Ali Bucha	IND	163
	Mr. Falak Sher Bhatti	IND	68		ISHAQ BUCHA			5.	Mr. Fayyaz Ahmad	IND	223	. S,		IND	84
5. 1	Mr. Falak Sher Bhatti Malik Safdar Abbas Khaki Malik Attaullah Khan	IND	151					6.	Dr. Malik Sher Ali	IND	70	7.	Malik Ashiq Ali Shujra MALIK MUHAMMAD ISHAO BUCHA	PPP	8,655 14,930
1	Bosan Malik Ghulam Raza	IND	760									8.	The second secon	PAI	1,058
	Mohota Malik Mohammad Ishaque	ppp	14,116												
1	Bucha														1100
		Valid Rejected	51,781 1 827				-56,663 -351				50,347 408				44,054 574
		Total	52,608				57,014				50,755				44,628
	Registerede voters		1,21,281				1.16,281		П		1,06,142				1,05,91
	Percentage of votes polled to registered voters		(43.37%)				(49.03%)				(47.82%)				(42.13%

(44.52%)

_	1997				1993				1990			_			
Si.			Votes polled	Si No			Votes polled	Si		ididates	Votes	SI		andidates	Vote
	PP-166 Multan-VII				PP-166 Multan-VII				PP-166 Multan-VII				The Party Million	DOIL	pollec
L	Ch. Iftikhar Ahmed	PTT	131	Į,	Mr. Bashir Ahmad	IND	60	I,	MAKHDOOMZADA	IJI	32,888	I.	PP-166 Multan-VII Mr. Muhammad Ismail	IND	161
2.	Ch. Mohammad Akhter Goheer	PML(J)	322	2.	Mr. Arif Billah Chaudhry	IND	184	2.	SHAH MAHMOOD HUSSAIN QURESHI Malik Mazhar Abbas Ran	PDA	22,719	2.	MAKHDOOMZADA	uı	23,917
3.	Makhdoomzada Mureed Hussain Qureshi	PPP	22,135	3,	Mr. Muhammad Aslam Khan Bosan	PML(N	17,331	3.	Haji Muhammad Ismail	PAT	178	3.	SHAH MAHMOOD HUSSAIN QURESHI Malik Mazhar Abbas	ppp	
4.	Malik Ghulam Dastgir	IND	169	4,	MAKHDOOMZADA MURID HUSSAIN	PPP	34,396	4.	Arain Haji Mushtaq Ahmad	JUP	151		ALTERNA	ree	21,059
	Malik Muhammad Hasan Ran	IND	5,673	5.	Mehr Muhammad Shafi Sial	PIF	181		Ansari	(Noora					
	MALIK MAZHAR ABBAS RAN	PML(N)	22,193		anti										
		Valid Rejected	50,623 703				52,152 313		3		55,936	-			45,137
		Total	51,326					_			437				390
	Registerede voters						52,465				56,373				45,527
	Percentage of votes polled		1,11,843			3	,09,061				1,02,315				1.02.253
	to registered voters	(4	45,89%)			(4	(%11.8				(55,10%)				44.52%)

-	1997				1993				1990				1988		
	SI. Names of contesting ca o. with party affiliation		Votes polled	St.			Votes polled	St. No.	Names of contesting can with party affiliation		Votes polled	SI. No.	Names of contesting cars with party affiliation		Votes polled
-	PP-167 Multan-VIII				PP-167 Multan-VIII				PP-167 Multan-VIII				PP-I67 Multan-VIII		
L	Mr. Asif Rusool Awan	PPP(SB	536	4.	Rana Ashiq Ali	PML(N	) 20,654	l,	MAKHDOOMZADA MUREED HUSSAIN OURESHI	IND	27.587	ì,	Ch. Muhammad Anwar (Retired)	IND	96
2.	Haji Abdul Ghaffar Doger	IND	69	2.	SHAIKH KHALIL AHMED	PPP	34,366	2.	Sheikh Khalil Ahmad	PDP	12,120	2.	Haji Muhammad Aslam Khan	ppp	6,503
3.	Haji Muhamad Akram Sindhu	PTI	524	3.	Mr. Muhammad Saleem Kharal	PIF	752	3.	Mr. Nascem Chaudhry	PDA	10,069	3.	MR. KHALIL AHMAD SHEIKH	PDP	15,990
	Rao Abdul Qayyum	IND	148		141100.111			4.	Rana Kausar Shabbir	IND	2,884	4.	Rana Ashiq Ali	IND	6,255
	Rai Mansab Ali Khan	ppp	15,850					5.	Mr. Khizar Hayat	IND	1,847	5.	Mr. Aziz-ur-Rehman	IND	561
	Syed Makhdoom Ghulam Yazdani Gillani	IND	4.180					6.	Ch. Manzoor Ahmad	IND	779	6,	Mr. Muhammad Ameen Khan (Retired)	IND	124
ic.	SHAIKH KHALIL AHMED	PML(N)	28,941					7.	Ch. Aziz-ur-Rehman	IND	147	7.	Makhdoomzada Mureed Hussain Qureshi	ūί	13,667
	AHMED							8.	Mian Bashir Ahmad	IND	92	8.	Malik Riaz Ahmad	PAI	632
		Valid	50.248				55,772				55.525				43,821
		Rejected					367				409				613
		Total	51,194				56,139				55.934				44,440
	Registerede voters		1,25,192				1,21,071				1,12,039	ı a			1,12,(X)
	Percentage of votes polled to registered voters	36	40,89%)				(46,37%)				(49.92%)				(39.68%



70,375

70.859

1,31,304

(53,97%)

484

60.349

60,896

1,19,912

(50.78%)

547

44,308

44,911

1,19,359

(37,63%)

603

Valid

Total

Registerede voters

Percentage of votes polled to registered voters Rejected

64,254

65,153

1.34,962

(48.27%)

	1997				1993				1990				1988		
SI.	Names of contesting can with party affiliation	didates on	Votes polled	SI. No.		candidates liation	Votes polled	SI		indidates	Votes polled	SI	. Names of contesting can	didates	Voti
	PP-172 Lodhran-II old Multan-XIII)				PP-172 Lodhran-II				PP-172 Multan-XIII				PP-172 Multan-XIII		polls
	MALIK TAYYAB KHAN	PML(N	) 40,697	Î.	Mr. Atta Ullah Khan	PIF	1,008	Ĩ.	MALIK TAYYAB	131	41,636	1.	Peer Budhan Shah (Reid.)	IND	
. N	Aian Muhammad Iqbal hah	IND	261	2.	Tareen Malik Tayyah Khan Awan	PML	(N) 30,062	2,	KHAN Mr. Muhammad Rafiq	PDA	25,740		Ch. Iftikhar Ahmad	IND	44
B	dian Muhammad Jehangir ihutu	IND	171	3.	MIAN MUHAMMAD RAFIQUE ARAIN	PPP	41,960	3.	Mr. Muhammad Razaq	IND	308		Fakher Ch. Maghool Ahmad	ppp	8,82
A	dian Muhammad Rafiq train	PPP	23.793		Manager Akalis			4.	Khan Sabir Mr. Rahim Bukhsh	JUI(F)	265		HAJI TAYYUB KHAN	m	20,84
	fian Muhammad Shafiq rain	IND	1.399					5.	Mian Muhammad Shafiq	IND	54	5.	AWAN Dr. Shor Muhammad Awan	IND	4,40
												7.	Kanwar Muhammad Yasin Mr. Muhammad Jahangir Sultan Bhuua (Reid) Mian Muhammad Rafique	IND IND	43 8 18,14
		Valid Rejected	66,321 1,277				73,030 458				68,003		The state of the s	10.14.7	53,21
		Total	67,598				73.488		,		68,352				69
Re	egisterede voters recentage of votes polled		1.50,374				1,40,083				1,29,576				53,91
to	registered voters	(	44.95%)				(52.46%)				52.75%)				41.65%
		."													CP SHEET
									-						
													1988	-	
	1997				1993				1990				1.000		

-	1997			-	1993				1990				1988		
SI.		ndictates	Vites polled	St.	Names of contesting cane with party affiliation		Votes polled	SI No.	Names of contesting cand with party affiliation		Votes polled	SL. No.	Names of contesting cardida with party affiliation		Votes notical
	PP-173 Multan-XIV				PP-173 Lodhran-III				PP-173 Multan-XIV				PP-173 Multan-XIV		
	Sardar Khadim Hussain	UNA	359		Mr. Muhammad	PIF	1,699	$3k_{k}$	MALIK SAJJAD HUSSAIN KHAN	m -	30,460	Ĩ,	Mr. Amanullah Khan	IND	89
Ē	tind Jalik Muhammad Ijaz	IND	992	2	Aurangzeb Khan MALIK SAJJAD	PPP	37,349	2.	Malik Muhammad Aslam Khan	PDA	13,291	2.	Mr. Ashiq Hussain Khan	IND	1.734
F	lussain Joya Jalik Muhammad Sajjad	PPP	24,839	3.	HUSSAIN KHAN JOYA Malik Muhammad Aslam	PML(N	N) 24.372	3.	Rao Muhammad Tasleem	IND	7.378	35	Qari Muhammad Abdur Rehman	JUI(D)	88
Į. N	lussain Khan Joya IAJOR (R) IUHAMMAD ASLAM	PML(N)	33,887		Khan			4.	Khan Muhammad Akram Khan	JUI(F)	5,324	4.	Mr. Muhammad Akram Khan Kanjoo	PBP	21,723
	HAN JOYA							5.	Mr. Allah Bachaya	IND	182	5	Mr. Muhammad Zahoor Aalam	PAL	1,08
								6.	Mian Haji Abdul Rahim Baryar	IND	83	6.		TH	24.38
		Valid Rejected	-60,077 953	_			63,420 424				56,718 398				49,10 44
		Total	61,030				63,844				57,116				49,55
B	egisterede voters		1.39,842				1,33,670				1,20,398				1,20,36
P	ercentage of votes pulled registered voters	3	(43,64%)				(47.76%)				(47,44%)				(4),179

	1997		2		1993				1990				1988		
SI. No.	Names of contesting car with party affiliation		Votes polled	SI. No.			Votes polled	SI. No.			Votes polled	St. No.	Names of contesting ca		Vote
	PP-174 Khanewal-I				PP-174 Khanewal-l				PP-174 Khanewal-I	- 3			PP-174 Khanewal-I		******
	Election proceedings termi death of a contesting cand fresh election is as under:-	idate. Rest				Ų.									
	Mr. Ijaz Ahmed Khan Yousafzai	IND	374	Ĺ	Mr. Iftikhar Ahmed Hagqani	IJM	12,003	f.:	SARDAR HAJI KHIZER HAYAT KHAN	m	26,560	L	MR, AHMED BAKHSH	PPP	20,389
	Mr. Iftikhar Ahmed Haqani	JUI(F)	1,955	2.	Haji Mushtaq Ahmed	PML(N)	769	2.	Syed Hussain Jahanian Gardaizi	PDA	19,005	2.	THAHIM Mr. Khizar Hayat Sardar	PAI	14,24
19	HAJI AHMED NAWAZ TARRAGAR	PML(N)	26,806	3.	Dr. Muhammad Zafar Ighal	IND	92	3.	Mr. Riasat Ali	JUP	6,178	3.	Mr. Riasat Ali	IND	6.25
	Sardar Khizar Hayat Sial	IND	22,674	4.	Rana Riasat Ali	IND	5.591	d	Mr. Muhammad Ali Azim	(Noorani					
2 1	Malik Sajid Raza Anjum	IND	434	5,	Rana Abdul Aziz	IPP	163		Haji Manzoor Ahmad Khan	IND	972 776		Mr. Shoukat Ali Mr. Mureed Abbas	IND	8,06
				6.	Sardar Khyzer Hayat	MDM	7,672		Mr. Shakil-ur-Rehman Bhutta	IND	420	6.	Mr. Mushtaq Ahmed	IND	26
					SYED HUSSAIN JAHANIAN GERDAIZI	IND	16.191		Mr. Muhammad Hussain	IND	269				
					Mehr Ahmed Nawaz Khan	PPP	16,165								
		Valid Rejected	52,143 1,157				58,646 326				54,180 359	_			49,742
		Total	53,300				58,972				54,539				50,134
	Registerede voters Percentage of votes polled		1,40,271			1.	37.563			1	31,561				1.30,870
	o registered voters	Ć:	37.99%)			(4	2:87%)			(4	1.46%)				38.31%)

2	1997				1993				1990				1988		
1	Sl. Names of conjecting a No. with party affilia		Votes polled	S No			Votes polled	SI. No.			Votes polled	St. No.	Names of contesting cand with party attiliation		Vous polici
	PP-175 Khanewal-11				PP-175 Khanewal-II				PP-175 Khanewal-H				PP-175 Khanewal-H		
E	Ch. Muhammad Rafique Sahu	PPP(SB	255	- fo	Huji Muhammad Aslam Wahah	MDM	6.081	J.	DR. SYED KHAWER ALI SHAH	D)	32,968	fa	MR. KHAWAR ALI. SHAH DOCTOR	n)	22,23
	DR, SYED KHAWAR ALI SHAH	PML(N	25,374	2.	Dr. Syed Khawar Ali Shah	PML(N)	26,591	2.	Syed Muhammad Hasnain Shah	PDA	22,464	2	Mr. Khurshid Alam Khurshid	IND	25
	Syed Samar Abbas Shah	IND	645	3.	Syed Samar Abbas Shah	IND	301	3.	Syed Muhammad Mukhtar Hussain (Retired)	IND	1,159	30	Mr. Zahoor Ismail Shah	IND	4.80
	Syed Muhammad Javid Hussain	IND	890	4.	SYED MUHAMMAD MUKHTAR HUSSAIN	PPP	27,632	4.		IND	745	4.	Mr. Abdul Jabbar Rao	PAI	9
	Syed Muhammad Husnain Shah	IND	5,126	5.	Makhdoom Javed Hussain Shah	IND	322	5.	Mr. Mukhtar Hussain	IND	50	5.	Mr. Muhammad Hayat Mehar (Retired)	JUI(F)	1
	Syed Muhammad Mukhtar Hussain	ppp	21.877						~,			б.	Mr. Muhammad Mukhtar Hussain Shah	PPP	21,6
	Mr. Muhammad Aslam Wahah	PTI	269										riossatti Shiri		
	Mr. Muhammad Aman Ghazi	NPP	150												
	Mr. Nazīr Ahmed	IND	1,988												
		Valid	56,574				60,927				57,386				50.1
		Rejected	679				315				458	70			3
		Total	57,253				61,242				57,844				50.4
	Registerede voters Percentage of votes polled	9	.34,154			Ì	,26,161				1.20,367				1,19,3
	to registered voters	(4	2.82%)			(4	8.54%)				(48,06%)				42.28

	1. Mr. Jamshed Al		TNID		PP-176 Winner	narry affiliation		otes St. Names of	1790	2 Candia				
	PP-176 Khanewal-III		NB.		PP-176 Khanewal-III	ewall-fill		PP-176 Khanewal-III	un "m	Continue de la contin	entil S	PP-176 Khanewal-III	1088	
1.	Mr. Jamshed Ali	IND	199	1.	Ch. Fazal-ur-Rehman	PML(N) 26,885	1.	SARDAR ALLAH YAR	111	31,254 31,254	1.	Mr. Athar Pervez Ramay	IND	318
2.	CH. FAZAL-UR-REHMAN	PML(N)	27,064	2.	Rao Muhammad Aslam Khan	IND 806	2.	Syed Salah-ud-Din	PDA	17,799	2.	Ch, Farzand Ali	IND	5.188
3.	Raja Afzal Mehdi	IND	235	3.	SARDAR ALLAH YAR HARAJ	PPP 28,549	3.	Rao Muhammad Aslam Khan	IND	2.018	3.	Doctor Khalid Akbar Khan	IND	544
4.	Rana Muhammad Aslam Khan	IND	53				4.	ACRES OF COMMENT OF THE PROPERTY.	INB	381	4.	Rao Zulfiqar Ali	PAI	555
5.	Rana Muhammad Bashir Lala	IND	88								5.	Rao Muhammad Aslam	IND	106
6.	Rana Muhammad Sarwar	IND	86								ō,	SARDAR ALLAH YAR KHAN	131	18,795
7.	Sardar Allahyar Hiraj Mr. Saifullah Khalid Kamal Pasha	PPP	21,940 457								7. 8.		PPP	12,302 9,061
9,	Mr. Masood Iqbal Shah Khaga	PPP(SB)	:41											
		Valid Rejected	50,163 958		I S	56,240 417				51,452 372				46,869 405
		Total	51.121			56,657				51.824				47,274
	Registerede voters Percentage of votes polled		1.22.142			1,18,903				1,15,437				1.15.289
	to registered voters		41.85%)			(47.65%)				(44,89%)			1	(41.00%)

	1997				1993				1990				1988		
- 1	St. Names of contesting c No. with party affilia		Vous polled	S			Votes polled	SL No.	Names of contesting ca with party affiliati		Votes polled	Si. No.	Names of contesting car with party uffiliation		Votes polled
-	PP-177 Khanewal-IV	-			PP-177 Khanewal-IV				PP-177 Khanewal-IV				PP-177 Khanewal-IV		
£	Mr. Javed Iqbal Hashmi	IND	74	Į,	HAJI IRFAN AHMAD KHAN	PML(N	26.377	3,	HAJI IRFAN AHMED KHAN	101	35,045	1).	Mr. Ahmed Khan	IND	95
2	HAJI IRFAN AHMED KHAN DAHA	PML(N	34,092	2.	Mr. Habib Ullah	IND	321	2.	Mr. Abdul Razzaq Khan	PDA	23.844	2.	HAJI-IRFAN AHMED KHAN	301	30.24
3.	Mr. Habibullah Khan	IND	98	3.	Mr. Abdul Hamid Khan Ninzi	IND	159	3.	Sufi Abdul Haque	IND	1,669	3.	Mr. Habib Ullah Khan	IND	140
4. 5.	Rana Jafar Ali Khan Syed Ishtiaq Hussain Shah alias Babli Shah	PTI IND	1,549 23	4. 5.	Mr. Abdul Razzaq Khan Mr. Uzair Latif	IND	10,957	4.	Mr. Muhammad Shafi Mehar Maqbool Ahmed	IND	159 77	4. 5.	Mr. Abdul Razzaq Mr. Muhammad Shafi	PPP	23,325
6.	Mr. Abdul Hamid Khan Niazi	IND	35	6.	Mr. Muhammad Akram Khan	IND	74					6.	Mian Nazir Ahmed	PAI	93
7.	Mr. Muhammad Ibadat Hussain	IND	28	7.	Malik Muhammad Shafi Awan	IND	128								
8.	Mr. Muhammad Nacem Khan	PPP	149	8,	Mian Massah Haider Shah Khagga	ppp	19,0014								
9.	Malik Shaukat Ali Awan	IND	53	9;	Mr. Nishat Ahmad Khan	IND	7.194								
(b:	Mehar Imran Dhool	IND	51												
	Mr, Nishat Ahmed Khan	ppp	5,501												
		Valid	51,653				65.535				60,794				55,05
		Rejected	877				413				358				36
		Total	52,530				65,948				61,152				55.41
	Registerede voters Percentage of votes polled		1,36,498				1.32.290				1,23,194				1,22,77
	to registered voters	(i	(38,48%)				49.85%)				(49.64%)				(45,14%

		ı	

	1997		4.5		1993				1990				1988		
SI. No.	Names of contesting can with party affiliation		Votes polled	Si No			Votes polled	SI. No.			Votes polled	SI.			Vote:
	PP-180 Khanewal-VII				PP-180 Khanewal-VII				PP-180 Khanewal-VII				PP-180 Khanewal-VII		
E	Mr. Akhter Hussain Gill	JUP	25	I.	Mr. Ikram-ul-Ghani	PIF	2,938	$\tilde{\mathbb{T}}_{r}$	MR. ARSHAD HUSSAIN MAITLA	Ш	35,046	I.	HAJI MUHAMMAD	PPP	28,53)
2.	Ch. Muhammad Arshad Warriach	IND	38	2.	Haji Muhammad Iqbal	MDM	706	2.	Ruo Sadaqat Ali Khan	PDA	20,165	- 2,	ASLAM Mr. Rahmat Ali	PA1	976
3.	Ch. Muhammad Habibullah Warriach, Advocate	PTI	290	3.	MR. KHALID IQBAL RANDHAWA	PPP	30,067	3.	Ch. Nazir-ul-Hassan	IND	3,186	3.	Mr. Shahzad Afzal	IND	60
4.	Ch. Muhammad Abid	IND	100	4.	Mr. Rouf Ejaz Cheema	IND	220	4.	Ch. Muhammad Arshad	IND	2.0				
5.	Rana Ayub	HPG	247	5.	Captain Akhtar Hussain Wahla	IND	236		Mr. Zulfiqar Ali	IND	123		Mr. Ghulam Muhammad Millik Arshad Hussain	IND:	23,359
	Rao Sadaqat Ali Khan	IND	35	6.	Malik Ghulam Murtaza Maitla	PML(N)	26,172	6.	Mr. Khalid Iqbal	IND	97				
7.	Mr. Karam Dad Wahia	PPP	22,953	7.	Malik Noor Muhammad Maitla	IND	1,828	7.	Rao Saadut Ali Khan	IND	69				
8.	Mr. Mussarat Ali Khan	IND:	181		50000000										
9.	Malik Arshad Hussain Maitta	IND	408												
	MALIK GHULAM MURTAZA	PML(N)	30,352												
	Malik Noor Muhammad Maitla	IND	87												
		Valid	54.716				62,167				58,898				53,009
		Rejected					511				429				380
		Total	55,484				62,678		~		59,327		ŭ.		53,389
	Registerede voters Percentage of votes polled		1,24,542			1	.19,447				1,13,011				1.12,897
	to registered voters		44.55%)			(3	2.47%)				(52.50%)				47,29%)

	1997				1993				1990				1988		
N	SI. Names of contesting to, with party attilia		Votes polled	SI No.			Votes solled	SL No.	Names of contesting candic with party affiliation	lates.	Votes, polled	SL No.	Names of contesting cards with party affiliation		Votes polled
	PP-181 Sahiwal-1				PP-181 Sahiwal-I				PP-181 Sahiwal-I				PP-181 Sahiwal-I		
Ť	Alhaj Meraj Din Ansari	IND	53	Į,	Mr. Ehsan-ul-Haq Khan	IND	78	Ìì.	MR, M. LATEEF MUGHAL	Ш	32,097	1.	MR. M. LATIF MUGHAL	BI	29,369
2.	Mr. M. Lateef Mughal	IND	.37	2	Mr. M. Latif Mughal	PIF	95	2.	Ch. Mumtaz Hussain	PDA	24,148	2.	Rao Muhammad Usman Ali Khan	ppp	24,067
3.	Hafiz Muhammad Bilal Qasmi	IND	118	3.	Ch. Ali Asghar	IND	172	3.	Mr. Shabbir Ahmed	IND.	1,299	3.	Mr. Shabbir Ahmed	IND	5.223
4.	Hakeem Bashir Ahmed	IND	18	4.	Ch. Muhammad Ashraf Akhtar	IND	134	4:	Kh. Askari Hassan	IND	635	4.	Sh. Saced Ahmed	PAI	293
5.	Dr. Noor Muhammad	IND	46	5.	Ch. Mumtaz Hussain	PPP	27.841	5.	Ghazi Ahmed Ali Bhandara	IND	188				
	Mr. Raghib Ali Sayyed	IND	34		Sh. Mujahid Masud Zafar	IND	166	6.	Ch. Khalid Aziz	IND	97				
7.	Rana Mohammad Aftab Ahmed Khan	PPP	13,162	7.	MIAN SHEIKH MUHAMMAD	PML(N)	34,275	7.	Mr. Muhammad Sarwar	IND	54	×			
	Mr. Shafique Ahmed Kha	PTI	788					8.	Mirza Maqbool Amjad	IND	38				
	Mr. Zaheer-uz-Zaman	IND	92					9.	Mr. Muhammad Mushtaq	IND	30				
	Mr. Muhammad Asif Dilshad	IND	276					10.	Ch. Nazir Ahmud	IND	06				
	Mr. Muhammad Ashraf Akhtar (Wilayatia)	IND	52												
	Mr. Muhammad Ramzan	IND	29												
	Mr. Muhammad Shabbir Zafar	IND	21												
14.	Mr. Muhammad Yousaf	IND	25												
	MALIK NADEEM KAMRAN	PML(N	24.058												
	Mian Asghar Ali Gurdaspuri	PPP(SB	) 220												
	Mian Sheikh Muhammud	IND	12,730					_							
		Valid	51,759				62.761				58,592				58,952
		Rejecte	1.103				454				561				405
		Total	52,862	0			63,215				59.153				59,357
	Registerede voters	ı	1,34,142				1,29,534				1.22,816				1,20,235
	Percentage of votes polled to registered voters		(39,40%)			(	48.80%)				(48.16%)	)			(49.37%)

	1997		IDC		1993				1990				Tions		
SL No.	Names of contesting car with party affiliant	ididates on	Votes polled	SI No		ndidates ion	Votes polled	S		didates	Votes polled	SI		lidates	Vote
	PP-182 Sahiwaf-II				PP-182 Sahiwal-II				PP-182 Sahiwal-H				with party attitiation	1	polle
Ü.	Peer Mazhar Ahmad Shah	IND	162	ï.	Mr. Ebsan-ul-Haq								PP-182 Sahiwal-II		
				11:		IND	65	L	MR. MUHAMMAD	111	27,324	ĮĮ.	Choudhry Jahangir	ppp	20,20
×.	Haji Riaz Hussain Kathia	PPP.	9,567	2.	Mr. Muhammad Arshad Khan Lodhi	PML(N	) 26,724	2.	ARSHAD KHAN LODHI Haji Riaz Hassain	PDA	22,131	2.	Malimood		217,217,
	MR_MUHAMMAD ARSHAD KHAN LODHI	PML(N)	36,042	3.	HAJI RIAZ HUSSAIN	ppp	27,754	3.	Ch. Anwar Ali	IND	1.995	4-	MR. MUHAMMAD ARSHAD KHAN LODHI	111	28,030
: [	Mr. Muhammad Amin Bhutta	PTI	478	4,	KATHIA Hiji Muhammad Amin	PIF	1,697	4.	Haji Sher Bahadur Khan	IND	619			74	
				5.	Mehr Khan Muhammad Vehniwal	IND	54	5.:		IND	121				
								6. 7.	Mr. Muhammad Aslam Mr. Tajammal Hussain Lak	IND	86 35				
		Valid	46,249				56,294				2000				
		Rejected	960				494				52,311 538				48,239
		Total	47,209				56,788				52,849				545
	Registerede voters	3)	,20.246				.18,109				VIDAMAN .	-			48,784
D	breentage of votes polled registered voters		39,26%)								1.10,452				,07,498
Ť						(4	(\$280.84				47,85%)			- (	15,38%)
														_	

J	St. Names of contesting ca lo, with party affiliation		Votes polled	St No			Votes polled	SI. No.	Names of contesting cand with party affiliation		Votes polled	81. No.	Names of contesting cand with party affiliation		Votes policii
	PP-183 Sahiwat-III				PP-183 Sahiwal-III				PP-183 Sahiwal-III				PP-183 Sahiwal-HI		
di	Ch. Bashir Ahmed	IND	173	Ť.	Mr. Ebsan-ul-Haq Khan. Advocate	IND	52	1.	MR, JALAL DIN	Ш	29,460	Ĭ.,	MR. JALAL DIN	131:	27,565
2.	Ch. Riasat Ali Khan	IND	6,630	2.	ALHAJ SYED GHULAM MURTAZA SHAH SHIRAZI	PPP	35,693	2	Mr. Ghulam Murtaza Shah	PDA	25,642	2,	Ch. Muhammad Afzal	ppp	10.373
4.	Ch. Muhammad Sadiq Mr. Saeed Rashid Chaudhry Syed Hassan Murtaza	PPP PTI IND	5,258 759 961	3. 4. 5,	Mr. Jahl Din Dhakoo Hafiz Muhammad Iqbal Mr. Saced Rashid	PML(N) PIF IND	27,338 1,871 77	4.	Hafiz Muhammad Iqbal Mr. Muhammad Alam Malik Imtiaz Ahmad Awan	IND IND IND	4,048 938 425	3. 4.	Syed Ghulam Murtaza Mr. Muhammad Sadiq	IND	17,668 673
б.	Sherazi Advocate Mr. Ghulam Mahhoob Subbani Khan	IND	3,649					6:	Mr. Fahim Ahmad Khan	IND	48				
7.	MALIK JALAL DIN DHAKKU	PML(N)	30.545												
8.	Mehr Ahmad Saeed Kathia	IND	5.771												
	*	Valid Rejected	53,746 2,146				65,031 526				60,561 502				56,279 541
		Total	55.892				65,557				61,063				56.820
	Registerede voters Percentage of votes polled		38,136			Ī	100,75				1,25,752				1.24.898
	to registered voters	(-	40,46%)			(4	8,24%)				(48,56%)				(45.49%)

(46.41%)

	1997		200		1993				1990				1988		
S			Votes polled	St. No.	Names of contesting cand with party affiliation		Votes polled	St			Votes polled	SI			Votes polled
	PP-184 Sahiwal-IV				PP-184 Sahiwal-IV				PP-184 Sahiwal-IV				PP-184 SahiwaI-IV		1.0
1.	Ch. Muhammad Tufuil	PPP	7,515	J.	Mr.Asad Masood	ppp	13,403	Ē	MALIK IQBAL AHMAD	PDA	26,639	f <sub>e</sub>	MR. SAEED AHMAD	Ш	24.385
	Mr. Sarfraz Adil	IND	122	2.	Ch, Muhammad Ashraf	IND	205	2.	Mr. Saced Ahmad Chaudhry	m	23,102	2.	CHOUDHRY Mr. Tariq Raheem	IND	10.372
	MR. SAEED AHMED CH.	PML(N)	27,656	3.	Mr. Saeed Ahmad Chaudhry	PML()	1) 21,266	3.	Mr. Asad Masood	IND	10,544	3.	Choudhry Mr. Muhammad Ashraf	IND	1,990
4.	Subedar Abdul Ghani	IND	124	4.	MALIK IQBAL AHMAD KHAN LANGRIAL	IND	28,211	4.	Mr. Muhammad Tariq Aslam	IND	697	4.	Mr. Muhammad Jamil	PPP	8,263
5.	Mr. Muhammad Ashruf	IND	822	5.	Malik Amir Akhtar Anjum	PIF	583	5.	Ch. Muhammad Shafique	PAT	174	5.	Akhtar	1010	
6- -	Malik Iqbal Ahmad Langarial	IND	21,759	6.	Malik Muhammad Jahangir Khan	IND	522	6.	Mr. Muhammad Khalid	IND	119	6.	Mr. Muhammad Khalid Malik Hasnat Ahmad	IND	57() 165
7.	Malik Nauman Ahmad Langarial	IND	60	7.	Malik Numan Iqbal Langrial	IND	52					7.	Malik Muhammad Jahangir	IND	6,085
8.	Mr. Nasser Aziz	IND	216.									8.	Mian Muhammad Aslam	PAI	3.601
		Valid Rejected	58,274 2,179				64,242				61.275				55,431
		isajectou	\$4173				494				479				662
		Total	60,453				64,736				61.754				56,093
	Registerede voters Percentage of votes polled		1.32,709				1.30,132				1,21,631				1,20,874
	to registered voters	(	45.55%)			9	49.75%)				(50,77%)				46.41%.)

-	1997				1993				1990				1988		
S		didates n	Votes polled	SI.	Names of contesting candi with party affiliation		Votes notical	SL No.	Names of contesting cand with party affiliation		Votes polled	SL. No.	Names of contesting candid with party altitlation	ates.	Votes, polled
	PP-185 Sahiwal-V				PP-185 Sahiwal-V				PP-185 Sahiwal-V				PP-185 Sahiwal-V		
	Rana Abdul Flameed Khan RAI HASSAN NAWAZ	PPP(SB PML(N)			Pirji Ahdul Rehman Qadri Rai Hassan Nawaz	MDM PML(N)	4,897 21,815	1. 2.	RAI HASSAN NAWAZ Mr. Muhammad Munir Azhar	IJI PDA	33,065 28,996	2.	Rana Muhammad Zahid RAI HASSAN NAWAZ KHAN	PAJ	1.302 26.820
	Mr. Muhammad Munir	PPP	23,664		MR, MUHAMMAD MUNIR AZHAR	PPP	37,791	3.	Mr. Abdul Hameed	IND	650	3.	Mr. Abdul Haq	IND	10,267
	Azhur				Mr. Munir Ahmad	IND	123	4:	Ch. Abdur Rashid Numberdar	IND	578	4.	Mr. Abaidullah Dhallon	IND	1,36
								5. 6.	Mr. Munir Ahmad Malik Hasnat Ahmad	IND	46 21	5. 6.	Mr. Mushtaq-ul-Haq Mr. Waheed Asghar	PPP	18,00
		Valid Rejected	56.429 .867				64.626 466				63.356 516				57,89 69
		Total	57.296				65,092				63,872				58.59
	Registerede voters		1.36,664				1,30,343				1,21,066				1,19,49
	Percentage of votes polled to registered voters		(41.92%)			(	49.94%)				(52.76%)				(49,04%

-	. 1997				1993				1990				1988		-
SI, No.	Names of contesting car with party affiliation		Votes polled	SI. No.	Names of contesting can with party attiliation		Votes polled	SI No		andidates tion	Votes polled	SI.	Names of contesting car	ididates	
	PP-186 Sahiwal-VI				PP-186 Sahiwal-VI				PP-186 Sahiwal-VI			1307.	with landy attribute	90:	polic
L 19	Mr. Ahmed Yar	IND	(VIII)		FURNISHED FOR STREET				soo camerateri				PP-186 Sahiwal-VI		
	PEER AHMED SHAH		693	de-	MR. WALAYAT SHAH KHAGGA	bbb	38,731	lt:	PIR AHMAD SHAH KHAGGA	131	32,357	1.	Pir Ahmed Shah Khagga	IJ	22,42
ŀ	KHAGGA	PML(N)	10.300		Haji Pir Ahmad Shah Khagga	PML(N	30,795	2.	Mr. Walayat Shah Khagga	PD:A	15,664		Mr. Jufar Rashid	IND	2.26
	Th. Asghar Ali Advocate	IND	239		Choudhary Mahmood Ahmad	blb	580	3.	Mian Muhammad Masood	IND	9,054		Ch. Muhammad Siddigne	IND	93
	dr. Muhammad Ali Khan	IND	4.488					4.	Khan Rustam Khan	IND	5,575		MR. WALAYAT SHAH	PPP	29,40
	Ar, Wilayat Shah Khagga	bbb	21,393					5.	Mehr Zulfqar Ali Khan Sipra	IND	1,642		KHAGGA		-37.2938
									Mr. Hitikhar Ahmad	IND	964				
								7:	Haji Masood Shah Khagga	IND	338				
		Valid	58,867				70,106				20.000				
		Rejected	1,670				791				65.594 594				55,128
		Total	60,537				70,897				66.188	-			504
	egisterede voters	)	.53.023			1	50,539								55,632
10	registered voters	(3	9.56%)				0.				J.42,640				1,23,888
						(4	7.10%)				46.40%)			(4	44,91%)

	1997				1993				1990				1988		
	SL Names of contesting ca to. with party affiliati		Votes polled	St. No.			Votes polled	SI, No.	Names of contesting can with party affiliation		Votes polled	St. No.	Names of contesting candid with party affiliation		Votes polled
	PP-187 Pakpattan-I	Ţ			PP-187 Sahiwal- cum-Pakpattan				PP-187 Sahiwal- cum-Pakpattan				PP-187 Sahiwal- cum-Pakpattan		
ı.	Mr. Isshad Baig	PTI	818	E.	TIKKA MUHAMMAD IOBAL KHAN	PPP	24,053	Ĭ.	MIAN MUHAMMAD AMJAD JOYA	111	29,297	1.	Mr. Rashid Sana Barki (Retired)	IND	116
2.	RANA ZAHID HUSSAIN KHAN	PML(N)	29,491	0.777	Rana Zahid Hussain Khan	PML(N	20,317	2.	Mr. Nazir Ahmad	PDA	17,668	2.	Rana Muhammad Akram	PMKP	
3.	Mian Muhammad Ashraf Joyia	PPP	17,771	3.	Mr. Muhammad Mumtaz Ahmed	PIF	445	3.	Mr. Qamar-uz-Zaman	PAT	806	3.	Sardar Taj Muhammad	IND	1,978
					Mr. Makhdoom-ul-Hassan Shah	APML	(Z) 7.080						MIAN MUHAMMAD AMJAD JOYA	ppp	24,28
												5,	Mian Muhammad Abbas Mian Mushtag Ahmed	IND	694 7
												7.		ш	20,432
		Valid Rejected	48,080 1,017				51,895 459				47,771 333				47,61 58.
		Total	49,097				52.354				48,104				48,19
	Registerede voters		1.36,257				1,25,716				1,17,148				1,17,14
	Percentage of votes polled to registered voters	(	36.03%)				(41,64%)				(41.06%)				(41.14%

1997				199	50			199	90				1988			
SI. Names of contesting o. with party affili	candidates ation	Votes polled		SI. Names of contest No. with party a		ates Vote		SI. Names of contes No. with party	ting candid affiliation	lates Vo.		St. No.	Names of contesting with party aff		ates	Votes police
PP-188 Pakpattan- cum-Sahiwal				PP-188 Sahiwal-VI	T .			PP-188 Sahiwal-V	nt.	4			PP-190 Sahiwal-X			
Tikka Muhammad Iqbal Khan	PPP	7,0	02	1. Mr. Arshad Khan Le	idhi 1	PML(N) 17.	001	I. MIAN MUHAMMA	AD L	JI 23	917	Ťa	TIKA MUHAMMAD		DI.	26,392
Ch. Manzoor Karim Dog	gar IND	6,1	44	<ol> <li>Haji Khan Khuda Baloch</li> </ol>	akhsh 1	ND	99	ASHRAF JOYIA  2. Mr. Muhammad Na	zir P	DA 19	.639		IQBAL KHAN Mr. Muhammad Nuzir			23,376
Rana Khaliq Dad Khan	PTI	63	29	Mr. Khushi Muhamu Zafar	nad I	7F 5,	171	3. Rao Mashkoor Ahm	ad B	ND 5	.529		Major Ahmed Mahmoo		IND	
Rana Ghazanfar Abbas	PML(J	) 2,00	19	Dr. Manzoor Ahmed Daha	Khan 1	IM .	46	4. Mr. Aish Muhamma	d B	ND	362		(Retired)		1140	257
Sardar Muhammad Aslar Dogar	n IND	5.73	2()	5. Rana Ghazanfar Abb Khan	as N	MDM 1.9	30	Khan Sarrar								
Mr. Muhammad Saced Nasar	IND	3,17	73	6. MR. MUHAMMAD SHAFIQUE ARAIN	P	PP 25.5	65									
Mr. Muhammad Munir Grewal	IND	7,23	12	7. Mr. Muzaffar Abbas Waraich	1	ND 8	67						9			
MIAN NAVEED TARIQ	PML(N	) 14,29	11													
	Valid Rejecte	46,20 d 2,35				51.4				49.	447				S	0,025
	Total	48,55				51.9	23				401					471
Registerede voters		1,21,42	_			1,16,3	_			49.	-		15-41		50	1,496
Percentage of votes polle to registered voters		(39.99%				(44.59)				1,09,					1.09	110,6
		-	_			1,444,222	e).			(45.49	%)	4			(46.	12%)
				1993				1990					1988			
1997 Names of contesting cans	lidates V	Nonces:	SI. No.		andidates ion	Votes	SI. No.	1990 Names of conusting can with party affiliato		Votes	SL. No.	Nam	1988 jes of concesting candida wide party affiliation		Wotes police	
Names of contesting canc with party affiliation	ilidates V po			Names of contesting cu	undidates		No.	Names of contesting car			No.		es of contraing candida		polled	
Names of contesting can with party affiliation >-189 Pakpattan-H	i go		No.	Names of contesting or with party attiflat	andidates ion		No.	Names of contesting can with party affiliate PP-189 Sahiwal-VIII PEER ALLAH YAR			No.	PP-191	es of contesting candida with party affiliation Sahiwal-XI LAH-YAR	131	27.076	
Names of contesting can with party affiliation -189 Pakpattan-H Allah Yar Chishti	ppp 2	illed	No.	Names of contesting ca with party attillar PP-189 Sahiwal-VIII	ion	polled	No.	Names of contesting on with party affiliato PP-189 Sahiwal-VIII	OIA	polled	No.	PP-191	es of concessing candida with party affiliation Sahiwal-XI		polled	
Names of contesting cant with party affiliation ?-189 Pakpattan-H Allah Yar Chishti NA GHULAM QADIR IAN ALIAS MUNNAY	ppp 2	11,200 27,577	No.	Names of contesting ca with party attillat PP-189 Sabiwal-VIII Mr. Allah Yar Pir Allah Yar Chishti	IND PPP	512 26,911	No. 1. 2.	Names of conusting can with party affiliand PP-189 Sahiwal-VIII PEER ALLAH YAR CHISHTI Mr. Ghulam Qadir Rana	III on	22,968	No.	PP-191 PIR AI CHISI Ch. M	es of contesting candida with party affiliation Sahiwal-XI LAH-YAR	131	27.076	
Names of contesting cans with party affiliation -189 Pakpattan-H Allah Yar Chishti NA GHULAM QADIR AN AEIAS MUNNAY AN AMAGAMANAY AN Muhammad Khan	ppp 2	21,200 27,577 396	1. 2. 3.	Names of contesting ca with party attitlat PP-189 Sahiwal-VIII Mr. Allah Yar Pir Allah Yar Chishti Ch. Ghulam Haider Mohla	IND PPP PIF	512 26,911	1. 2. 3.	Names of conusting can with party affiliant PP-189 Sahiwal-VIII PEER ALLAH YAR CHISHTI Mr. Ghulam Qadir Rana Syed Riaz Hussain Shah	IJI IND	22,968 15,787	No. 1. 2.	PP-191 PIR AI CHISI Ch. M	es of conusting candida with party affiliation Sahiwal-XI LLAH-YAR ITI uhaminad Akram	IJI PPP	27,076 17,329	
Names of contesting cans with party affiliation 2-189 Pakpattan-H Allah Yar Chishti and GHULAM QADIR	PPP 2 PML(N) 2 PTI IND	21,200 27,577 -396	No. 1. 2. 3.	Names of contesting ca with party attillat PP-189 Sabiwal-VIII Mr. Allah Yar Pir Allah Yar Chishti Ch. Ghulam Haider Mohla MR. GHULAM QADIR RANA	IND PPP PIF PML	512 26,911 799 N) 27,991	1. 2. 3.	Names of conusting can with party affiliand PP-189 Sahiwal-VIII PEER ALLAH YAR CHISHTI Mr. Ghulam Qadir Rana Syed Riaz Hussain Shah Mr. Manzoor	IJI IND PDA IND	22,968 15,787 8,645	No. 1. 2.	PP-191 PIR AI CHISI Ch. M	es of conusting candida with party affiliation Sahiwal-XI LLAH-YAR ITI uhaminad Akram	IJI PPP	27,076 17,329	
Names of contesting cans with party affiliation -189 Pakpattan-H Allah Yar Chishti NA GHULAM QADIR IAN ALIAS MUNNAY AN IAN Muhammad Khan IA Advocate Ghulam Qadir Muhammad Ahsan	PPP 2 PML(N) 2	21,200 27,577	No. 2. 3. 4.	Names of contesting ca with party attitlat PP-189 Sahiwal-VIII Mr. Allah Yar Pir Allah Yar Chishti Ch. Ghulam Haider Mohla MR. GHULAM QADIR	IND PPP PIF	512 26,911 799 N) 27,991	1. 2. 3. 4. 5.	Names of conusting can with party affiliants PP-189 Sahiwal-VIII PEER ALLAH YAR CHISHTI Mr. Ghulam Qadir Rana Syed Riaz Hussain Shah Mr. Manzoor Mian Ejaz Hussain Sabir	IJI IND PDA IND	22,968 15,787 8,645 336	No. 1. 2.	PP-191 PIR AI CHISI Ch. M	es of conusting candida with party affiliation Sahiwal-XI LLAH-YAR ITI uhaminad Akram	IJI PPP	27,076 17,329	
Names of contesting canswith party affiliation  189 Pakpattan-H  Allah Yar Chishti  NA GHULAM QADIR AN ALIAS MUNNAY AN h Muhammad Khan a Advocate Ghulam Qadir  Muhammad Ahsan	PPP 2 PML(N) 2 PTI IND	21,200 27,577 -396	No. 1. 2. 3.	Names of contesting ca with party attillat PP-189 Sabiwal-VIII Mr. Allah Yar Pir Allah Yar Chishti Ch. Ghulam Haider Mohla MR. GHULAM QADIR RANA Mr. Muhammad Raza	IND PPP PIF PML	512 26,911 799 N) 27,991	No. 1. 2. 3. 4. 5.	Names of conusting can with party affilians PP-189 Sahiwal-VIII PEER ALLAH YAR CHISHTI Mr. Ghulam Qadir Rana Syed Riaz Hussain Shah Mr. Manzoor Mian Ejaz Hussain Sabir Mr. Muhammad Zaman Khan	IJI IND PDA IND IND PAT	22,968 15,787 8,645 336 297	1. 2.	PP-191 PIR AI CHISI Ch. M	es of conusting candida with party affiliation Sahiwal-XI LLAH-YAR ITI uhaminad Akram	IJI PPP	27,076 17,329	
Names of contesting canswith party affiliation 189 Pakpattan-H Allah Yar Chishti NA GHULAM QADIR AN ALIAS MUNNAY AN 1 Muhammad Khan 1 Advocate Ghulam Qadir Muhammad Ahsan	PPP 2 PML(N) 2 PTI IND	396 1,341 143	No. 1. 2. 3.	Names of contesting ca with party attillat PP-189 Sabiwal-VIII Mr. Allah Yar Pir Allah Yar Chishti Ch. Ghulam Haider Mohla MR. GHULAM QADIR RANA Mr. Muhammad Raza	IND PPP PIF PML	512 26,911 799 N) 27,991 1 467	1. 2. 3. 4. 5. 6.	Names of conusting can with party affiliand PP-189 Sahiwal-VIII PEER ALLAH YAR CHISHTI Mr. Ghulam Qadir Rana Syed Riaz Hussain Shah Mr. Manzoor Mian Ejaz Hussain Sabir Mr. Muhammad Zaman	IJI IND PDA IND IND PAT	22,968' 15,787 8,645' 336 297 295 245	1. 2. 3.	PP-191 PIR AI CHISI Ch. M	es of conusting candida with party affiliation Sahiwal-XI LLAH-YAR ITI uhaminad Akram	IJI PPP	27,076 17,329 520	.5
Names of contesting cans with party affiliation 189 Pakpattan-H Allah Yar Chishti NA GHULAM QADIR AN ALIAS MUNNAY AN I Muhammad Khan Advocate Ghulam Qadir Muhammad Ahsan	PPP 2 PML(N) 2 PTI IND	21,200 27,577 -396	No. 1. 2. 3.	Names of contesting ca with party attillat PP-189 Sabiwal-VIII Mr. Allah Yar Pir Allah Yar Chishti Ch. Ghulam Haider Mohla MR. GHULAM QADIR RANA Mr. Muhammad Raza	IND PPP PIF PML	512 26,911 799 N) 27,991	No. 1. 2. 3. 4. 5.	Names of conusting can with party affilians PP-189 Sahiwal-VIII PEER ALLAH YAR CHISHTI Mr. Ghulam Qadir Rana Syed Riaz Hussain Shah Mr. Manzoor Mian Ejaz Hussain Sabir Mr. Muhammad Zaman Khan	IJI IND PDA IND IND PAT	22,968' 15,787 8,645' 336 297 295 245 48,573 552	1. 2. 3.	PP-191 PIR AI CHISI Ch. M	es of conusting candida with party affiliation Sahiwal-XI LLAH-YAR ITI uhaminad Akram	IJI PPP	27,076 17,329 520 44,92	15:
Names of contesting canswith party affiliation  189 Pakpattan-H  Allah Yar Chishti  NA GHULAM QADIR AN ALIAS MUNNAY AN h Muhammad Khan a Advocate Ghulam Qadir  Muhammad Ahsan	PPP 2 PML(N) 2 PTI IND IND	396 1,341 143	No. 1. 2. 3.	Names of contesting ca with party attillat PP-189 Sabiwal-VIII Mr. Allah Yar Pir Allah Yar Chishti Ch. Ghulam Haider Mohla MR. GHULAM QADIR RANA Mr. Muhammad Raza	IND PPP PIF PML	512-26,911	No. 1. 2. 3. 4. 5.	Names of conusting can with party affilians PP-189 Sahiwal-VIII PEER ALLAH YAR CHISHTI Mr. Ghulam Qadir Rana Syed Riaz Hussain Shah Mr. Manzoor Mian Ejaz Hussain Sabir Mr. Muhammad Zaman Khan	IJI IND PDA IND IND PAT	22,968 15,787 8,645 336 297 295 245 48,573 552 49,125	1. 2. 3.	PP-191 PIR AI CHISI Ch. M	es of conusting candida with party affiliation Sahiwal-XI LLAH-YAR ITI uhaminad Akram	IJI PPP	27,076 17,329 520 44,92 46 45,35	15.
Names of contesting cans with party affiliation -189 Pakpattan-H Allah Yar Chishti NA GHULAM QADIR IAN ALIAS MUNNAY AN IAN Muhammad Khan IA Advocate Ghulam Qadir Muhammad Ahsan	PPP 2 PML(N) 2 PTI IND IND Valid Rejected	396 1,341 143 50,657 1,125	No. 1. 2. 3.	Names of contesting ca with party attillat PP-189 Sabiwal-VIII Mr. Allah Yar Pir Allah Yar Chishti Ch. Ghulam Haider Mohla MR. GHULAM QADIR RANA Mr. Muhammad Raza	IND PPP PIF PML	512 26,911 799 N) 27,991 1 467 56,680 564	No. 1. 2. 3. 4. 5.	Names of conusting can with party affilians PP-189 Sahiwal-VIII PEER ALLAH YAR CHISHTI Mr. Ghulam Qadir Rana Syed Riaz Hussain Shah Mr. Manzoor Mian Ejaz Hussain Sabir Mr. Muhammad Zaman Khan	IJI IND PDA IND IND PAT	22,968' 15,787 8,645' 336 297 295 245 48,573 552	1. 2. 3.	PP-191 PIR AI CHISI Ch. M	es of conusting candida with party affiliation Sahiwal-XI LLAH-YAR ITI uhaminad Akram	IJI PPP	27,076 17,329 520 44,92	25 67 02 02

4.

01	1997		-3"		1993				1990						
No.	THE PARTIES AND PARTIES. P. L.	ndidates on	Votes polled	S No		didates m	Votes polled	S	Sl. Names of contesting car o. with party affiliation	ndidates on	Votes	S	the contracting of	ındidates	Vot
	PP-190 Pakpattan-III				PP-190 Pakpattan-I				PP-190 Pakpattan-i		Postorie.	330	who party airman	ion	polle
1.	Mr. Irshad Baig	IND	96	Ę	Ch. Ghulam Muhammad	IND	3,957	E	MIAN GOHAR FARID	IND	to rea		PP-188 Sahiwal-VIII		
2.	Alhaj Pir Ghulam Farid Chishti	PPP	9,306	2.	Kamboh Rana Muhammad Luqman	IND	4,018	2.	AHMAD KHAN	Ш	17,572	, Tr	Mr. Khadim Hussain Tahir	PAI	72
	DEWAN AZMAT SAID MUHAMMAD CHISHTI	PML(N)	28,975	3.	Khan Mr. Rehmat Ali Khokhar	IND	689	3.			17,043	2.	Mr. Ghulam Farid	IND	29
4.	Mr. Riaz Arshad Niazi	PTI	435	4.	Sardar Muhammad	MDM	482	4.	radio mana	PDA	9,158	3.	MR. GHULAM FARID CHISHTI	m	19,41
	Sardar Muhammad Mushtaq Ahmed	IND	240	5,	Mushtaq Ahmad Dogar Syed Manzoor Hussain	IND	142	5.	Commonweal Common Commo	IND	7,099		Mr. Qasim Bodla	ANP	10,997
6.	Sahibzada Khadim Hussain Tahir	IND	55	6.	Gillani Sahibzada Azmat Said	IJM	8,002	500	Khan Hafiz Abdul Rauf	PNP	1,091	5.	Mr. Muhammad Farooq Khan	PNP	912
	Mr. Ghulam Farid Talwala	IND	262	7.	Muhammad Chishti Mr, Ghulam Farid Tall	MKP(I)	163		Rao Liaqat Ali Khan,	PAT	561	6.	Mr. Muhammad Luqman	PPP	18,715
8.	Mr. Qasim Bodla	ANP	636	8,	Wala MR. GHULAM FARID	PML(N)		8	Advocate Rana Muhammad	IND	336				
	Mian Ahmad Raza Khan Maneka	IND	188		CHISHTI Mr. Muhammad Hassan	IND	171	502	Luqmun Mr. Ghulam Farid	IND	240				
),	Mian Atta Muhammad Maneka	IND	13,459	10.	Chishti Mian Gohar Farid Khan	IND	8,169	88	wit. Chimam Parid	IND	54				
le l	Mian Ghulam Muhammad Ahmed Khan Maneka	IND	88		Maneka Mian Manzoor Ahmad Khan Maneka	PPP	15,330								
		Valid Rejected	53,740 1,915				57,374 830				53,154				51,057
		Total	55,655				58,204				913				567
	Registerede voters	Į.	.56,417				42.347				54,067				51,633
ti	Percentage of votes polled o registered voters	(3	5.58%)				1.89%)				1,28,340			1	.28.264
						(54)	1.05/%)	12		(4	(2.13%)			TGH	0.26%)

	1997				1993				1990				1988		
	St. Names of contesting ca to, with party affiliati		Vestes polled	SI. No.			Votes polled	SI. No.	Names of contesting can with party affiliation		Votes polled	St. No.	Names of contesting candid with party affiliation	ates	Votes polled
	PP-191 Pakpattan-IV				PP-191 Pakpattan-II				PP-191 Pakpattan-II				PP-189 Sahiwal-1X		
1.	Mr. Ahmad Raza Anjum	PTI	516	Ĺ	PIR MUHAMMAD SHAH KHAGGA	PML(J)	27,170	1,	MR. MUHAMMAD SHAH KHAGGA	Ш	28,873	t <sub>e</sub>	Mr. Ahmed Ali Baino	ш	13,362
2.	Mr. Ahmad Shah Khagga	IND	207	2.	Rana Muhammad Jamil Akram	IND	1,021	2.	Mr. Muhammad Jafur Hayat	PDA	17,459	2,	Mr. Muhammad Jaffer Havat	IND	6,58
3.	Rana Muhammad Luqman	IND	773	3.	Sardar Mansab Ali Dogur	PML(N	21,741	3.	Mr. Ghulam Muhammad	IND	896	3,	MR. MUHAMMAD SHAH KHAGGA	IND	16,93
4.	SARDAR MANSIB ALI DOGAR	IND	23,616		Mr. Muhammad Jaffar Hayat	IND	89	4.	Mr. Muhammad Shamshad Choudhry	IND	758	4.	Mr. Muntaz Hussain	ppp	16.372
5.	Mr. Muhammad Shah Khagga	PML(N)	22,285		Mian Rashid Ahmad Khan	PIF	598	5.	Alhaj Mian Ahmad Ali Baito	IND	206				
Ó.	Mian Farukh Mumtaz Khan Maneka	IND	776					6.	Rana Muhammad Luqman	IND	142	10			
		Valid Rejected	48,173 1,953				50,619 501				48,334 458				53,252 447
		Total	50,126				51,120		:0		48,792				53,695
	Registerede voters Percentage of votes polled		1,33,290				1,24,103				1.12.028				1,29,99
	to registered voters	(	37.60%)			(	41.19%)				(43.55%)				(41.31%)

	1997				1993				1990				1988		
SI. No.	Names of contesting can with party affiliation		Votes polled	SI. No.	Names of contesting cane with party affiliation		Votes solled	SI. No.			Votes polled	SI, No.	Names of contesting c with party affilia		Votes polled
	PP-192 Vehari-1				PP-192 Vehari-I				PP-192 Vehari-I				PP-192 Vehari-I		
Ť	Mr. Allah Rukha	IND	284	I.	Sardar Muhammad Khan Khichi	IND	18,173	1,	MIAN MAHFOOZ AHMAD	LH	26,098	Í.	MR. ISRAR AHMAD KHAN	PPP	30,946
2.	Doctor Ran Ashiq Ali Khan	IND	60	2.	MR. MEHMOOD HAYAT KHAN	PPP	27,676	2.	Mr. Muhammad Tariq Khan	PDA	24,163	2.	Mr. Mehfooz Ahmad	111	22.543
	Sardar Muhammad Khan Khichi	IND	4,406	3.	Mian Zahid Nawaz	PML(N)	16,184	3.	Sardar Muhammad Khan Khichi	IND	13,034	3.	Mr. Manzoor Hussain	IND	383
45:	Mr. Muhammad Aqcel Awaisi	AQP	784	4.	Mian Mushtaq Ahmed	IND	285	4.	Mr. Aman Ullah Khan	PAT	349				
5.	Mr. Muhammad Mumqaz Khan Khichi of Umar Khichi	PII	13711												
6.	Mr. Mahmood Hayat Khan alias Tochi Khan	PPP	18,463												
7.	MIAN ZAHID NAWAZ	PML(N)	31.718												
8.	Mr. Yaqoob Ali Khan <i>alias</i> Munnay Khan	IND	608										\ <del>*</del>		
		Valid	57,434				62.318				20000	_			
		Rujected					553				63,644 629				53,872 433
		Total	58,437				62,871				64,273				54,305
	Registerede voters Percentage of votes polled		1.25,412			Ī	.23,023				1,14,392				1.15,697
	to registered voters	-	46.59%)			(.5	1.11%)				(56.19%)			,	46,94%)

	1997				1993				1990				1988		
S. No			Votes polled	SI No.			Votes nolled	St. No.	Names of contesting car with party affiliati		Votes polled	St. No.	Names of contesting cardi- with party affiliation	Innes	Votes polled
	PP-193 Vehari-II				PP-193 Vehari-II				PP-193 Vehari-II				PP-193 Vehari-II		
ĵ.	Mr. Irshad Ahmed Ghallvi	PML(N)	14,990	To.	Engineer Arshad Chishti	IND	147	Es	MR. SAEED AHMED KHAN	HI	41.361	1.	Mr. Hayatullah Khan	PPP	23,716
2.	Mr. Azhar Hussain Khan Khakwani	PPP	5,230	2::	Chaudhry Irshad Ahmed	PML(N)	13,078	2.	Mr. Muhammad Aslam Khan	PDA	22,344	2.	MR. SAEED AHMAD KHAN	131	26,919
3.	Albaj Muhammad Younis Saced	IND	76	3.	HAJI MUHAMMAD ASLAM KHAN	IND	27,496	3,-	Raja Muhammad Sadiq	IND	394	-3.	Syed Muhammad Alamdar Hussain Shah	IND	2,067
4,	Haji Muhammad Aslam Khan	IND	10,701	4.	Mr. Sneed Ahmed Khan Manais	PML(J)	24,552					4.	Mr. Qamar Mohi-ud-Din	PAI	5,353
5.	Sardar Aslam Hayat Khan Khichi	PTI	261	5.	Mr. Ghulam Abbas Khan	MDM	1,207						Mst. Baigan	IND	8.
6.	MR. SAEED AHMAD KHAN MANAIS	PML(J)	27.735									6.	Mr. Noor Muhammad Khan	IND	67
7:	Mr. Abdul Ghani	IND	267												
8.	Malik Riaz Muhammad Miswan	IND	43												
		Valid	59,303				66,480				64,099				58,203
		Rejected	7.7				589				555				360
		Total	61,922				67,069				64.654				58.57
	Registerede voters		1,30,148				,25,579				1,17,441				1,16,93
	Percentage of votes polled to registered voters	C	47.57%)			(	53,41%)				(55,05%)				(50.09%

	1997				1993					1990				1988		
SI. No.	Names of contesting can with party affiliatio		Votes polled	SI No			Votes polled		SL I	Names of contesting car with party affiliation		Votes polled		St. Names of contesting color. with party affilial		Vote polle
	PP-194 Vehari-III				PP-194 Vehari-III				PP	-194 Vehari-III				PP-194 Vehari-III		
	Mr. Aftab Ahmed Khan	IND	11,430	t.	Ch. Mehmood Ahmed	IND	17	7		JI GHULAM HAIDER	Ш	27,01	7	. HAJI GHULAM HAIDER	ш	15.04
	Khichi Pir Moj Darya	IND	1,200	2,	Cheema, Advocate HAJI GHULAM HAIDER KHAN	PML(	N) 21,12	9		Muhammad Shabbir	PDA	14,24	2	KHAN KHICHI  Khan Muhammad Khan	NPP	(K) 5,99
	Mr. Javed Ighal Khan	IND	146	3.		PPP	13,01	3	3. Mr.	Muhammad Iqbal	IND	10,18	8	3. Khan Mumtaz Khan	PPP	6.0
	Chaudhary Shoukat Ali	IND	489	4.	Rao Muhammad Shabbir alias Biloo	IND	7	5	4. Qaz	zi Muhammad Ismail	IND	1,12	0	Khichi Rao Muhammad Shabhir	IND	8,1
	Arain HAJI GHULAM HAIDER KHAN KHICHI	PML(N)	21,493	5.	Mr. Muhammad Alzal Khan	IND	25	7		Muhammad Riaz	IND	41	4	5. Mr. Muhammad Hanif	IND	5,2
1	Khan Mushtaq Ahmud	IND	229	6.	Mr. Muhammad Iqbal Khan Khichi	PML(	J) 20,29	7	Kni	41)				S. Mr. Maqbool Hussain	IND	2,3
	Khan Rao Muhammad Shabir	IND	10,660		Khan Kinciii								7	Khan Khichi J. Malik Anjum Nawaz	PAI	5,1
	Bilu Khan Sardar Aslam Hayat Khan Khashi	PTI	537										1	Mian Muhammad Iqbal	IND	
	Khichi Mr. Qurban Ali	AQP	485											(Retired)		
	Mr. Muhammad Ali Mr. Mehmood Ahmed	IND	202 194													
)	Cheema		Vendore				7257.000	127				1000	0			
3		Valid Rejected	47,065 1,465				54,94 34					52,98 47				47.9 4
		Total	48,530				55,28	9			7	53,45	1			48,3
	Registerede voters		1,11,402				1,08,94	5	W			1,04,49	5			1,04,1
	Percentage of votes polled to registered voters		(43.56%)				(50.75%	)				(51.15%	3			(46,46
	1997				1993	austo	Water	'ei	Nam	1990	thre	Votes	ŠĮ.	1988	nos.	Potion
	1997 Names of contesting cand with pury affiliation		votes:	SI. No.	1993 Names of contesting candic with party affiliation		Votes	SI.		1990 acs of contesting candida with party affiliation		Votes polled	St. No.	1988 Names of contosting candida with party affiliation		loues officed
	Names of contesting cand			No.	Names of contesting candid					nes of contesting candida			No.	Names of contesting candida		
PI Ch	Names of contesting cand with party affiliation 2-195 Vehari-IV Nazar Muhammad	pi		No.	Names of contesting candle with party affiliation				PP-19:	nes of contesting candida with party affiliation 5 Vehari-IV AZAR			No.	Names of contesting candida with party affiliation		
PI Ch	Names of concesting cand with party affiliation 2-195 Vehari-IV Nazar Muhammad ggal	IND	3,464	No. 1	Names of contesting candle with party affiliation PP-195 Vehari-IV Agha Saleem Khurshid Rana Tahir Mahmood	P	nolled	No.	PP-19	with party affiliation  5 Vehari-IV  AZAR  AMMAD DUGGAL		polled	No.	Names of contesting candida with party affiliation PP-195 Vehari-IV	· P	otted
PI Ch Du Ra	Names of comesting cand with pury affiliation 2-195 Vehari-IV . Nazar Muhammad ggal nu Tahir Mahmood	IND	3,464 5,847	No. 1	Names of contesting candia with party affiliation PP-195 Vehari-IV Agha Saleem Khurshid Rana Tahir Mahmood Chan Mr. Faqir Hussain	ррр	3,44()	No.	PP-19: CH. N MUH/ Mr. W Malik	nes of contesting candida with party affiliation 5 Vehari-IV AZAR AMMAD DUGGAL aqar Azzem Muhammad	ND	33,823	No.	Names of contesting candida with party affiliation PP-195 Vehari-IV Agha Saleem Khurshid	ppp	6,933
PI Ch Du Ra Mi Sa M	Names of contesting candwith pury affiliation 2-195 Vehari-IV  Nazar Muhammad ggal na Tahir Mahmood  G Muhammad Aslam ggu  Muhammad Akram	IND IND	3,464 5,847 366	2. 11 3. 14 4. 1	Names of contesting candle with party affiliation  PP-195 Vehari-IV  Agha Saleem Khurshid  Rana Tahir Mahmood  Chan  Mr. Faqir Hussain  Thaudhry  Mr. Muhammad Aslam	PPP IND	3,44() 15,488	No.	PP-19: CH. N MUH/ Mr. W Malik Jehang	nes of contesting candida with party affiliation  5 Vehari-IV  AZAR  AMMAD DUGGAL  hajar Azzem  Muhammad  gir	ND UI	33,823 27,401	No. 1. 2.	Names of contenting candida with party affiliation  PP-195 Vehari-IV  Agha Saleem Khurshid  Mr. Aftab Ahmad Khan	ppp NPP(K)	6.933 190
PI Ch Du Ra M Sa M Sh M	Names of contexting candwitti pury affiliation 2-195 Vehari-IV . Nazar Muhammad ggal na Tahir Mahmood .  Muhammad Aslam ggu , Muhammad Akram ahid .  R. MUHAMMAD	IND IND IND	3,464 5,847 366 872	No. 1 2 1 3 1 4 1 5 1 1 5 1 1	Names of contesting candia with party affiliation PP-195 Vehari-IV Agha Saleem Khurshid Kana Tahir Mahmood Chan Ar: Faqir Hussain Chaudhry Ar: Muhammad Aslam Saggu Ar: Muhammad Sarwar	PPP IND IND	3,440 15,488 968	1. 2. 3. 4.	PP-199 CH. N MUHA Mr. W Malik Jehang Ch. M	es of contesting candida with party affiliation 5 Vehari-IV AZAR AMMAD DUGGAL aqar Azeem Muhammad gir uhammad Aslam	IND UI PDA	33.823 27.401 2,731	1. 2. 3. 4.	Names of contesting candida with party affiliation  PP-195 Vehari-IV  Agha Saleem Khurshid  Mr. Aftab Ahmad Khan  Ch. Nazar Muhammad	PPP NPP(K) IND	6.933 190 17,409
PI Ch Du Ra Mi Sh Mi Sh Mi Sh Mi	Names of contesting candwith pury affiliation 2-195 Vehari-IV  Nazar Muhammad ggal na Tahir Mahmood  E Muhammad Aslam ggu  Muhammad Akram lahid  R, MUHAMMAD QJB KHURSHID	DIND IND IND IND IND	3,464 5,847 366 872 27,958	2. 11 3. 14 5. 16 6. 1	Names of contesting candis with party affiliation PP-195 Vehari-IV Agha Saleem Khurshid Rana Tahir Mahmood Chan Mr. Faqir Hussain Chaudhry Mr. Muhammad Aslam Saggu	PPP IND IND	3,440 15,488 968 475 249	1. 2. 3. 4.	PP-19: CH. N MUHA Mr. W Malik Jehang Ch. M	nes of contesting candidate with party affiliation  5 Vehari-IV  AZAR  AMMAD DUGGAL  aqar Azeem  Muhammad  gir  uhammad Astam  bdul Haq Duggal	IND UII PDA IND	33,823 27,401 2,731 1,426	1. 2. 3. 4. 5.	Names of contenting candida with party affiliation  PP-195 Vehari-IV  Agha Saleem Khurshid  Mr. Aftab Ahmad Khan  Ch. Nazar Muhammad  Rana Muhammad Ilyas	PPP NPP(K) IND IND	6,933 190 17,409 2,115
PI Ch Du Ra M Sa M Sh M Sh M Sh M	Names of contesting candwith purty affiliation 2-195 Vehari-IV  Nazar Muhammad ggal na Tahir Mahmood  Muhammad Aslam ggu E, Muhammad Akram ahid R, MUHAMMAD AQIB KHURSHID E, Muhammad Hussain	IND IND IND IND IND IND IND	3,464 5,847 366 872 27,958	No	Names of contesting candle with party affiliation  PP-195 Vehari-IV  Agha Saleem Khurshid  Rana Tahir Mahmood  Chan  Mr. Faqir Hussain  Thaudhry  Mr. Muhammad Aslam  Saggu  Mr. Muhammad Sarwar  Thaudhry  MIAN MUHAMMAD  SAQIB KHURSHID  Mr. Nazar Muhammad	PPP IND IND IND IND PNP	3,440 15,488 968 475 249	1. 2. 3. 4. 5.	PP-19: CH. N MUHA Mr. W Malik Jehang Ch. M	nes of contesting candidate with party affiliation  5 Vehari-IV  AZAR  AMMAD DUGGAL  anar Azzem  Muhammad  gir  uhammad Aslam  bdul Haq Duggal	IND UII PDA IND	33,823 27,401 2,731 1,426 472	1. 2. 3. 4. 5. 6.	Names of contesting candida with party affiliation  PP-195 Vehari-IV  Agha Saleem Khurshid  Mr. Aftab Ahmad Khon  Ch. Nazar Muhammad  Rana Muhammad Ilyas  Mr. Zahid Anwar Wahila  Mr. Tahir Mahmood  Mr. Muhammad Amir	PPP NPP(K) IND IND IND	6,933 190 17,409 2,115 75
PI Ch Du Ra M Sa M Sh M Sh M Sh M	Names of comesting candwith purty affiliation 2-195 Vehari-IV  Nazar Muhammad ggal na Tahir Mahmood  Muhammad Aslam ggu r, Muhammad Akram ahid R, MUHAMMAD QJB KHURSHID r, Muhammad Hussain or alias Muhammad	IND IND IND IND IND IND IND	3,464 5,847 366 872 173	No	Names of contesting candia with party affiliation  PP-195 Vehari-IV  Agha Saleem Khurshid  kana Tahir Mahmood  chan  Ar Faqir Hussain  Thaudhry  Ar, Muhammad Aslam  saggu  Ar, Muhammad Sarwar  Thaudhry  MIAN MUHAMMAD  SAQIB KHURSHID	PPPP IND IND IND PNP PML(N)	3,440 15,488 968 475 249 31,413	1. 2. 3. 4. 5.	PP-19: CH. N MUHA Mr. W Malik Jehang Ch. M	nes of contesting candidate with party affiliation  5 Vehari-IV  AZAR  AMMAD DUGGAL  anar Azzem  Muhammad  gir  uhammad Aslam  bdul Haq Duggal	IND UII PDA IND	33,823 27,401 2,731 1,426 472	1. 2. 3. 4. 5. 6.	Names of contesting candida with party attilitation  PP-195 Vehari-IV  Agha Saleem Khurshid  Mr. Aftab Ahmad Khan  Ch. Nazar Muhammad  Rana Muhammad Ilyas  Mr. Zahid Anwar Wahila  Mr. Tahir Mahmood  Mr. Muhammad Amir  Khan  Mr. Muhammad Tufail	PPP NPP(K) IND IND IND PAI	6,933 190 17,409 2,115 75 577 4,112
PI Ch Du Ra Mi Sh Mi Sh Mi Sh Mi To	Names of comesting candwith purty affiliation 2-195 Vehari-IV  Nazar Muhammad ggal na Tahir Mahmood  Muhammad Aslam ggu r, Muhammad Akram ahid R, MUHAMMAD QJB KHURSHID r, Muhammad Hussain or alias Muhammad	IND IND IND IND IND IND IND	3,464 5,847 366 872 173	No	Names of contesting candia with party affiliation PP-195 Vehari-IV Agha Saleem Khurshid Rana Tahir Mahmood Chan Mr. Faqir Hussain Chaudhry Mr. Muhammad Aslam Saggu Mr. Muhammad Sarwar Chaudhry MIAN MUHAMMAD SAQIB KHURSHID Mr. Nazar Muhammad Duggal	PPP IND IND IND PNP PML(N)	3,440 15,488 968 475 249 31,413	1. 2. 3. 4. 5.	PP-19: CH. N MUHA Mr. W Malik Jehang Ch. M	nes of contesting candidate with party affiliation  5 Vehari-IV  AZAR  AMMAD DUGGAL  anar Azzem  Muhammad  gir  uhammad Aslam  bdul Haq Duggal	IND UII PDA IND	33,823 27,401 2,731 1,426 472	1. 2. 3. 4. 5. 6. 7. 8. 9.	Names of contenting candida with party affiliation  PP-195 Vehari-IV  Agha Saleem Khurshid  Mr. Aftab Ahmad Khan  Ch. Nazar Muhammad  Rana Muhammad Ilyas  Mr. Zahid Anwar Wahila  Mr. Tahir Mahmood  Mr. Muhammad Amic  Khan	PPP NPP(K) IND IND IND IND IND	6.933 190 17,409 2,115 75 577 4,112 10,125
PI Ch Du Ra M Sa M Sh M Sh M Sh M	Names of contesting candwith pury affiliation 2-195 Vehari-IV  Nazar Muhammad ggal nu Tahir Mahmood  E. Muhammad Aslam ggu  E. Muhammad Akram lagu  B. Muhammad Akram lagu  B. Muhammad Hassain  B. Muhammad Hussain  B. Mu	IND IND IND IND IND IND IND Valid	3,464 3,464 3,5,847 366 872 27,958 173	No	Names of contesting candia with party affiliation PP-195 Vehari-IV Agha Saleem Khurshid Rana Tahir Mahmood Chan Mr. Faqir Hussain Chaudhry Mr. Muhammad Aslam Saggu Mr. Muhammad Sarwar Chaudhry MIAN MUHAMMAD SAQIB KHURSHID Mr. Nazar Muhammad Duggal	PPP IND IND IND PNP PML(N)	3,440 15,488 968 475 249 31,413 16,189 103	1. 2. 3. 4. 5.	PP-19: CH. N MUHA Mr. W Malik Jehang Ch. M	nes of contesting candidate with party affiliation  5 Vehari-IV  AZAR  AMMAD DUGGAL  anar Azzem  Muhammad  gir  uhammad Aslam  bdul Haq Duggal	IND UII PDA IND	33,823 27,401 2,731 1,426 472	1. 2. 3. 4. 5. 6. 7. 8. 9.	Names of contenting candida with party affiliation  PP-195 Vehari-IV  Agha Saleem Khurshid  Mr. Aftab Ahmad Khan  Ch. Nazar Muhammad  Rana Muhammad Ilyas  Mr. Zahid Anwar Wahila  Mr. Tahir Mahmood  Mr. Muhammad Amir  Khan  Mr. Muhammad Tufail  Waraich  Mr. Noor Ahmad	PPP NPP(K) IND	6,933 190 17,409 2,115 75 577 4,112 10,125 186 18,994
PI Ch Du Ra M Sh M Sh M Tc H	Names of contesting cand with pury affiliation  2-195 Vehari-IV  Nazar Muhammad agal an Tahir Mahmood  Muhammad Aslam agu  Muhammad Akram ahid  R. MUHAMMAD AQIB KHURSHID  R. Muhammad Hussain or alias Muhammad assan Toor	IND IND IND IND IND IND IND Valid Rejected	3,464 5,847 366 872 27,958 173	No	Names of contesting candia with party affiliation PP-195 Vehari-IV Agha Saleem Khurshid Rana Tahir Mahmood Chan Mr. Faqir Hussain Chaudhry Mr. Muhammad Aslam Saggu Mr. Muhammad Sarwar Chaudhry MIAN MUHAMMAD SAQIB KHURSHID Mr. Nazar Muhammad Duggal	PPP IND IND IND PNP PML(N)	3,440 15,488 968 475 249 31,413 16,189 103	1. 2. 3. 4. 5.	PP-19: CH. N MUHA Mr. W Malik Jehang Ch. M	nes of contesting candidate with party affiliation  5 Vehari-IV  AZAR  AMMAD DUGGAL  anar Azzem  Muhammad  gir  uhammad Aslam  bdul Haq Duggal	IND UII PDA IND	33,823 27,401 2,731 1,426 472 135	1. 2. 3. 4. 5. 6. 7. 8. 9.	Names of contenting candida with party affiliation  PP-195 Vehari-IV  Agha Saleem Khurshid  Mr. Aftab Ahmad Khan  Ch. Nazar Muhammad  Rana Muhammad Ilyas  Mr. Zahid Anwar Wahila  Mr. Tahir Mahmood  Mr. Muhammad Amir  Khan  Mr. Muhammad Tufail  Waraich  Mr. Noor Ahmad	PPP NPP(K) IND	6.933 190 17,409 2,115 75 577 4,112 10,125 186 18,994 60,716 722
Ch Du Ra M Sa M Sh M To H	Names of contesting cand with pury affiliation  2-195 Vehari-IV  Nazar Muhammad agal an Tahir Mahmood  Muhammad Aslam agu  Muhammad Akram ahid  R. MUHAMMAD AQIB KHURSHD  R. Muhammad Hussain or alias Muhammad assan Toor	IND IND IND IND IND IND IND IND AI  Valid Rejected	3,464 3,464 3,5,847 366 872 27,958 173	No	Names of contesting candia with party affiliation PP-195 Vehari-IV Agha Saleem Khurshid Rana Tahir Mahmood Chan Mr. Faqir Hussain Chaudhry Mr. Muhammad Aslam Saggu Mr. Muhammad Sarwar Chaudhry MIAN MUHAMMAD SAQIB KHURSHID Mr. Nazar Muhammad Duggal	PPPP IND IND IND PNP PML(N) PIF	3,440 15,488 968 475 249 31,413 16,189 103	1. 2. 3. 4. 5.	PP-19: CH. N MUHA Mr. W Malik Jehang Ch. M	nes of contesting candidate with party affiliation  5 Vehari-IV  AZAR  AMMAD DUGGAL  anar Azzem  Muhammad  gir  uhammad Aslam  bdul Haq Duggal	IND UII PDA IND	33,823 27,401 2,731 1,426 472 135	1. 2. 3. 4. 5. 6. 7. 8. 9.	Names of contenting candida with party affiliation  PP-195 Vehari-IV  Agha Saleem Khurshid  Mr. Aftab Ahmad Khan  Ch. Nazar Muhammad  Rana Muhammad Ilyas  Mr. Zahid Anwar Wahila  Mr. Tahir Mahmood  Mr. Muhammad Amir  Khan  Mr. Muhammad Tufail  Waraich  Mr. Noor Ahmad	PPP NPP(K) IND	6,933 190 17,409 2,115 75 577 4,112 10,125 186 18,994

	1997				1993				1990				1988		
SI.	Names of contesting cand with party affiliation		Votes polled	SI. No.	Names of contesting cand with party affiliation		Votes polled	SI. No.	Names of contesting car with party affiliation		Votes polled	SI.			Votes
	PP-196 Vehari-V				PP-196 Vehari-V				PP-196 Vehari-V				PPP-196 Vehari-V		
L	Mr. Ahmad Ali Nadeem Khokhar	IND	101	Ü	Mr. Ahmad Ali Nadeem Dewan	IND-	214	1.	MR. MUHAMMAD ZARGHAM KHAN	PDA	19,017	1.	Mr. Allahyar Khan	IND	1.663
2.	Haji Khadim Hussain Bajwah	PPP	5,882	2.	Mr. Muhammad Zargham Khan Khakwani	PPP	22,740	2.	Mian Javed Mumtaz Khan Daultana	IJI	18,455	2.	Mr. Muhammad Zargham Khan	IND	16,183
3.	Mr. Karam Khan Kamira	PTI	525	3.	MIAN JAVED MUMTAZ KHAN DAULTANA	PML(	N) 30,127	3.	Mr. Muhammad Ayyuh Khan	IND	10.761	3.	Malik Riaz Ahmad Langaryal	ppp	6,517
4.	Mr. Muhammad Amjad Hayat Khan Khakwani	IND	459					4.	Mr. Muhammad Ayyaz Khan Khakwani	IND	294	.4.	MIAN JAVED MUMTAZ KHAN DAULTANA	133	19,688
5.		IND	2,348												
6.	Mr. Muhammad Zargham Khan Khakwani	IND	14.268				-								
7.	MIAN SIKANDAR ALI KHAN DAULTANA	PML(N)	22.886												
		Valid Rejected	46,469 1,709	_			53,081 330				48,527 417				. 44,051 516
		Total	48,178				53,411				48,944				44,567
	Registerede voters		1.19,019				1,16,388				1,06,424	П			1,06,293
	Percentage of votes polled to registered voters	9	(40,47%)				(45.89%)				(45.99%)				(41,93%)

									1990				1988		
	1997				1993 Names of contesting candi	dates	Votes	Sl.	Names of contesting cand	idates	Votes	St. No.	Names of contesting cardio with party affiliation		Votes polled
St	Names of contesting cand with party affiliation	1 Castellana	Votes polled	SL No.		Carro	polled	No.	with party affiliation		polled	· Comme			
No.	with party arrinary			-	PP-197 Vehari-VI				PP-197 Vehari-VI				PP-197 Vehari-VI		
	PP-197 Vehari-VI					PMI	(N) 29,150	ť.	CH. NAZIR AHMAD	111	28.679	1.	Chaudhry Abdul Ghafoor	IND	50
1.	CH. NAZIR AHMAD	PML(N)	31.173	I.	Haji Khushhal Muhammad Dogar	IND	673	2.	Mr. Abdur Rashid	PDA	15,203	2.	Ch. Nisar Ahmed (Retd.)	IND	18
2.	Haji Muhammad Ashiq	IND	219	2.	Mr. Zafar Alam Chaudhry		30,975	3.	CONTRACTOR AND A LINE	IND	6,289	3.	Mr. Khushhal Muhammad	m	18.321
3,	Arain Mr. Abdur Rashid Bhatti	IND	130	3.	MR. ABDUL HAMID BHATTI	PPP	30,57.2		Mr. Nisar Ahmad	IND	4,080	4.	MR. QURBAN ALI	IND	22,799
4.	Mr. Abdul Rauf Chaudhry	PILI	1,073					5.	Chaudhry	IND	2,252	5.	CHUHAN Mr. Muhammad Ashraf	JUI(D)	92
5.	Mr. Muhammad Tahir	PPP(SB	) 266						Malik Mr. Zafar Alam Chaudhry	IND	194	6.	Malik Muhammad Iqhal	IND	78
6.	Salim Ch. Malik Nosher Khan	PPP	20,843									7.	Mr. Nazir Ahmed Dogar	ppp	10.139
7.	Langrial Malik Naveed Ahmed Awan Lambardar	IND	709									8.	Mr. Nousher Khan Anjum	PAI	4,005
								_			56,697				55,502 548
		Valid	54,413				60,798 463				451				
		Rejecti					61,261	_			57,148				56,050
		Total	55,343				1,25,300	_			1,12,917				1,12.43
	Registerede voters		1,30,856				- Access				(50.61%	) (			(49.85%
	Percentage of votes polled to registered voters		(42.29%)				(48.89%	)			THE PERSON AND ADDRESS OF THE PERSON ADDRESS OF THE PERSON AND ADDRESS OF THE PERSON ADDRESS OF THE PERSON AND ADDRESS OF THE PERSON AND ADDRESS OF				

	1997				1993				1990				1988		
No			Votes polled	S No			Votes polled	S N	II. Names of contesting co. with party affilia		Votes polled	. S	II. Names of contesting ea	ndidates	Vote
	PP-198 Vehari-VII				PP-198 Vehari-VII				PP-198 Vehari-VII				PP-198 Vehari-VII		pone
t.	ALHAAJ PIR ZULFIQAR ALI CHISHTI	PML(N	33,913	T.	Ch. Abdul Latif	IND	409	1.	ALHAJ PIR ZULFIOAR	m	35,943	2 3			
2.	Col. (R) Masud Shaukat	PTI	1.975	2.		PIF	2,480		ALI CHISHTI	PDA			Ch. Abdul Majid (Reid.)	IUI(	D) 7:
3.	Khan Mr. Mehmood Akhtar	PPP	22,881	3.	Ch. Rana Muhammad Akmal	PML	N) 27,935		Ch. Muhammad Ramzan		24.287		CH. NAZIR AHMAD	IJI	29,887
	Ghumman			4.	Khan MR. MEHMOOD AKHTAI		35,887		Mr. Abdul Majeed	IND	1,441	3.	Ch. Niaz Ali	IND	211
					GHUMMAN	2 (333)	- STATE AND ST		mi. Abdul Majeed	IND	477		Mr. Abdul Hamid	PPP	28,963
		Valid	58,769				26.711	_				5.	Mr. Manzoor Ali	PAI	468
		Rejected					66,711 475				62,148 415				59,601
		Total	59,940				67,186				62,563				1,015
	Registerede voters Percentage of votes polled		1.35,073				1,32,417				1,23,975				60,616
	to registered voters	19	(44,37%)				(50.74%)				(50.46%)				1,23,697
										_	(Manual)				(49,00%)
									1990				Those		
	1997	Editor:	Votes		1993	dutes	Votes	SI	1990	litative	Votes	12	1988 Names of consisting graphs	Office.	Vene
	1997  Names of contesting cand with party affiliation		Votes	SI.	1993 Names of contesting candiwith party affiliation		Votes notled	SI. No.	1990  Names of contesting cand with party affiliation		Votes. polled	SL.	1988 Names of contesting candic with party affiliation	ntes	Votes
lo.	Names of contesting cand			No.	Names of contesting candi				Names of contesting cand			No.	Names of contesting candid	ntes	
lo.	Names of contesting cand with party affiliation			No.	Names of contesting candi with party affiliation PP-199 D. G. Khan-I KHAWAJA MUHAMMAD			No.	Names of contesting cand with party affiliation PP-199 D. G. Khan-I MR. ZAHOOR AHMAD			No:	Names of contesting candid with party affiliation		
lo.	Names of contesting cand with party affiliation PP-199 D. G. Khan-I Khawaja Muhammad Dawood Sulemani		polled	No.	Names of contesting candi with party affiliation PP-199 D. G. Khan-I		nolled	No.	Names of contesting cand with party affiliation PP-199 D. G. Khan-I		polled	No.	Names of contesting candic with party affiliation PP-199 D. G. Khan-I		polled
lo. 2.	Names of contesting cand with party affiliation PP-199 D. G. Khan-I Khawaja Muhammad Dawood Sulemani Khawaja Muhammad Sohail Sulemani	IND IND	14.262 387	No.	Names of contesting candi- with party affiliation  PP-199 D. G. Khan-I  KHAWAJA MUHAMMAD  DAWOOD SULEMANI Khawaja Muhammad  Mehbooh Sulemani	PPP IND	26.511 338	No. 1. 3.	Names of contesting cand with party affiliation PP-199 D. G. Khan-I MR. ZAHOOR AHMAD KHAN Khawaja Muhammad Dawood	Ш	32,066	No.	Names of contesting candid with party affiliation PP-199 D. G. Khan-I Mr. Ahmed Nawaz Khan	JUI(F)	11,671
la.	Names of contesting cand with party affiliation PP-199 D. G. Khan-I Khawaja Muhammad Dawood Sulemani Khawaja Muhammad Sohail Sulemani Khawaja Maqsood Ahmad	IND IND PML(N)	14.262 387 12.324	No. L 2. 3.	Names of contesting candi- with party affiliation  PP-199 D. G. Khan-I  KHAWAJA MUHAMMAD  DAWOOD SULEMANI  Khawaja Muhammad  Mehboob Sulemani  Sardar Javaid Iqbal  Quisarani	PPP IND MDM	26.511 338 5.096	No. 1. 3. 3.	Names of contesting cand with party affiliation PP-199 D. G. Khan-I MR. ZAHOOR AHMAD KHAN Khawaja Muhammad Dawood Sardar Alam Khan	IJI PDA IND	32,066 16,943 5,786	1. . 2. 3.	Names of contesting candid with party affiliation PP-199 D. G. Khan-1 Mr. Ahmed Nawaz Khan Mr. Ahmad Nawaz Khan Qaisarani Kh. Muhammad Ahmad alias Khizer Mehmood	JUI(F) IND IND	11,671 740 510
la.	Names of contesting cand with party affiliation PP-199 D. G. Khan-I Khawaja Muhammad Sohail Sulemani Khawaja Muhammad Sohail Sulemani Khawaja Magsood Ahmad SARDAR ZAHOOR AHMAD KHAN	IND IND	14.262 387	No. 1. 2. 3. 4.	Names of contesting candi- with party affiliation  PP-199 D. G. Khan-I  KHAWAJA MUHAMMAD  DAWOOD SULEMANI  Khawaja Muhammad  Mehboob Sulemani  Sardar Javaid Iqbal	PPP IND	26.511 338 5.096	No. 1. 3. 3.	Names of contesting cand with party affiliation PP-199 D. G. Khan-I MR. ZAHOOR AHMAD KHAN Khawaja Muhammad Dawood	IJI PDA	32,066 16,943	1	Names of contesting candid- with party affiliation  PP-199 D. G. Khan-1  Mr. Ahmed Nawaz Khan  Mr. Ahmad Nawaz Khan  Qaisarani  Kh. Muhammad Ahmad	JUI(F)	11,671 740
la. 2. 3.	Names of contesting cand with party affiliation PP-199 D. G. Khan-I Khawaja Muhammad Dawood Sulemani Khawaja Muhammad Sohail Sulemani Khawaja Maqsood Ahmad SARDAR ZAHOOR AHMAD KHAN QAISARANI Sardar Mir Badsha Khan	IND IND PML(N)	14.262 387 12.324	No. 1. 2. 3. 4.	Names of contesting candi- with party affiliation  PP-199 D. G. Khan-I  KHAWAJA MUHAMMAD  DAWOOD SULEMANI Khawaja Muhammad  Mehboob Sulemani Sardar Javaid Iqbal  Qaisarani Sardar Zahoor Ahmed  Qaisarani Sardar Meer Badshah	PPP IND MDM	26.511 338 5.096	1. 3. 3.	Names of contesting cand with party affiliation PP-199 D. G. Khan-I MR. ZAHOOR AHMAD KHAN Khawaja Muhammad Dawood Sardar Alam Khan Khawaja Atta Ullah Khan Mr. Tahir Masood Khan	IJI PDA IND	32,066 16,943 5,786	1. . 2. 3. 4.	Names of contesting candid with party affiliation PP-199 D. G. Khan-I Mr. Ahmed Nawaz Khan Mr. Ahmad Nawaz Khan Qaisarani Kh. Muhammad Ahmad alias Khizer Mehmood KH. MUHAMMAD DAUD Sardar Zahoor Ahmad	JUI(F) IND IND	11,671 740 510
10. 2. 3.	Names of contesting cand with party affiliation PP-199 D. G. Khan-I Khawaja Muhammad Dawood Sulemani Khawaja Muhammad Sohail Sulemani Khawaja Maqsood Ahmad SARDAR ZAHOOR AHMAD KHAN QAISARANI Sardar Mir Badsha Khan Qaisarani	IND IND PML(N) IND	14,262 387 12,324 18,739	No. 1. 2. 3. 4.	Names of contesting candi- with party affiliation  PP-199 D. G. Khan-I  KHAWAJA MUHAMMAD  DAWOOD SULEMANI  Khawaja Muhammad  Mehboob Sulemani  Sardar Javaid Iqbal  Qaisarani  Sardar Zahoor Ahmed  Qaisarani	PPP IND MDM PML(N)	26.511 338 5.096	No. 3. 4.	Names of contesting cand with party affiliation PP-199 D. G. Khan-I MR. ZAHOOR AHMAD KHAN Khawaja Muhammad Dawood Sardar Alam Khan Khawaja Alta Ullah Khan Mr. Tahir Masood Khan (Retired) Sardar Rashid Ahmad	III PDA IND	32,066 16,943 5,786 1,265	1	Names of contesting candid- with party affiliation  PP-199 D. G. Khan-I  Mr. Ahmed Nawaz Khan  Mr. Ahmad Nawaz Khan  Qaisaruni  Kh. Muhammad Ahmad  afias Khizer Mehmood  KH. MUHAMMAD  DAUD  Sardar Zahoor Ahmad  Khan Qaisaruni  Sardar Manzoor Ahmad	JUI(F) IND IND IND	11,671 740 510 17,655
10. 2. 3.	Names of contesting cand with party affiliation  PP-199 D. G. Khan-I  Khawaja Muhammad  Dawood Sulemani  Khawaja Muhammad  Sohail Sulemani  Khawaja Magsood Ahmad  SARDAR ZAHOOR  AHMAD KHAN  QAISARANI  Sardar Mir Badsha Khan  Qaisarani  Syed Safdar Abbas  Advocate	IND IND PML(N) IND IND PPP	14.262 387 12.324 18.739 474 564	No. 1. 2. 3. 4. 5.	Names of contesting candi- with party affiliation  PP-199 D. G. Khan-I  KHAWAJA MUHAMMAD  DAWOOD SULEMANI  Khawaja Muhammad  Mehboob Sulemani  Sardar Javaid Iqhal  Quisarani  Sardar Jahoor Ahmed  Qaisarani  Sardar Meer Badshah  Khan Qaisarani	PPP IND MDM PML(N)	26.511 338 5.096 22,265	No. 3. 3. 4. 5.	Names of contesting cand with party affiliation PP-199 D. G. Khan-I MR. ZAHOOR AHMAD KHAN Khawaja Muhammad Dawood Sardar Alam Khan Khawaja Atta Ullah Khan Mr. Tahir Masood Khan (Retired)	III PDA IND IND	32,066 16,943 5,786 1,265	1	Names of contesting candid- with party affiliation  PP-199 D. G. Khan-I  Mr. Ahmed Nawaz Khan  Mr. Ahmed Nawaz Khan  Qaisarani  Kh. Muhammad Ahmad  alias Khizer Mehmood  KH. MUHAMMAD  DAUD  Sardar Zahoor Ahmad  Khan Qaisarani	JUI(F) IND IND IND	11,671 740 510 17,655
10. 2. 3. 4.	Names of contesting cand with party affiliation PP-199 D. G. Khan-I Khawaja Muhammad Dawood Sulemani Khawaja Muhammad Sohail Sulemani Khawaja Magsood Ahmad SARDAR ZAHOOR AHMAD KHAN QAISARANI Sardar Mir Badsha Khan Qaisarani Syed Safdar Abbas Advocate Sahibzada Muhammad Umer Farooq Taunsvi	IND IND PML(N) IND IND IND IND	14,262 387 12,324 18,739 474 564 205	No. 1. 2. 3. 4. 5.	Names of contesting candi- with party affiliation  PP-199 D. G. Khan-I  KHAWAJA MUHAMMAD  DAWOOD SULEMANI  Khawaja Muhammad  Mehboob Sulemani  Sardar Javaid Iqhal  Qaisarani  Sardar Zahoor Ahmed  Qaisarani  Sardar Meer Badshah  Khan Qaisarani  Mr. Muhammad Bakhsh	PPP IND MDM PML(N)	26.511 338 5.096 22,265	No. 3. 3. 4. 5. 6. 7.	Names of contesting cand with party affiliation PP-199 D. G. Khan-I MR. ZAHOOR AHMAD KHAN Khawaja Muhammad Dawood Sardar Alam Khan Khawaja Atta Ullah Khan Mr. Tahir Masood Khan (Retired) Sardar Rashid Ahmad Khan Qaisarani Khawaja Muhammad Jamal	IJI PDA IND IND IND IND IND JUI(F)	32,066 16,943 5,786 1,265 223 69 32	1. . 2. . 3. . 4. . 5. . 6.	Names of contesting candid- with party affiliation  PP-199 D. G. Khan-I  Mr. Ahmad Nawaz Khan  Mr. Ahmad Nawaz Khan  Qaisarani  Kh. Muhammad Ahmad  alias Khizer Mehmood  Kh. MUHAMMAD  DAUD  Sardar Zahoor Ahmad  Khan Qaisarani  Sardar Manzoor Ahmad  Khan Qaisarani  Sardar Manzoor Ahmad  Khan Qaisarani  Sardar Manzoor Ahmad  Khan Qaisarani	JUI(F) IND IND IND IND TOPP TOPI	11,671 740 510 17,655 223 14,162 726
10. 2. 3. 4.	Names of contesting cand with party affiliation PP-199 D. G. Khan-I Khawaja Muhammad Dawood Sulemani Khawaja Muhammad Sohail Sulemani Khawaja Maqsood Ahmad SARDAR ZAHOOR AHMAD KHAN QAISARANI Sardar Mir Badsha Khan Qaisarani Syed Safdar Abbas Advocate Sahibzada Muhammad	IND IND PML(N) IND IND IND IND	14.262 387 12.324 18.739 474 564	No. 1. 2. 3. 4. 5.	Names of contesting candi- with party affiliation  PP-199 D. G. Khan-I  KHAWAJA MUHAMMAD  DAWOOD SULEMANI  Khawaja Muhammad  Mehboob Sulemani  Sardar Javaid Iqhal  Qaisarani  Sardar Zahoor Ahmed  Qaisarani  Sardar Meer Badshah  Khan Qaisarani  Mr. Muhammad Bakhsh	PPP IND MDM PML(N)	26.511 338 5.096 22,265	No. 3. 3. 4. 5. 6. 7.	Names of contesting cand with party affiliation PP-199 D. G. Khan-I MR. ZAHOOR AHMAD KHAN Khawaja Muhammad Dawood Sardar Alam Khan Khawaja Atta Ullah Khan Mr. Tahir Masood Khan (Retired) Sardar Rashid Ahmad Khan Qaisarani Khawaja Muhammad	IJI PDA IND IND IND JUI(F)	32,066 16,943 5.786 1,265 223	1	Names of contesting candid- with party affiliation  PP-199 D. G. Khan-I  Mr. Ahmad Nawaz Khan  Mr. Ahmad Nawaz Khan  Qaisarani  Kh. Muhammad Ahmad  alias Khizer Mehmood  KH. MUHAMMAD  DAUD  Sardar Zahoor Ahmad  Khan Qaisarani  Sardar Manzoor Ahmad  Khan Qaisarani  Mr. Shamshair Ali Khan  Mr. Shamshair Ali Khan  Mr. Abdul Salam Khan  Mr. Umer Asghar Khan	JUI(F) IND	11,671 740 510 17,655 223 14,162 726 163 121
10. 2. 3. 4.	Names of contesting cand with party affiliation PP-199 D. G. Khan-I Khawaja Muhammad Dawood Sulemani Khawaja Muhammad Sohail Sulemani Khawaja Magsood Ahmad SARDAR ZAHOOR AHMAD KHAN QAISARANI Sardar Mir Badsha Khan Qaisarani Syed Safdar Abbas Advocate Sahibzada Muhammad Umer Farooq Taunsvi	IND IND PML(N) IND IND IND IND	14,262 387 12,324 18,739 474 564 205	No. 1. 2. 3. 4. 5.	Names of contesting candi- with party affiliation  PP-199 D. G. Khan-I  KHAWAJA MUHAMMAD  DAWOOD SULEMANI  Khawaja Muhammad  Mehboob Sulemani  Sardar Javaid Iqhal  Qaisarani  Sardar Zahoor Ahmed  Qaisarani  Sardar Meer Badshah  Khan Qaisarani  Mr. Muhammad Bakhsh	PPP IND MDM PML(N)	26.511 338 5.096 22,265	No. 3. 3. 4. 5. 6. 7.	Names of contesting cand with party affiliation PP-199 D. G. Khan-I MR. ZAHOOR AHMAD KHAN Khawaja Muhammad Dawood Sardar Alam Khan Khawaja Atta Ullah Khan Mr. Tahir Masood Khan (Retired) Sardar Rashid Ahmad Khan Qaisarani Khawaja Muhammad Jamal	IJI PDA IND IND IND IND IND JUI(F)	32,066 16,943 5,786 1,265 223 69 32	1	Names of contesting candid with party affiliation PP-199 D. G. Khan-I Mr. Ahmed Nawaz Khan Mr. Ahmed Nawaz Khan Qaisarani Kh. Muhammad Ahmad alias Khizer Mehmood KH. MUHAMMAD DAUD Sardar Zahoor Ahmad Khan Qaisarani Sardar Manzoor Ahmad Khan Qaisarani Mr. Shamshair Ali Khan Mr. Abdul Salam Khan	JUI(F) IND IND IND IND TND IND	11,671 740 510 17,655 223 14,162 726 163
1. 2. 3. 4. 5.	Names of contesting cand with party affiliation PP-199 D. G. Khan-I Khawaja Muhammad Dawood Sulemani Khawaja Muhammad Sohail Sulemani Khawaja Magsood Ahmad SARDAR ZAHOOR AHMAD KHAN QAISARANI Sardar Mir Badsha Khan Qaisarani Syed Safdar Abbas Advocate Sahibzada Muhammad Umer Farooq Taunsvi	IND IND PML(N) IND IND IND IND	14,262 387 12,324 18,739 474 564 205	No. 1. 2. 3. 4. 5.	Names of contesting candi- with party affiliation  PP-199 D. G. Khan-I  KHAWAJA MUHAMMAD  DAWOOD SULEMANI  Khawaja Muhammad  Mehboob Sulemani  Sardar Javaid Iqhal  Qaisarani  Sardar Zahoor Ahmed  Qaisarani  Sardar Meer Badshah  Khan Qaisarani  Mr. Muhammad Bakhsh	PPP IND MDM PML(N)	26.511 338 5.096 22,265	No. 3. 3. 4. 5. 6. 7.	Names of contesting cand with party affiliation PP-199 D. G. Khan-I MR. ZAHOOR AHMAD KHAN Khawaja Muhammad Dawood Sardar Alam Khan Khawaja Atta Ullah Khan Mr. Tahir Masood Khan (Retired) Sardar Rashid Ahmad Khan Qaisarani Khawaja Muhammad Jamal	IJI PDA IND IND IND IND IND JUI(F)	32,066 16,943 5,786 1,265 223 69 32	1	Names of contesting candid- with party affiliation  PP-199 D. G. Khan-I  Mr. Ahmad Nawaz Khan  Mr. Ahmad Nawaz Khan  Qaisarani  Kh. Muhammad Ahmad  alias Khizer Mehmood  KH. MUHAMMAD  DAUD  Sardar Zahoor Ahmad  Khan Qaisarani  Sardar Manzoor Ahmad  Khan Qaisarani  Sardar Manzoor Ahmad  Khan Qaisarani  Mr. Shamshair Ali Khan  Mr. Abdul Salam Khan  Mr. Abdul Salam Khan  Mr. Mr. Abdul Salam Khan  Mr. Mr. Mr. Andal Salam Khan  Mr. Mr. Mr. Mr. Andal Salam Khan  Mr. Ghulam Rasul	JUI(F) IND	11,671 740 510 17,655 223 14,162 726 163 121 296

55,562

1,29,427

(42.93%)

56.857

1,17,855

(48.24%)

47,285

1.17,671

(40.18%)

Total

Registerede voters Percentage of votes polled to registered voters

49,083

1,34,799

(36.41%)

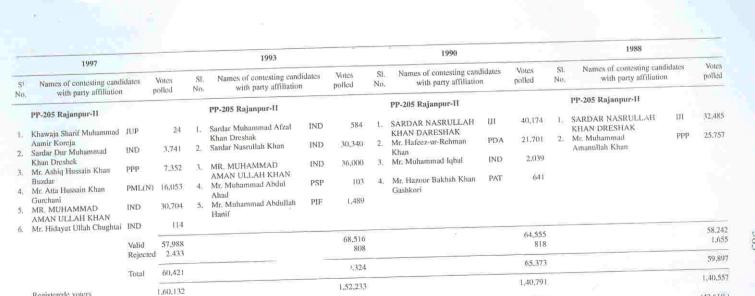
	1997				1993			_	1990				1988		
SI. No.	Names of contesting cand with party affiliation		Votes polled	SI. No.	Names of contesting can with party affiliatio		Votes polled	SI. No.	Names of contesting cane with party affiliation		Votes polled	SI.			Votes
	PP-200 D. G. Khan-II				PP-200 D. G. Khan-II				PP-200 D. G. Khan-II				PP-200 D. G. Khan-II		
Ĺ	Javed Akhtar Lund	PPP	3,421	I,	Sardar Fatch Muhammad Khan Buzdar	PPP	19,132	Į,	MR. MOHSIN ATTA KHAN	Ш	21,505	1.	Sardar Salah-ud-Din Khan Khosa	ppp	9,957
2.	Dr. Sardar Saleem Arif Khan Lund	IND	660	2,	MR. MOHSIN ATTA KHAN	PML(N	23,475	2.	Sardar Fatch Muhammad Khan	IND	13,457	2,	Sardar Fatch Muhammad Khan	IND	6,411
3.	Sardar Usman Ahmad Khan Buzdar	IND	1,157	3.	Mr. Muhammad Akram Mulghani	IND	9,417	3.	Sardar Salah-ud-Din Khan	PDA	10,901	3.	SARDAR MUHAMMAD AMJAD FAROOO	DI	16,118
4,	Sardar Fatch Muhammad Khan Buzdar	IND	23,784					4.	Sardar Muhammad Ismail Khan	IND	5,479	4.	Syed Muhammad Baqir Khan	IND	2,453
5.	SARDAR MOHSIN ATTA KHAN	PML(N	23,882					5.	Dr. Ghulam Muhammad Younis	IND	75	5.	Mr. Zafar-ullah Baluch. Advocate	JUI(F)	3,700
												6.	Mr. Ghulam Hassan Khan	NPP(K)	817
												7.	Mr. Muhammad Hayat Khan	IND	1.657
		Valid Rejected	52,904 1 1,767				52,024 574				51,417 . 380				41,113
		Total	54.671				52,598				51.797				41,657
	Registerede voters Percentage of votes polled		1,37,282				1.31,071				1.22.317			1	.21,965
	to registered voters		(39.82%)			(	40.13%)				(42.35%)			(3	34,15%)

-	1997	_			1993				1990				1988		
SI.	Names of contesting can with party affiliation		Votes polled	SI.	Names of contesting cano with party affiliation		Votes polled	SI. No.	Names of contesting cand with party affiliation		Votes polled	SL No.	Names of contesting can with party affiliation		Votes polled
	PP-201 D. G. Khan-III				PP-201 D. G. Khan-III				PP-201 D. G. Khan-III				PP-201 D, G, Khan-HI		
1.	Mr. Asif Nadeem Khun	PPP	1,504	ă.	Doctor Abdul Rehman	IND	117	i.	SARDAR ZULFIQAR ALI KHAN KHOSA	IJI	32,776	ĵ.	SARDAR ZULFIQAR ALI KHOSA	Ю	28,041
2.	Khosa Mr. Awais Ahmed Khan	IND	404	2.	Doctor Captain Sulcem	IJM	740	2,	Sardar Muhammad Jafar Khan Leghari	PDA	18.222	2.	Sardar Alam Khan	PPP	19,105
3.	Loghari SARDAR ZULFIQAR	PML(N)	26,423	3.	Ahmed SARDAR ZULFIQAR ALI KHAN KHOSA	PML(	N) 29,130	3.	Qazi Wascem Ahmad	IND	913	3.	Mr. Muhammad Iqbal Saqib	PAL	1.520
4.	ALI KHAN KHOSA Sardar Muhammad Jamal	IND	22,607	4.	Sardar Maqsood Ahmed Khan Leghari	IND	23,026	4.	Mr. Muhammad Hamaad Raza Khan	IND	718				
5.	Khan Leghari Mr. Shaukat Mehmood Khan	PTI	289	5.	Mian Muhammad Abu Bakar Siddique	PIE	6,818	5.	Mr. Abdul Aziz Baloch	IND	183				
					Dikii manga			6,	Sardar Muhammad Akhar Khan	SQI	88				
								7. 8.	Ch. Muhammad Arif Bibi Afifa Mamdot	IND	51 39				
								9.	(Retired) Mr. Akhtar Ali	IND	31 28				
								10.	Mr. Muhammad Zafur Ullah Khan Ghilzai Mr. Abdul Razaq Khalol	JUIGE					
								, i, i,	Mr. Abdul Razaq Knatol	JOIG					111.00
		Valid Rejecte	51,227 d 876				59,831 474	v			53,065 402				48,66 49
		Total	52,103				60,305				53,467				49,16
	Registerede voters	-571	1.38,102				1,31,427				1,26,491				1,26,08
	Percentage of votes polled to registered voters		(37.72%)				(45.88%)				(42.27%)				(38.99%

	1997				1993				1990				1988		
SI. No.	Names of contesting cand with party affiliation		Votes polled	St. No.	Names of contesting candidat with party affiliation		Votes offed	SI.	Names of contesting cand with party affiliation		Votes polled	SI. No.	Names of contesting cand with party affiliation		Voice
	PP-202 D. G. Khan-IV		15		PP-202 D. G. Khan-IV				PP-202 D. G. Khan-IV				PP-202 D. G. Khan-IV		
1.	Mr. Hussain Ahmed Leghari	IND	104	Îs	Sardar Muhammad Saif- ud-Din Khan Khosa	ML(N)	19,444		SARDAR MAQSOOD AHMAD KHAN LEGHARI	IND	26,552	ä.	Mr. Khalid Abdullah Khan Changwani	PAI	783
2.	Sardar Rafiq Ahmed Khan Leghari	IND	744	2.,	SARDAR MAQSOOD IN AHMAD KHAN LEGHARI	ND	36,982		Sardar Saif-ud-Din Khan Khosa	IJI	25.815	2.	Sardar Atta Muhammad Khan Leghari	IND	274
	Sardar Mohammad Saif- ud-Din Khan Khosa	PML(N)						3.	Malik Muhammad Hussain	IND	4,077	3.	SARDAR MAQSOOD AHMAD KHAN LEGHARI	111	25,479
	Sardar Muhammad Saifullah Khan Saddozi, Advocate	PPP	2,072									4.	Mr. Saifullah Khan Sadozai	NPP(K)	1,893
	Sardar Mohammad Yousal Khan Leghari	IND	1.017									5.	Mr. Muhammad Ameer	PPP	3,269
	SARDAR MASQOOD AHMED KHAN LEGHARI	IND	27,482									6.	Malik Ghulam Rasul Hassan, Advocate	TNFJ	3,539
		Valid Rejected	52,790 1,281			¥	56,426 502				56,444 524				35,237 333
		Total	54,071			- 1	56,928				56,968				35,570
	Registerede voters		1,19,420			1.	15,874				1,09,371			Ī.	,09,030
	Percentage of votes polled to registered voters		(45.27%)			(49	0.13%)				(52.09%)			(3	2.62%)

	1997				1993				1990				1988		
SI. No.	Names of contesting cane with party affiliation		Votes polled	SI.			Votes polled	SI. No.	Names of contesting cam with party affiliation		Votes polled	SI. No.	Names of contesting cand with party affiliation		Votes polled
	PP-203 D. G. Khan-V				PP-203 D. G. Khan-V				PP-203 D. G. Khan-V				PP-203 D. G. Khan-V		
la.	Mr. Khalil Ahmed Birmanî	ppp	4,450	ī,	SARDAR FAROOQ AHMAD KHAN LEGHARI	PPP	26,436	L.	SARDAR MANSOOR AHMAD KHAN LEGHARI	PDA	26,282	j.	Mr. Ahmad Khan	PAI	2,486
2.	Sardar Awais Ahmed Khan	IND	245	2.	Mir Muhammad Mirza Talpur	PML(N	6,572	2.	Mr. Manzoor Ahmed	Ш	12,685	2.	Bibi Afifa Mamdot	131	4.079
3.	Leghari SARDAR RAFIQUE AHMED KHAN LEGHARI	IND	16,749		тари			3.	Mr. Abdul Ghafoor	IND	791	3,	SARDAR FAROOQ AHMAD KHAN LEGHARI	PPP	23,246
.4.	Sardar Muhammad Yousal Khan Leghari	IND	418					4.	Mr. Shabir Ahmed Khan Leghari	IND	191				
5.	Sardar Mansoor Ahmed	IND	582					5.	Sardar Muhammad Umer Khan Leghari	IND	182				
6.	Khan Leghari Mr. Manzoor Ahmed	IND	2,711					6.	Sardar Nawab Khan	IND	65				
7.	Khan Chengwani Meer Muhammad Mirza Khan Talpur	PML(N)	8,880					7.	Sardar Sajad Ahmad Khan Loghari	IND	33				
		Valid Rejected	34,035 1,294				33,008 243				40,229 458				29,811 270
		Total	35,329				33,251				40,687				30,081
	Registerede voters		1,12,817				1.09.179				1,02,771				1,02,585
	Percentage of votes polled to registered voters		(31,31%)				(30,46%)	AC.			(39,59%)				(29.32%)

	1997				1993				1990			1988			
SI.	Names of contesting cardi with party affiliation		Votes polled	SI. No.	Names of contesting candi with party affiliation		Votes polled	SL No.	Names of contesting can with party affiliation		Votes polled	SI. No.			Votes polled
T	PP-204 Rajanpur-1				PP-204 Rajanpur-I				PP-204 Rajanpur-I				PP-204 Rajanpur-l		
t.	SARDAR AWAIS AHMED	IND	28,649	Ĥ	Surdar Javed Iqbal Khan	PML(N	() 27,434	£.	SARDAR NASRULLAH KHAN DARESHAK	131	37,506		Mr. Amjad Hassan Khan Gurchani	IND	20
2.	KHAN LEGHARI Sardar Javed Iqbal Khan Gurchani	PML(N)	25,274	2	Sardar Farooq Ahmad Khan	IND	939	2.	Sardar Muhammad Jaffar Khan Leghari	PDA	28,638	2.	Sardar Javaid Iqbal Khan	IND	81
3.	Sardar Sajjad Haider Gurchani	IND	385	3.	SARDAR MUHAMMAD JAFAR KHAN LEGHARI	ppp	38,461	3.	Sardar Ameer Bakhsh Khan Mastoi	PSP	889	3.	Sardar Ghazali Rahim	131	24.698
4.	Sardar Muhammad Jumal Khan Leghari	IND	214	4.	Sardar Muhammad Jamai Khan Leghari	IND	451	4.	Mr. Amjad Hassan Khan	IND	282	4,	Khan	IND	230
5.	Sardar Muhammad Yousaf Khan Leghari	IND	375	5.	Mr. Mulazim Hussain	IND	817	5.	Mirza Ubaidullah Khan	IND	121	5.	SARDAR MUHAMMAD JAFFAR KHAN	PPP	30,53
6,		PPP	4.983	6.	Malik Khuda Bakbsh	IND	289	6.	Maulvi Mushtaq Ahmed	JUP (Noora	33 ni)	6.	Sardar Muhammad Umar Khan	IND	14
7.	Mr. Muhammad Younus Oureshi	IND	515	7.	Mr. Muneer Ahmed Oureshi	bib	583					7.	Mr. Muhammad Asadullah	IND	7
	Quresni			8.	Mian Zahoor Ahmed	PSP	139					8.	Malik Ghulam Nahi	IND	36
ū		Valid Rejected	60,395				69.113 641				67,469 911		Ħ		55,817 889
		Total	61.734			-	69,754				68,380				56,700
	Registerede voters		1.59.972				1,51,882				1,40,837				1.40,22
	Percentage of votes polled to registered voters		(38,59%)				(45.93%)		- 11		(48.55%)				(40.44%



(45.54%)

(42.61%)

(46.43%)

Registerede voters

to registered voters

Percentage of votes polled

(37.73%)

	1997				1993				1990				1988		
SI. No.	Names of contesting cand with party affiliation		Votes polled	SI.	Names of contesting cand with party affiliation		Votes polled	SI. No.			Votes polled	SI. No.			Votes polled
	PP-206 Rajanpur-III				PP-206 Rajanpur-III				PP-206 Rajanpur-III				PP-206 Rajanpur-III		
î,	Doctor Abdul Salam	IND	706	E	Hafiz Hafeez-ur-Rehman	IJM	2,769	L	MR. FARHAT AZIZ MAZARI	Ш	31,475	1.	SARDAR SHAUKAT HUSSAIN	PPP	22,903
2.	Mr. Zahid Mehmood Mazari	IND	19,618	2.	MR. ZAHID MAHMOOD MAZARI	IND	28.703	2.	Mr. Shaukat Hussain	PDA	20,569	2.	Sardar Sher Ali Khan	NDP	8.1.1
3,	MR. FARHAT AZIZ MAZARI	PML(N)	33,646	3.	Mr. Shoukat Hussain Mazari	PPP	26,586					3.	Mr. Farhat Aziz Mazari	'nı	18.146
	Mr. Muhammad Umer Draz Khan	IND	750												
		Valid Rejected	54,720 1 1,713				58,058 880		0		52,044 657	÷			41,860 660
		Total	56,433				58,938	Ŧ			52,701				42,520
	Registerede voters		1,58,232				1,51,655				1,37,264				1,37,033
	Percentage of votes polled to registered voters		(35.66%)				(38.86%)				(38.39%)				(31.03%)

_			_	-	1993				1990				1988		
SI.	Names of contesting can with party affiliation		Votes	SL No.	Names of contesting candi with party affiliation		Votes solled	SI. No.	Names of contesting cand with party affiliation		Votes polled	SL No.	Names of contesting cand with party affiliation		Votes polled
No.			Instance.		PP-207 Muzaffargarh-i				PP-207 Muzaffargarh-I				PP-207 Muzaffargarh-I		
	PP-207 Muzaffargarh-I	IND	635	1.	Mr. Ayaz Mahmood	PPP	4.452	J.	SARDAR ASHIQ HUSSAIN KHAN	m	28,499	1.	Ch. Ghulam Hussain Arshad	IND	2,942
	Rana Zia Ahmed Farooqi Advocate	IND	14,514	2.	HAJI RASOOL BAKHSH	PML(N)	29,668	2.	Haji Rasool Bakhsh	JUP (Noora	23,182	2.	Dr. Roshan Ali	ppp	10,364
	Sardar Haji Rasool Bux Khan Jatoi	PML(N)		3.	KHAN JATOI Sardar Ashiq Hussain	IJM	24,776	3.	Syed Iftikhar Abhass Shah	PDA	3,639	3.	SARDAR ASHIQ HUSSAIN KHAN	m	23,023
	SARDAR ASHIQ HUSSAIN GOPANG	IND	931		Gopang			4.	Mr, Muhammad Jamshed	IND JUI(F)	137	4.	Syed Afznal Mustafa Syed Ghulam Abbas Shah	IND	474 456
i.	Syed Akhter Hussain Shah Aumir Talal Khan	IND	267					5.	Maulana Muhammad Luqman	JUIG	3337	6.	Maulana Muhammad	PAI	8,953
6.	Qari Aziz-ur-Rehman	bll	496									100	Akram Saecdi		
	Malik Ghulam Qadir	IND	76				E =						1		
	Ghelle	Valid Refecto	55,761 d 1,431				58,896 544				55.527 539		1 1 1 2		46,212 512
		= 9	57,192				59,440				56,066	W			46,72
		Total	= 0.00				1,21,065				1,16,858				1.15,59
	Registerede voters Percentage of votes polled to registered voters		1,23,389 (46,35%)				(49,10%)				(47.98%)				(40.42%

	1997				1993				1990	1990					1988				
Sl. No.	Names of contesting cand with party affiliation		Votes polled	SI. No.			Votes polled	Sl. No.	Names of contesting cand with party affiliation		Votes polled	SI.	Names of contesting cand with party affiliation		Votes				
	PP-208 Muzaffargarh-H		20		PP-208 Muzaffargarh-II				PP-208 Muzaffargarh-II				PP-208 Muzaffargarh-II						
1.	Rana Muhammad Sadique Kamraid	PTI	244	ħ.	Mr. Bashir Ahmad Sial	MDM	170	ì.	SARDAR ALHAJ NAZAR MUHAMMAD KHAN JATOI	DI	33,350	I,	Mr. Jindwada	IND	4.02				
2.	Sardar Abdul Hameed Jatoi	IND	290	2.	Mr. Jameel Ahmad Hussain Bokhari	IND	156	2.	Sardar Ashiq Hussain Khan	IND	25,914	2.	Haji Muhammad Iqhul	IND	17,587				
	Faiz Abbas Khan	IND	313	3.	Rana Muhammad Siddique	IND	309	3.	Syed Jamil Ahmad Hussain Bukhari	IND	377		SARDAR NAZAR MUHAMMAD KHAN	111	24,897				
	Mr. Muhammad Nasruliah Khan Jatoi	PPP	27,124		Sardar Ashiq Hussain Gopang	IJM	3,446						Syed Amir Ali Shah	ppp	1,100				
	MAKHDOOM ZADA MUHAMMAD ABDULLAH SHAH	PML(N)	31,199	5.	SARDAR NAZAR MUHAMMAD KHAN JATOI	PML(N)	33,186						Syed Jamil Ahmad Hussain Bukhari (Retd.)	IND	351				
6.	Malik Jind Wadda Joia	IND	155		Syed Muhammad Abdullah Shah	IND	19.865						Syed Faiz Rasool alias Nascem Abbas	PAI	760				
													Mr. Shah Jahan	IND	216				
													Makhdoomzada Muhammad Abdullah Shah	IND	224				
		Valid	59,325				57,132				59,641				40.120				
		Rejected	724				456				470				49,158 588				
		Total	60,049				57,588				60.111	-			49,746				
	Registerede voters. Percentage of votes polled		1,16,602				,15,008				1.11.912				1,11,731				
	to registered voters	(	(51.49%)			(3	50.07%)				(53.71%)				(44,52%)				

				-	1993				1990			1988					
SL	Names of contesting cand with party affiliation	lidates	Votes polled	SI.	Names of contesting cand		Votes polled	SL No.	Names of contesting cand with party affiliation		Votes polled	SL No.	Names of contesting candi with party affiliation		Votes polled		
No.			ignose.		PP-209 Muzaffargarh-III				PP-209 Muzaffargarh-III				PP-209 Muzaffargarh-III				
	PP-209 Muzaffargarh-III	DID	5,185	1-	Alhaj Jam Ahmad Ali	1JM	6.334	ţ,	HAJI MUHAMMAD	PDP	20,690	1.	Alhaj Jam Ahmad Ali	PAT	7.817		
	Alhaj Jam Ahmad Ali	IND		2:	Ponta Ms. Perveen Akhtar	IND	422	2.	IQBAL LEGHARI Alhaj Jam Ahmad Ali	JUP	17,262	2.	Haji Niaz Ahmad Khakhi	IND	4.91		
	Alhaj Muhammad Iqbal Khun Leghari	PDP	23,722	3.		PML(N	) 22,923	3.	Makhdoomzada	(Noora PDA	15,122	3.	Mr. Rab Nawaz Khan Leghari	131	6,33		
	Ch. Abdul Shakoor	IND	393	4.	Khan Leghari Mr. Muhammad Saced	MDM	4,334	4	Muhammad Abdullah Shah Haji Rahim Bakhsh	IND	1,060	4,	Carried Control of the Control of th	IND	35		
	Ch. Maqbool Ahmad Shahid	PTI	146:		Malik Mr. Muhammad Zafarullah	IND	653	5.	Haji Niaz Ahmad Khakhi	IND	184	5.	Mr. Latif Haider Kapahi	NPP(K)	2.8		
	Mr. Rabnawaz Khan Leghari	IND	49	5.	Khan Leghari	NDA	23,468		(Retired)			6.	MAKHDOOMZADA MUHAMMAD	ppp	15,6		
	SYED BASIT AHMAD SULTAN	PML(N	23,922	6.	ABDULLAH SHAH BOKHARI	Commercial							ABDULLAH SHAH	PDP	6,7		
	Ghulam Yasin Jaffaci Mr. Muhammad Luqman	IND JUI(F)	296 124		BUKHARI							8.	Committee of the commit	IND	1		
	Malik Jind-Wadda Joyla Mian Fayyaz Mehmood	IND IND	84 290								0.000				44,6		
		Valid Rejecte	54,211 id 1,439				58,134 417				54,318 460				5		
		Total	55,650	9			58,551				54,778				452		
	Registerede voters		1,19,736				1,14,160				1,09,277				1.09.		
	Percentage of votes polled to registered voters		(46.47%)				(51.29%)				(50.13%)	)			(41,42		

×	٥
٠	ú
ä	S
Э	٤
	_

	1997				1993				1990			-	4000		
SI. No.	Names of contesting can with party affiliatio		Votes polled	SI. No.			Votes polled	SI No.			Votes polled	SI		didates	Vote
	PP-210 Muzaffargarh-IV	-			PP-210 Muzaffargarh-IV			7	PP-210 Muzaffargarh-IV				PP-210 Muzaffargarh-IV		polle
	Mr. Sajjad Ahmad Khan	IND	6,309	t.	Mr. Sajjad Ahmad Khan Bhutta	PML(N	) 18,294	1.	MR. MANSOOR AHMAD	PPP	26,965	1.	Alhaj Jam Ahmad Ali	IND	22
1	dr. Muhammad Shakir Jogar	PML(N)	23,377	2.	MR. MANSOOR AHMAD KHAN	NDA	37.261	2.	KHAN Sardar Muhammad Shakir	JUP	23,856	2.	Mr. Hasan Moghis Qureshi	PPP	4.14
- 1	dr. Muhammad Kaleem dakval	IND	558					3.	Mr. Ahid Aleem	(Noon	ıni) 4,457	3.	Mr. Riaz Hussain alias	PIP	4.143
	AR, MANSOOR AHMAD	PDP	24,610					4,	Mr. Tanvir Ahmad Jangla	IND	1,738	4.	Muhammad Riaz Hussain Sardar Muhammad Shaqir	PAI	11,37
					Transfer of the second			5.	Hafiz Muhammad Akram	IND	258	5.	Dogar MR. MANSOOR AHMAD KHAN	PDP	23,62
												6.	Mian Atta Muhammad Qureshi	m	9,80
		Valid Rejected	54,854 940				55,555 328				57,274 462				49,325
		Total	55,794				55.883			-	57,736				606
	egisterede voters eventage of votes polled	1	,12,028				93.185	-				_			49,931
	registered voters	(4	49.80%)			(6	8.92%)				(54.43%)				1.05.968 (47.12%)

-	1997				1993				1990			1988					
Si.	Names of contesting candi	dates	Votes polled	SI.	Names of contesting candi with party affiliation	dates	Votes polled	SI. No.	Names of contesting candi with party affiliation	idates	Votes polled	SI. No.	Names of contesting candid with party affiliation	ates	Votes polled		
la.	PP-211 Muzaffargarh-V				PP-211 Muzaffargarh-V				PP-211 Muzaffargarh-V				PP-211 Muzaffargarh-V				
	Mr. Allah Nawaz Khan	PPP	2,949	1,	MR. AMJAD HAMEED	PML(N	N) 17,875	1,	MR. AMJAD HAMID KHAN DASTI	Ш	19,019	1.	MR, AMJAD HAMEED KHAN DASTI	131	16,915		
	Alizai Advocate	PML(N)	23,665	2,	KHAN DASTI Hakim Muhammad Arfan	PIF	150	2.	Malik Abdur Rehman Khar	IND	16,556	2.	Mr, Zafar Hussain	IND	1.02		
	KHAN DASTI				En	IND	89	3.	Sh. Muhammad Hussain	IND	10,570	3.	Mr. Abdur Rehman	NPP(K)			
	Rap Dost Muhammad	IND IND	1,104	3. 4.	Rao Faroz-ud-Din Sardar Manzoor Ahmed	PPP	7.114	4.	Mr. Inam Karim	PDP	2,356	4,	Mr. Ghulam Abbas Langrial	IND	81		
		PTI	302	5.	Khan Mst Sakina Khanum	IND	175	5,	Sardar Manzoor Ahmad Khan	PDA	247	5.	Mr. Mahboob Ahmad	IND	. 9		
	(Retired) Malik Abdur Rehman Khar	IND	1,141	6	Syed Zia Hussain Bukhari	NDA	4,106	6,	Mr. Ashiq Javid	IND	133	6.	Hussain	PPP	6.21		
					Sh. Muhammad Hussain	IND	15,409	7.	Malik Niaz Ahmad Panwar	IND	127	7.		IND	1.95		
	Mr. Nascer Ahmad Khan	HPG	118	7.	Mr. Ghulam Abbas	IND	313	8.	Dr. Amir Nawaz Khan	IND	119	8.		IND	I		
				9.	Langrial Malik Ghulam Muhammad Fakhar-o-Rusul Arbi Khar	IND	186	9.	Sardar Ghulam Arfat Lak	IND	113	9.	Mr. Nazir Ahmad	IND	2		
				10.	Malik Niaz Ahmed Panwar	IJM	4,428	10.	Mr. Ghulam Qadir Khan Baidam	IND	113	10.	Nawah Ghulam Muhammad	IND			
				11.	Mr. Nazir Ahmed Khaira	IND	3.576	11.	Khan	IND	86						
								12.	Mr. Wajid Nawaz Khan	JUI(F)	7.0						
								13.	Ahmad Shah	IND	40						
								14.	Mr. Ghulam Abbas Langrial	IND	21						
		Valid Rejecte	45,600 45,600			t	53,421 572				49,570 544	(			43,		
		Total	47,406				53,993				50,114				43.		
	Registerede voters	and the state of	1,19,440				1,15,052		5 H		1,03,746				1.03.		
	Percentage of votes polled to registered voters		(39.69%)				(46,93%)				(48,30%)	}	5 I I I I I I I I I I I I I I I I I I I		(42.48		

	1997				1993				1990				1988		
SI No			Votes polled	No No			Votes polled	SI.			Votes polled	SI No		didates on	Vote
	PP-212 Muzaffargarh-VI	-			PP-212 Muzaffargarh-VI				PP-212 Muzaffargarh-VI				PP-212 Muzaffargarh-VI		
1.	Mr. Ahmad Ali Khan	T. Inqila	b 166	1-	Mr. Taj Muhammad Sagih	MDM	2,240	1.	MALIK GHULAM MUHAMMAD NOOR RABBANI KHAR	Ш	30,434	ļi.	Mr. Khuda Bakhsh	IND	11
2.	Pir Mian Abdul Munim Bodla	PTI	252	2,	Haji Muhammad Akram Dona	IND	62	2.	Mian Taj Muhammad Qureshi	IND	13,497	2,	Sardar A. D. Nasir	IND	4
3.:	Mr. Taj Muhammad Saqih	JUI(F)	1,397	3.	Rana Muhammad Nasim Akhtar	IJM	144	3.	Sardar Nawazish Ali Khan	PDA	9,025	3.	Sardar Nawazish Ali Khan	PPP	9,321
	Haji Muhammad Akram Dauna	PPP	3,023	4.	Ms. Sumera Rabbani Khar	PML(J)	239	4.	Sardar Inayat Ullah Khan	PDP	796	4.	Mr. Ghulam Mustafa	IND	412
	Dr. Suhail Alam	IND	3,028	5.	Mr. Muhammad Amir Abdullah Mehr	PIF	172	5.	Mr. Akhtar Hussain Khan Sohail	JUI(F)	427	5.	Mr. Muhammad Ashraf	IND	2,103
6.	Sardar Zulfiqar Ali Khan Sohrani	IND	1,592	6.	MALIK ABDUR REHMAN KHAR	PPP	27,082		57071833			6.	Mr. Muhammad Akram	IND	84
7.	Sardar Nawazish Ali Khan	IND	9,931	7,	Malik Ghulam Muhammad Noor Rahbani Khar	IND	13,270					7.	Mr. Muhammad Inayatullah	PDP	33
8,	Mr. Zaffar Iqbal Gurmani	PML(J) (Chatha)	633	8.	Malik Muhammad Farooq Khar	PML(N	15,022					8,	Khan Malik Ghulam Muhammad	IND	212
9.	Mr. Mushtaq Ahmad Khan	IND	279	9	Mehr Tanvir Ahmad Jangla	IND	103		1			9.	Sultan Meladi-ur-Rusal MALIK GHULAM MUHAMMAD NOOR	ш	24,802
10.	Malik Abdur Rehman Khar	IND	7,695									S.,	RABBANI KHAR		
11.	Malik Ghulam Muhammad Noor Rabbani Khar		4,675									10. 11.	Malik Ghulam Mustafa Malik Muhammad Farooq	NPP(K) IND	3,629 8,555
13.	Malik Ghulam Mustafa MALIK MUHAMMAD FAROOO KHAR	IND PML(N)	191 19.244										Khar Mr. Mansoor Ahmad Shah Mian Khalid Ahmad	IND	111
	ranoog min														
		Valid Rejected	52,106 2,177				58,334 451				54,179 407		VI		49.543 850
		Total	54,283				58.785				54,586				50,393
	Registerede voters Percentage of votes polled	Y	,23,951			- 2	1,18,870				1,13,853				.13,997
	to registered voters	(4	43.79%)			6	49.45%)				47.94%)				4.21%)

				1993				1990				1988		
1997						Votes	SI.	Names of contesting candid		Votas	SI.	Names of contesting candid	ntes	Votes polled
Names of contesting cand	fidates	Votes polled	SI.	Names of contesting cand with party affiliation	indiano.	polled	No.	with party affiliation	1	polled	No.	with party affiliation		
with party affiliation		PERSONAL.	*/***	PP-213 Muzaffargarh-VII				PP-213 Muzaffargarh-VII				PP-213 Muzaffargarh-VII		
PP-213 Muzaffargarh-VII					IND	111	i.	MALIK SULTAN	IJI	24.050	To:	Ch. Habib-ur-Rehman	PA1	147
AL-HAJ MALIK SULTAN	PML(N)	29,265	1.	Haji Muhammad Yar		749	2.	MAHMOOD Mr. Abdullah Sulfi	JUI(F)	15,245	2.	Mr. Hamed Azhar Malik	IND NPP(K)	35
MEHMOOD HANJRA	IND	1,359	2.	Rana Muharak Ali	IND	6,439	3.	Malik Bashir Ahmad	PDA	5,887	3,	Malik Bashir Ahmad	III	23,79
Sh. Abdul Ghaffar Mr. Tahir Nazir Gurmani	IND	108	3.	Mr. Abdullah Salfi	MDM PML(N		4.	Mian Mohsan Ali	IND	5,256	4.	MALIK SULTAN	NO.	90000
Mr. Umer Farooq Ahsan	PTI	134	4.	Malik Sultan Mehmood	PIMILA	) 20,000	7.5					MEHMOOD Malik Ghulam Muhammad	IND	53
Juneshi	IND	20,985	5.	Hanjra MALIK GHULAM	ppp	27,802	5.	Mr. Habib-ur-Rehman Chaudhry	JUP (Noorar	4,106 ii)	5.	Sultan Meladi-ur-Rusal	IND	1.5
Mr. Mohsin Ali Qureshi	IND	241,500		MUSTAFA KHAR	To a second	3,717	6.	Mr. Abdul Rehman	IND	595	6.	Malik Farooq Akhtar	TIND	140
Mirza Abdul Karim Uraf	HPG	50	6.	Malik Muhammad Aslam Hanira	ШΜ		-	Mr. Saleem Akhtar	IND	376	7.	Mian Maqbool Ahmad	PPP	5.2 5.4
Shamim Baig	PPP	156	7.	Mr. Nizam-ud-Din Khan	IND	760	7	Mr. Saleem Akmai Malik Ghulam Muhammad	IND	191	8.	Mr. Nazar Muhammad	IND	5,4
Malik Bashir Ahmed	IND	1,908					8.	Noor Rabbani Khar				Shah alias Nazar Shah		
Malik Ghulam Muhammad Murtaza Khar	41.74	10.4540.00	0.0					LOWN COMMENTAL SCHOOL						48.5
MITTHEN POTON						60,243				- 55,706 423				. 4
	Valid	53,965				307				423				
	Rejector	1,567	_			60,550	-			56,129				48,9
	Total	55.532								1,08,640				1,07.
Registerede voters		1,27,200				1,24,277								(45.4
Percentage of votes polled to registered voters		(43.65%)			4	(48.72%)	[i]			(51.67%)				

	1997				1993				1990				1988		
SI.	Names of contesting ca with party affiliati		Votes polled	S No			Votes polled	SI		didates in	Votes polled	SI. No.	Names of contesting car	ndidates	Votes
	PP-214 Muzaffargarh-VI	ш			PP-214 Muzaffargarh-VII	Í			PP-214 Muzaffargarh-VI	n i			PP-214 Muzaffargarh-VIII		honed
	Ch, Arshad Ali	IND	6,839	Ü	Mr. Ameer Muhammad Khan	IND	90	Ĺ	MALIK GHULAM MUHAMMAD MUSTAFA	IND	21.955	Ĭ.	Mr. Khuda Bakhsh	IND	180
3.	Syed Iqbal Ahmed Shah Mr. Tahir Sultan Miladi Khar	IND	8,982 7,780	2. 3.	Ch, Bashir Ahmad Nolatya Mr, Hakeem Khan	IND IND	6,764 1.794	2. 3.	KHAR Malik Muhammad Rafiq Sardar Abdul Haq Khan	IJI PDA	17,938 7,223	2.	Rana Muhammad Akber Rana Muhammad Latif	PA I PPP	816 5.910
5. 6.	Malik Jaudat Rehan Khakh Malik Abdul Ahad Snuwan MALIK MUHAMMAD RAFIQUE KHAR		654 2,492 V) 23,455	4. 5. 6.	Rana Muhammad Latif Mr. Abdul Haq Mr. Abdullah Salti	IND IND IND	5,737 117 223	4. 5. 6.	Rana Muhammad Ashraf Mr. Fazal Hussain Mr. Arshad Ali	JUI(F) IND IND	6,338 271 227	5.	Sardar Abdul Haq Mr. Ghulam Rasul Shah Mr. Muhammad Sultan	IND IND IND	7.732 426 117
	Mr. Mansoor Ahmad Mukhtar Dogar	PIT	375	7	MALIK TAHIR SULTAN MILADI KHAR Melik Ghulam Muhammad	PPP	23,629		Mr. Muhammad Munir Faisal	IND	224	7.	Khan Malik Ghulam Muhammad Murtaza Khar	111	4,424
					Noor Rabbani Khar		2,668	8.	Syed Muhammad Iqbal Ahmad Shah	IND	135		MALIK GHULAM MUHAMMAD MUSTAFA KHAR	NPP(	K) 18,436
	9			9.	Malik Muhammad Rafique Khar	PML(N)	14,403	9.	Mr. Muhammad Sultan Khan	IND	86	9_	Malik Ghulam Muhammad Noor Rabbani Khar	IND	69
				10.	Mian Muhammad Saif-ud- Din Gurmani	PIF	3,952	10.	Mr. Ghulam Rasool	IND	84		Malik Muhammad Usman	IND	88
					1361			H	Malik Abdul Ahhad	JUP (Noorani)	75	11.	Mian Sultan Ahmad	IND	45
	¥								Malik Ghulam Muhammd Noor Rabbani Khar	IND	57	12.	Mian Tariq Ahmad	IND	8.974
		Valid Rejector	50,577 d 1,504				59,377 453				54.613 455				47.217
		Total	52,081				59,830	-			55,068	-			564
	legisterede voters		1.31.876	-		1	27,280					_			47.781
	registered voters		(39.49%)				7.01%)				.16,655 7.21%)				40.54%)

_	1997				1993				1990				1988		
SI	Names of contesting cand		Votes policid	SL No.	Names of contesting can with party affiliatio		Votes polled	SI. No.	Names of contesting cand with party affiliation		Votes polled	51. No.	Names of contesting candi with party affiliation		Votes polled
	PP-215 Layyah-I				PP-215 Layyah-I				PP-215 Layyah-I				PP-215 Layyah-l		
2, 3.	MR. ALLAH DIWAYA Mr. Ghulam Abbas Zaidi Mchr. Ejaz Ahmad Achlana Mr. Niaz Ahmed	PML(N) PTI PPP IND	46,356 866 23,239 1,408	1. 2. 3. 4. 5.	Mr. Allah Diwaya Mr. Allah Nawaz Khan CH. ASGHAR ALI GUJJAR Syed Iqbal Ahmad Shah Mr. Abdul Rashid Khan Niazi	PML( PPP PIF IND IND	N) 29,230 12,221 29,632 9,198 856	1. 2. 3. 4. 5. 6.	CH. ASGHAR ALI Mr. Allah Diwaya Mr. Abdul Majeed Mr. Karam Din Mr. Nasir Abhas alias Nasir Ahmed Khan Mr. Abid Hussain Syed Iqbal Ahmad Shah Mr. Manzoor Hussain	IND JUI(F) IND IND IND IND IND	36,858 35,267 2,047 365 345 104 88 80	2	Mr. Allah Diwaya Mr. Jalal-ud-Din CH. ASGHAR ALI Mr. Khuda Bakhsh Khan Sardar Lat Hussain Khan Mehr Muhammad Manzoor Illahi Kalasra	IND IND IJI IND PPP PAI	14,940 9,407 26,438 1,910 11,786 2,647
		Valid Rejected	71,869 1 1,301				81,137 431				75,154 946				67.1
		Total	73,170				81,568				76.100				67.8.
	Registerede voters		1,72,273				1,66,702				1,54,497				1,54.0
	Percentage of votes polled to registered voters		(42,47%)				(48.93%)				(49.26%)				(44.049

	1997				1993				1990				1988		
SI.	Names of contesting can with party affiliation		Votes polled	SI. No.	Names of contesting cand with party affiliation		Votes palled	SI.	Names of contesting car with party affiliation		Votes polled	SI. No.	Names of contesting car with party affiliation		Votes polled
	PP-216 Layyah-II				PP-216 Layyah-II				PP-216 Layyah-II				PP-216 Layyah-II		
	Doctor Syed Ghulam Raza Rizvi	IND	189	I.	Ch. Abdul Karim Gujjar	IJM	395	$\mathbf{I}_{(c)}$	MALIK GHULAM HAIDER THIND	m	35,333	I.,	Amir Abdullah Khan Niazi	IND	88
	Sardar SAifullah Khan	IND	5,955	2.	Mr. Sibtul Hassan Anjum Sahrai	IND	461	2.	Mehr Fazal Hussain Sumra	PDA	21,739	2.	Sh. Muhammad Asghar	IND	226
3.	Syed Akhtar Hussain Shah	IND	4,361	3.	Malik Ghulam Haider Thind	PML(N)	25,588	.3.	Sardar Sajjad Hussain Khan	JUI	4.176	3.	Sh. Nuzar Hussain	PAI	732
4.	Syed Saadat Ali Gillani	IND	6,680	4.	MEHR FAZAL HUSSAIN SUMRA	ppp	39,682	4.	Haji Muhammad Asghar	IND	501	4.	Mr. Abdul Razaq Rahi	IND	358
5.	Syed Fazal Hussain Shah	IND	146									5.	MALIK GHULAM HAIDER	IND	19,688
	Mr. Ghulum Fareed Khan Mirani	IND	6,676									6.	Mr. Maula Dad Khan	PPP	12,703
	Mr. Liaqut Ali Khan	IND	3.417									7.	Mehr Fazal Hussain Sumra	III	18.872
	MALIK GHULAM MUHAMMAD SIWAG	PML(N)	17,240									8.	Mr. Najmal Hussain	IND	1,038
	Mehr Fazal Hussain Sumra	ppp	15,207									ε			
		Valid	59,871				66,126				61,749				53,705
		Rejected	2.415				307				498				593
		Total	62,286				66,433				62,247				54,298
	Registerede voters		1.33,912				1,29,487				1,24,934				1,24,389
	Percentage of votes polled to registered voters		(46.55%)			(	51.30%)				(49.82%)				(43.65%)

				_	1993				1990				1988		
SI.	1997 Names of contesting candi	dates	Votes	SI.	Names of contesting candi with party affiliation	dates	Votes polled	SL No.	Names of contesting can with party affiliation	didates n	Votes polled	SI. No.	Names of contesting candi with party affiliation	lates	Votes polled
lo.	with party affiliation		polled	1330					PP-217 Layyah-III				PP-217 Layyah-III		
	PP-217 Layyah-III				PP-217 Layyah-III		5,263	W.	MALIK AHMAD ALI	131	28.367	1.	Mr, Ahmad Bakhsh	IND	15
	DATES: S.RESTANDOS	PML(N)	34,976	Ţ.	Chaudhary Rashid Ahmad Gojar	ПΜ			AULAKH Mr. Noor Ahmad	PDA	16,084	2.	Sandila MR. AHMAD ALI	IND	26.37
	AULAKH Chaudhry Shaukat Ali	PTI	999	2.	Mr. Shamshad Ali	IND	548	2.		IND	11,559	3.	AULAKH Ch. Abdul Aziz	IND	2.0
i i	Gujar Ch. Muhammad Afzal	PPP	9,889	3.	Sheikh Muhammad Ameen Guddo	MDM		3.	Ch. Muhammad Afzal	IND	10,681		Syed Amir Hussain Shah	TNFJ	- 1
	Gujar Mr. Abdul Majeed alias	IND	363	-4.	Malik Ahmad Ali Aulakh	PML(	N) 21,204	4.	Mr. Ghulam Hussain	INU	10,001		Mr. Abdul Hameed	IND	4,4
	Foji Majid Malik Allah Bakhsh	IND	19,323	5.	MALIK ALLAH BAKHSH	PPP	21,619						reconstruction are construction	PPP	13.7
	Samtia Malik Hafeez Ullah Samtia	IND	395	6.	SAMTIA Mr. Noor Ahmad	IND	17,694					6. 7-	Mr. Muhammad Afzal	Ш	13,
4: %	Mr. Manzoor Hussain Khan		500									8.	Chaudhry Malik Muhammad Salcem Bodla	PAI	
													Bodia		60.
		Valid	66,445				74.238				66,691 458				4167
		Reject					417	-			67,149	ly.			61
		Total	67.972	2	_		74.655	11			1.36,141				1,36
	Registerede voters		1,49,607	7			1,44,384								(45.2
	Percentage of votes polled to registered voters		(45,43%)				(51.71%	j.			(49.32%	).			

	1997				1993				1990				1988		
SI. No.	Names of contesting can with party affiliation		Votes polled	St. No.	Names of contesting cand with party affiliation		Votes polled	SI. No.	Names of contesting can with party affiliation		Votes polled	SI.	Names of contesting can with party affiliatio		Votes polled
	PP-218 Bahawalpur-1		720		PP-218 Bahawalpur-I				PP-218 Bahawaipur-I				PP-218 Bahawalpur-I		
1.	MAKHDOOM ZADA SYED IFTIKHAR HUSSAIN GILANI	PML(N	27,113	I.	Sardar Malik Qadir Bakhsh Waran	MDM	9,483	la	MALIK QADIR BUKHSH	Ш	26,996	I.	MR. AHMED YAR MALIK	ppp	15,766
2,	Malik Aamer Yar Waran	IND	15,105	2	MR. SAMI ULLAH SHEIKH	PPP	17,163	2.	Sheikh Sami Ullah	PDA	16,034	2.	Mr. Abdul Qadir Jam	PAI	3,758
3,	Malik Qadir Bukhsh Waran	JUI(S)	6,011	3.	Makhdoom Zada Syed Iftikhar Hussain Gilani	PML(N)	15,837	3,.	Malik Ahmad Yar Waran	JUI(F)	8,657	3.	Mr. Qadir Bux Malik	IND	13,935
4,	Major Retd. Sami Ullah Sheikh (Retired)	PPP	412	4.	Malik Aamer Yar Waran	IND	13,084	4,	Mr. Muhammad Afzal Shikrani	PSP	966	4,	Mr. Muhammad Siddique	IND	262
				S.	Malik Ghulam Mustafa Naich	PSP	106		14			5.	Mr. Muhammad Akber Shah	DI	13,386
		Valid Rejected	48,641 1,220				55,673 497				52,653 672		1		47,097 638
		Total	49,861		×	×	56,170		*		53,325		5 1		47,735
	Registerede voters Percentage of votes polled		1.26.397			1	,24,235		8		1,17,944				1,17,879
	to registered voters		(39,44%)			(4	15.22%)				(45,21%)				(40,49%)

PP-219 B  1. Dr. Muha  2. Sardar Mi Abdullah  3. Sahibzada Javed Anv  4. SAHIBZA MUHAM KHAN AI	Khan Dahar Muhammad war Abbasi	AND THE PARTY.	Votes polled 1,062	l.	Names of contesting candi with party affiliation PP-219 Bahawalpur-II SARDAR MUHAMMAD ABDULLAH DAHIR	and the same of th	Votes polled	SI. No.	Names of contesting cand with party affiliation PP-219 Bahawalpur-II		Votes polled	SI. No.	Names of contesting candic with party affiliation PP-219 Bahawaipur-II	iates	Votes polled
Sardar Mi Abdullah     Sahibzada Javed Anv     SAHIBZA MUHAMI KHAN AI     Sahibzada	mmad Younas uhammad Khan Dahar i Muhammad war Abbasi	PML(N)		l.	SARDAR MUHAMMAD	PML(N)	28.311		PP-219 Bahawalpur-Il				PP-219 Bahawalpur-II		
Sardar Mi Abdullah     Sahibzada Javed Anv     SAHIBZA MUHAMI KHAN AI     Sahibzada	mmad Younas uhammad Khan Dahar i Muhammad war Abbasi	PML(N)				PML(N	28.311								
Abdullah 3. Sahibzada Javed Anv 4. SAHIBZA MUHAMI KHAN AI 5. Sahibzada	Khan Dahar Muhammad war Abbasi		15,770				/. =0.5-1-1	1.	SAHIBZADA MUHAMMAD USMAN ABBASI	IND	26,241	1.	Mr. Shabbir Ahmed	IND	1,067
Sahibzada     Javed Anv     SAHIBZA     MUHAMI     KHAN Al     Sahibzada	ı Muhammad war Abbasi	IND			Sahihzada Muhammad Usman Abbasi	PML(J)	25,226	2.	Sardar Muhammad Abdullah Khan	ш	20,110	2.	Mr. Mujtaba Bukhari Syed	PAL	769
4. SAHIBZA MUHAMI KHAN AI 5. Sahibzada			354	3.	Mr. Muhammad Javed Anwar Abbasi	IND	205	3.	Sardar Fazal Ahmad Khan Langha	PDA	2,907	3.	MR. MUHAMMAD ABDULLAH KHAN	IND	25,505
5. Sahibzada	MAD USMAN	IND	21,883	4.	Mr. Muhammad Abdullah Khan	MDM	972	4,	Malik Muhammad Ajmal	JUI(F)	1,224	4.	Mr. Muhammad Abdullah Qureshi	JUI(F)	327
	Muhammad	IND	1,097					5.	Mr. Muhammad Saleem Khan	PSP	259	5.	Mr. Muhammad Usman Khan Abbasi	PPP	20,907
(Retired) 6. Mr. Muha (Retired)	nmmad Ali Ahsan	IND	191					6, 7,	Mr. Ghulam Jafer Malik Mr. Muhammad Mujahid	IND IND	213 212				
(Redica)				9				8.	Sardar Muhammad Saleem Khan	IND	141				
					*			10.	Haji Haq Nawaz Alhaj Allama Shabbir Ahmad Bhutta	IND	134 52				
	grant an	Valid Rejected	40,357 1,608				54,714 510				51,493 653				48,575 617
		Total	41,965				55,224				52,146				49,192
Registered			1,19,376				1,18,856			(*)	1,11,302				1,10.926
Percentag to register	te of votes polled ted voters	(	35.15%)				(46,46%)				(46.85%)	(			(44.35%)

t	4	ì
ì	Ś	5
Ļ	3	5
	_	•

-	1997				1993				1990				1988		
SI.	Names of contesting cano		Votes polled	SL No.	Names of contesting cand with party affiliation	3 M 3 M 3 M 3 M 3 M 3 M 3 M 3 M 3 M 3 M	Votes solled	Sl. No.			Votes polled	SI. No.	Names of contesting can with party affiliation		Votes polled
	PP-220 Bahawalpur-III				PP-220 Bahawalpur-III				PP-220 Bahawalpur-III				PP-220 Bahawalpur-III		
i.	Mr. Khalid Pervez	HPG	320	j.	Haji Ghulam Mustafa	IND	99	Ĩ.	MIAN SHAHAB-UD- DIN AWAISI	ш	36,563	1.	Mr. Allah Bakhsh Malik	PAI	2,678
2.	Syed Ijaz Hussain Bukhari	PTI	574	2.	(Retired) Mr. Zafar Ali Hashmi	IND	611	2,	Sheikh Dilshad Ahmed	PDA	22,101	2.	Mr. Jahangir Akhtar Malik	PPP	27,274
3.	Qazi Muhammad Mukhtar	IND	1,281	3.	Minn Najeeh-ud-Din Awaisi	PML(N)	28,810	3.	Mr. Muhammad Aslam Khan	IND	2.326	3.	Sahibzada Muhammad Qamar-uz-Zaman Abbasi	IND	65
4.	Malik Muhammad Farooq	PPP	14,063	4.	MIAN SHAHAB-UD- DIN AWAISI	PPP	38,734	4.	Mr. Allah Ditta Khan	IND	257	4.	Mst. Munawar Sultana	IND	18
5.	Azam MIAN NAJEEB-UD- DIN AWAISI	PML(N	37,786	5.	Mr. Nasir Mahmood Awaisi	PSP	296					5.	MIAN SHAHAB-UD- DIN AWAISI	ш	27,68
		Valid Rejecte	54,024 d 718				68,550 524				61,247 650	Υ.			58,47 57
		Total	54.742			,	69,074	~			61.897				59,05
	Registerede voters		1.48.770				1,46,094				1,37,013				1.36.78
	Percentage of votes polled to registered voters		(36.79%)				47.28%)				(45.18%)				(43.17%

			-	1002				1990				1988		_
1997 Names of contesting can	fidates	Votes	SI.	Names of contesting cane with party affiliatio	fidates	Votes polled	SI. No.	Names of contesting cand with party affiliation		Votes polled	Sl. No.	Names of contesting candid with party affiliation		Votes solled
with purty affiliatio	n.	polled	No.	with party artmaco			_	PP-221 Bahawalpur-IV				PP-221 Bahawalpur-IV		
PP-221 Bahawalpur-IV				PP-221 Bahawalpur-IV	TATES	364	Ä.	CH. MUHAMMAD	IJ1	41,312	l,	Mr. Illahî Bakhsh	IND	6.187
Ch. Shabir Hussain Cheema	PPP(SB		L.	Ch. Muhammad Akhiar Shahid	IND	101	2.	IQBAL Mr. Tariq Bashir Cheema	PDA	27,904	2.	Mr. Amanullah	IND	120
Ch. Abdul Majeed	IND	956	2.	Ch. Muhammad Iqbal Athar MR. TARIQ BASHIR	ppp	45,684	3.	Mr. Shabbir Hussuin	IND	1,201	3,	Ch. Hashmat Ali	IND	52
CH. MUHAMMAD IQBAL	PML(N	567	3.	CHEEMA Mr. Abdul Jabbar	PIF	928	4.	Mr. Manzoor Ahmed	IND	67 52	4.	Ch. Abdul Majeed Ch. Muhammad Iqbal	IND	21,88
Mr. Haider Ali Khalid Mr. Tariq Bashir Cheema	IND PPP	32,727	5.	Mr. Muhammad Iqbal Lumberdar	PMI	(N) 31,328	5,	Mr. Noor Hussain Chatha	(Noor		6.	Mr. Sardar Ali MR. TAHIR BASHIR	IND PPP	1,04
Mr. Tahir Bashir Cheema Mr. Muhammad Hussain	PTI	97 81									8.	CHEEMA Mr. Muhammad Iqbal	IND	ī
Wariach Mr. Muhammad Nawaz Cheema	IND	51									9.		IND	1:1
3,410,411	*										11	Mr. Muhammad Yousal	IND	1
					-						13	Cheema i. Maulvi Ahmad Hassan	JUI(F	) :
	Valid	75,079				78,405				70,536 677				64,
	Reject					483				71.21	3			65.
	Total	75,643	į.	•		78,88				1,62,51				1,61
Registerede voters		1.87.012	2			1,78.65				(43.82%				(40.5
Percentage of votes polled to registered voters		(40,44%	)			(44.16%	)	حادثات الأراث		(4, title n	-			

_	1997				1993				1990				1988		
N			Votes polled	SI. No.			Votes polled	SI No			Votes polled	SI			Vote
	PP-222 Bahawalpur-V				PP-222 Bahawalpur-V				PP-222 Bahawalpur-V				PP-222 Bahawalpur-V		
1	Pirzada Muhammad Afzal Nizam	IND	27	15	Ms. Bushra Rehman	IND	194	Ĺ	SYED WASEEM AKHTAR	ш	32,382	Ų,	Haji Abdul Ghafoor	PML(I	MQ) 6
2	Raja M. Faisal Iftikhar	IND	47	2.	Mr. Paltoo Khan	IND	95	-2.	Mst. Tahira Khan	PDA	12.814	2.	District Programme Control	7000000000	av
3	Rao Raza-ur-Rebman	IND	31	3.	Dr. Syed Wasim Akhtar	PIF	5.312	3.	Malik Fazal Ahmad	IND	464	3.	Dr. Rao Akhtar Ali	NPP(K	
4	Mr. Rab Nawaz Khan	IND	523	4,	SYED TABISH ALWARI		V) 29,079	4.	Malik Imtiaz Hussain	IND	463	4.	Syed Tabish Alvari Syed Wascem Akhtar	IND	4,80
5	MR. SAMI ULLAH CHAUDHRY	PML(N	29,005	5.	Syed Gulzar Ahmed	IND	170	5.	Sardar Muhammad Aslam Khan	PDP	331	5.	MR. SHAHID MIRZA	ppp	16,83
6	Mr. Sohail Ahmed Pashi	IND	251	6.	Mr. Muhammad Sohail Iftikhar	IJМ	120	6.	Mr. Muhammad Saleh Siddigui	IND	100	6.	Sahibzada Farooq Anwar Abbasi	IND	10,598
7	Syed Tabish Alwari	IND	3,235	7.	Mr. Muhammad Farooq Malik	PPP	18,034	7.	Mr. Mumtaz Hussain Bazmi	IND	79	7.	Mst. Tahira Khan	IND	55
8	Syed Saced-ud-Din Ahmed	IND	90	2:				8	Syed Tabish Alwari	IND	75	8.	M. Z.C. T. L. D.D.	11/19	
9	Mr. Abdur Rashid Rao	IND	78					9.	Mr. Ayyaz Mehmood Khan Khakwani	IND	55	9.	Mr. Zafar Iqbal (Retd.) Mr. Abdul Muqeet Sheikh	IND	27 I 86
10	Qazi Muhammad Shahid	PTI	566					10.	Haji Muhammad Hashim Khan	PSP	46	10.	Mr. Muhammad Aslam	ANP	143
1.1.	Malik Habibullah Bhutta	PPP	7,496						Killin			11.	Mr. Muhammad Mehboob	IND	1,068
12	Maulvi Ziaul Hassan	PPP(SB	429						ω.			12.	Abbasi Mr. Muhammad Hashim	PA1	821
13.	Mr. Nasim Ahmed Khan	HPG	352									13.	Khan Mr. Musa Saced	JUI(F)	1,316
		Valid	42,130		×		53,004				46,809		ž.		
	¥1	Rejected					406				389				48,441 612
	77	Total	42,659				53,410				47.198	т			49,053
	Registerede voters Percentage of votes polled		1.38,013				1,28,696				1,16,569				1,14,702
	to registered voters	(	39.91%)				(41,50%)				(40,49%)				42,77%)

_	4000			_	1993				1990				1988		
SL	Names of contesting cane with party affiliation	lidates	Viites polled	SI.	Names of contesting cand		Votes olicd	SI. No.	Names of contesting candi with party affiliation		Votes polled	SI. No.	Names of contesting candid with party affiliation	lates:	Votes polled
No.					PP-223 Bahawalpur-VI				PP-223 Bahawalpur-VI				PP-223 Bahawaipur-VI		
	PP-223 Bahawafpur-VI				PP-225 Banawaipur- yr						20.100	1.	Ch. Muhammad Munir	TND	644
	Mr. Asghar Ali Razi	IND	102	ıl.,	Ch. Asghar Ali Razi	IND	63	1.	SYED SALMAN AHMAD GARDEZI		33,126				845
				121	CH, SAFDAR HUSSAIN	ppp	39,704	2	Ch. Safdar Hussain	PDA	24,896	2	Rana Ashiq Ali	IND	20,930
	Ch. Safdar Hussain	PPP	20,767	2.		IND	178	3.	Rana Ashiq Ali	IND	575	3.	SYED SALMAN	IND	205950
. 1	Ch. Muhammad Shakir	IND	82	.3.	Ch. Ghulam Muhammad	11912	1.750	1955	SMEAN ATTOOM SCORE				AHMAD GARDEZI	Captury	arre-
					Azeem	PML(N)	7,497	:4	Mr. Abdul Rehman Khan	IND	551	4.	Syed Abdul Qayyum	HII	115
6. 4	Haji Haq Nawaz Khan	IND	1,789	4.	Khan Muhammad Amin	PIME(IV)	1,9921	30	1111 (111111)				Hamdani		
	Abbasi					15.775	300					5.	Mr. Tariq Mahmood	IND	232
	Haii Muhammad Amin	IND	2,942	5.	Rana Ashiq Ali alias	IND	300								
	Khan Wain				Nanhu	44.650	100					6.	Mr. Muhammad Ozair	PDP	64:
	Rana Ashiq Ali	MWM	1.791	6.	Syed Tasneem Nawaz	IND	120						Chughtai		
0,	Rana Astriq Ari				Gardezi							7.		IND	9
	Rao Tariq Mahmood	IND	69	7.	Syed Salman Ahmed	PML(J)	17,802								
7.	Rao fariq Maniniolo	41160			Gardezi							8.	Mian Sajjad Hussain	IND	60
		PTI	231	8.	Malik Ahmed Nawaz	APML(	Z) 130					10.	Pirzada		
В.	Rao Abdul Ghafar Khan	E313	46.1	5.00								9.	of the second se	ppp	15.17
	a was a second college.	JUI(S)	1,759	9.	Maulana Hafiz Ghulam	MDM	2,488					7.	What Wadboot Finne	1000	
	Syed Abdul Qayyum	101(3)	17(7)	.0.0	Yasin										
	Hamdani	100 AT 100 TO	0.000		AMITTE										
	SYED IRFAN AHMED	PML(N)	25,879										14		
	GARDEZI		2.70												
L.	Syed Muhammad Awais	IND	239												
	Gardezi		25.0									15			
	Mr. Mahbooh Nawaz Khan	IND	475												
3.	Mr. Muhammad Aslam	IND	225												
4.	Malik Ahmed Nawaz	IND	56												
	Nangana														
5.	Malik Muhammad Riaz	IND	5,755								-				
479	Godden														N 45 15
							68,282	)			59.148	3			39,0
		Valid	66,963				561				545	5			6
		Rejected	1 519				200					_			20.2
			- Tenulo	_			68.84	3			59,693	3::			39,7
		Total	67,482								1.23.53	5			1,23.0
	Registerede voters		1,48,105				1,44,18	4			1,23,33,	40			-7
	Percentage of votes polled		2.650					87			(48.32%	1			(32.27
	to registered voters		(42.32%)				(47.75%	1			T. Marie	P			

rs.
5

_	1997				1993				1990				1988		
SI.	Names of contesting cand with party affiliation		Votes polled	SI.			Votes solled	SI. No.	Names of contesting cand with party affiliation		Votes polled	SI. No.	Names of contesting canc with party affiliation		Votes polled
	PP-224 Bahawaipur-VII				PP-224 Bahawalpur-VII				PP-224 Bahawalpur-VII				PP-224 Bahawalpur-VII		
	Ch. Abdul Rasheed	IND	34	ı.	Ch. Muhammad Jamil Johar	IND	85	18.	SYED MUHAMMAD SAJJAD HUSSAIN BUKHARI	m	31,856	L	Mr. Ikramul Haq Ghazi (Retired)	IND	16
		E-Val	1100		MR RIAZ AHMED	PPP	22,968	2.	Mr. Tarig Mahmood	PDA	13,973	2.	Chaudhry Akhar Ali	IND	3,323
2.	Rao Tariq Mahmood Mr. Riaz Ahmed	IND PPP	118 14,471	3,	Sardar Maqsood Hussain	IND	120		Mr. Riaz Ahmad	IND	11.735	3.	Chaudhry Abdur Rashid	IND	104
45.	Syed Mohammad Sajjad	NPP(WC	3) 246	4,	Gill Syed Sajjad Hussain	IND	8,593	4.	Mr. Muhammad Farooq Nawaz	IND	2,265	4.	Chaudhry Nazeer Ahmed Ramay	IND	119
5.	Hussain MR. MUHAMMAD	PML(N)	39,334	5.		IND	230	5.	Mr. Muhammad Yousuf Jalandhari	IND	409	5.	Haji Sadar Din	PAI	919
6.	AFZAL GILL Mr. Muhammad Hafeez	bLI	309	6.	Nasir Shah Mr. Abdul Rashid	IND	10,191	6.	Mian Muhammad Abdullah	IND	271	6.	Haji Umar Hayat	IND	1,662
	Fadai			7.	The production of the contract	PML(N	17,984	7.	Sardar Maqsood Hussain Gill	IND	167	7.	Rana Jameel-ur-Rehman	IND	1,637
				8.	Gill Mr. Muhammad Jalal Khan Daultana	IND	153	8,	Mr. Muhammad Saleem	IND	106	8,	Mr. Sultun Mahmood	IND	38
				9.		MDM	4,028	9.	Mr. Abdul Rasheed	IND	56	9.	Syed Muhammad Hameedullah Shah	IND	.68
								10.	Mr. Nadeem Iqbal Awan	IND	31	10.	Syed Muhammad Sajjad Hussain Bukhari	IND	14.480
												11,	MR. TARIQ MAHMOOD	PPP	15.36
												12.	Mr. Alam Hussain	IND	7,81
					9.							13.	Mr. Muhammad Jameel Jauhar	IND	1.1
												14.	Mr. Muhammad Azcem	IND	39
												15.	Mr. Nadeem Iqbal	BI	9.65
		Valid Rejecte	54,512 d 395				64,352 599				60.869 617				55,71 78
		Total.	54,907				64,951				61.486				56,49
	Registerede voters		1,40,995				1,36,007				1,25,246				1,25,00
	Percentage of votes polled to registered voters		(38.91%)				(47.76%)				(49.09%)				(45,19%

								-	1990				1988		
	1997				1993				A TO DESCRIPTION AND	idates	Votes	SI.	Names of contesting candid	dates	Votes polled
SL	Names of contesting cand	idates	Votes	Si.	Names of contesting candi with party affiliation	dates	Votes polled	SI.		1.	polled	No.	with party affiliation		ponco
No.	with party affiliation	1	polled	1800.		_			PP-225 Bahawainagar-I				PP-225 Bahawalungar-I		
	PP-225 Bahawalnagar-I				PP-225 Bahawalnagar-I				HAJI KHADIM	IJI	32,669	Ų,	Mr. Iruzza-ul-Haque	IND	2,729
ĭ.	Huji Khadim Hussain	IND	21,984	i.	Haji Khadim Hussain	PML(J		1.	HUSSAIN Mr. Muhammad Sardar	PDA	28,052	2.	HAJI KHADIM	Ш	26,212
	Syed Muhammad Asghar	PML(J)		2:	Mr. Ham-ud-Din	IND	202	3.	Khan Mr. Muhammad Iqbal	IND	715	3	HUSSAIN Mr. Muhammad Akram	PPP	21,49
3.	Shah Mr. Fazeel Ali MR. MUHAMMAD SARDAR KHAN	(Chatha) PTI PML(N)	873	3. 4.	Mr. Fida Hussain MR. MUHAMMAD SARDAR KHAN GADHOKA	IND PML(	776 N) 43,427	4.	Syed Misbah-ur-Rehman	JUI(F	) 279	. 4	Mr. Maqbool Ahmad Awaisi	Egna	
5.	WATTOO Mr. Muhammad Maqhool Mian Majeed Hassan	IND PPP(SB	656 107		GADIOA										
7	Wattoo Mr. Nisar Nazir	HPG	80					_			61,713	5			51.1
lie:	MANUAL STREET	Valid	58,368				64.551				61:	5			
		Rejecte	d 1,780				65,011	_			62,33	0			51.7
		Total	60.148				M2-11-	-			1,15,07	15			1,14,
	months and a second		1,33.765				1,25,392	2			(54.169				(45.23
	Registerede voters Percentage of votes polled to registered voters		(44.96%)				(51.85%	)			(34,10%	e)			

-	1997				1993				1990				1988		
SI. No.	The second of th		Votes polled	SI No			Votes polled	SI.			Votes polled	S			Vote
	PP-226 Bahawainagar-II				PP-226 Bahawalnagar-II	**			PP-226 Bahawalnagar-II				PP-226 Bahawalnagar-II		1000000
L.	Mr. Ahmed Shuja Malik	PML(Q)	1,670		NATION ACCUPATION ASSOCIATION				u-La				r - 220 Danawannagar-11		
2.	Sardar Shamus Raza Khan	PTI	646	2.	Ch. Niaz Ahmed DR. NOOR MUHAMMAD	IND	145	Į.,	MIAN SHAUKAT ALI	H	21,077	15	Mr. Abdul Yar Chishti	IND	3,85
		2.55	0.40	2.	GHAFFARI	PML	N) 22.740	2.	Mr. Muhammad Tariq	IND	15,063		Ch. Niaz Ahmad	IND	7,40
3.	Syed Alamdar Hussain	PPP(SB)	255	- 1	Rana Abdul Rauf	TATES	191909		Amin Hotiana						2,140
			*******	24792	Rana Abdui Raui	IND	4,249	33.5	Mr. Abdul Qadir Shaheen	PDA	13,400	3.	Mr. Suhail-ud-Din Ahmad	IND	8
4.	Mr. Abdul Sattar Zafar	HPG	550	4.	Syed Rashid Ahmad Shah	TATES		5545	www.				Tughral		
	Advocate	(0.00) (0.0)	220		Syco Rusina Amnad Shan	IND	95	4.	Mr. Ghulam Sadiq	IND	2,111	4.	Syed Muhammad Ahmad	IND	615
5.	Mr. Abdul Aziz Khun	PPP(ZAI	<ul><li>479</li></ul>	5.	Syed Mumtaz Alam Gilani	PPP	20.202		Action to the second se		17		Shah		
		CACCOTT STORY			oyes Manual Mani Ghan	PPP	20,293	3.	Mr. Muhammad Azam	IND	385	5.	MR. ABDUL QADIR	PPP	15,896
6.	Mr. Muhammad Siddique	PDP	129	6.	Sh. Fazal Elahi	IND	96	con.	www.company.com	Assessed to the second			SHAHEEN		
	Chohan				Service A Market Landing	HALD	50	6.	Haji Muhammad Jehangir	IND	300	- 6.	Mr. Kamal Khan Laleka	III	473
7.	Malik Maqbool Ahmed	IND	791	7.	Mr. Abdul Qadir Shaheen	IND	10	177.1	National Control of the Control of t	and the second					
8.	Maulana Mucen-ud-Din	JUI(S)	1,797		Mr. Muhammad Arshad	IND	31	7. 8.	Mr. Muhammad Siddique Syed Rasheed Ahmad	IND	168	7.	Mr. Muhammad Idrees	IND	121
	Wattoo				Khan	11110	-2.1	.0.2	Shah	IND	66	8.	Mr. Muhammad Sadiq	PMKP	4.467
9.	MIAN SHAUKAT ALI	PML(N)	27,467	9.	Mr. Muhammad Jahangir	IJМ	535	9.	Haji Ch, Muhammad	******			Khan		
	LALEKA				Khan	12114	4,55	3.	Akram	IND	30	9.	Mr. Muhammad Ali	IND	145
0,	Mian Manzoor Ahmed	PPP	16,302	10,	Mr. Muhammad Siddique	NDA	54		erenam.			14.507	Shahid		
	Mohal				Chohan							10.	Mian Amir Humza	IND	8,357
				11:	Mr. Muhammad Tariq	IND	39					200	Hotiana		
					Amin Hotyana							11.	Mian Farooq Ahmad	IND	212
				12.	Mr. Muhammad Abbas	IND	223					10	receive and a	000.0	
					Qureshi							1340	Mian Fazal Farid Laleka	PAI	7.139
				13.	Mr. Muhammad Abdullah	IND	860					13.	Mian Qari Muhammad	22000	
				uro f	Zakir Khan							15.55	Tayyab Wattoo	IND	168
				14.	Mian Shafqat Hussain	IN	7,532						rayyao wattoo		
				22	Khan Laleka										
					Mian Shaukat Ali Khan	IND	37								
					Laleka										
		Valid	50,086				23.520					_:			
		Rejected	1,507				56,939				52,600)				48.943
			34000				629				647				737
		Total	51.593				57,568				60 0 FF				
	Registerede voters		20.000	_		_		_			53,247				49,680
	Percentage of votes polled	1	.30,278				1,15,122				1,11,609			12	11,272
	to registered voters	C	39.61%)				en oue							"	
_			0.0000000000000000000000000000000000000				(50,01%)			(	47.71%)			(44	(65%)

1997				1993				1990				1988		
SL Names of contesting cu s. with party alfiliati		Votes polled	SI No.			Votes polled	SI. No.	Names of contesting candi with party affiliation		Votes polled	SI. No.	Names of contesting candi- with party affiliation		Votes, polled
PP-227 Bahawalnagar-III	1			PP-227 Bahawalnagar-III				PP-227 Bahawalnagar-HI				PP-227 Bahawalnagar-III		
KHAN SARDAR AHMAD KHAN	PML(N)	28,373	Ŋ.	Rao Ijaz Ali Khan	IND	9,419	t.	MIAN MANZOOR AHMED MOHAL	BIL	24,271	J.	Mr. Imtiaz Ali	IND	414
Rao Ijaz Ali Khan	PPP	19,556	2.	Sardar Ahmed Khan Aukuka	PML(N)	22,640	2.	Rao Ejaz Ali Khan	PDA	10,775	2.	Mr. Aziz-ur-Rehman	IM:	15,080
Mr. Muhammad Akram	IND	540	3.	Malik Inayatullah	MDM	3,103	3.	Mr. Sardar Ahmad	IND	8,239	3.	Mr. Ghulab Ali Chishti	PAI	3,46
Khichi			4.	MIAN MANZOOR AHMED MOHAL	PML(J)	24,733	4.	Rao Maratib Ali Khan	IND	5,888	4	MR. MANZOOR AHMAD MOHAL	ppp	27,60
				HINED MOUNT.			5,	Mr. Hamid Akhtar alias Khurram Maqbool	IND ~	3,286	5.	Mr. Nazîr Ahmad	IND	95
	Valid Rejected	48,469 1,235				59,895 462				52,459 627				47,51 52
	Total	49,704				60.357				53,086				48,03
Registerede voters		1,28,223				1,29,246		Ψ,		1,08,132				1,07,42
Percentage of votes polled to registered voters	- (	38.76%)			(	46,70%)				(49,09%)				(44.72%

18,7	82
16.0	150
50,8	(69
.6	74

	1997				1993				1990				1988		
SI. No.	Names of contesting cand with party affiliation		Votes polled	SI. No.	Names of contesting cand with party affiliation		Votes polled	SI. No.	Names of contesting can with party affiliation		Votes polled	SI. No.	Names of contesting cand with party affiliation		Votes polled
	PP-228 Bahawalnagar-IV				PP-228 Bahawalnagar-IV				PP-228 Bahawalnagar-IV				PP-228 Bahawalnagar-IV		
T.	Ch. Ghulam Rasool	IND	55	J.	Chaudhry Munawar Ali	IND	4,673	Į.	MR. MUHAMMAD TAHIR MEHMOOD	Ш	29,459	Î.	Mr. Asif Rashid	IND	176
	Mr. Hameed Ahmad Siddiqui	IND	3,119	2,	Mr. Abdul Sattar Bhutta	IND	469	2.	Mian Mumtaz Ahmad	PDA	26,603	2.	Pir Muhammad Akhtar Chishti	PAI	1,570
3.	Mr. Khadim Hussain	IND	186	3.	Mr. Muhammad Tahir Mahmood	PML(N)	16,392	3.	Maulana Bashir Ahmed Shad	IND	122	3.	Syed Khadim Hussain Hur	IND	161
4.	Mr. Siraj-ul-Munir Baddar	PTI	706	4,	Maulana Bashir Ahmad Shad	MDM	1,021					4.	Mr. Muhammad Tahir Mahmood	IND	13,293
5.	Mr. Muhammad Ameen Bhatti	PPP(SB	) 218	5.	MIAN MUMTAZ AHMAD	PPP	33,704						Mian Abdul Jamil Mudh	IND	837
6.	MR, MUHAMMAD JAMEEL	PML(N	E1 12021 1115										MIAN MUMTAZ AHMAD s/o MIAN ALLAH DAD	PPP	18,782
7	Malik Muhammad Riaz Tiwana	IND	355									7	Mian Mumtaz Ahmed s/o Mian Khan Muhammad	Ш	16,050
8.	Mian Mumtaz Ahmed	PPP	17,776					100							
		Valid Rejecte	49,258 d 956		· =		56,259 366	*: 5	N.		56.184 413				50,869 674
		Total	50,214				56,625				56,597				51,543
	Registerede voters		1,29,790				1,13,098				1,09,190		-		1,08,847
	Percentage of votes polled to registered voters		(38.68%)			(	50.07%)				(51.83%)				(47.35%)

-	*****			_	1993				1990				1758		
S		didates	Votes	SL No.	Names of contesting cand with party affiliation	idates	Votes polled	SI. No.	Names of contesting candi with party affiliation		Votes polled	SI. No.	Names of contesting candic with party affiliation	intes	Votes polled
No	pp-229 Bahawalnagar-V				PP-229 Bahawainagar-V				PP-229 Bahawalnagar-V				PP-229 Bahawalnagar-V		
L	MR. IMTIAZ ALI	PML(N)	36,884	1.	Ch. Abdul Ghafoor	PML(	N) -26,067	E.	CH. ABDUL GHAFOOR s/o CH. GHULAM	111	38,866	I.	Mr. Ahmad Nawaz Khan	IND	56
	LALEKA	IND	580	2	Ch. Muhammad Rafiq	IND	596	2.	MUHAMMAD Ch. Munir Ahmad	PDA	22,771	2.	Mr. M. A. H. Chaudhry	PAI	1.055
	Ch. Muhammad Rafique Gill Ch. Muhammad Sharif	IND	222	3.	Gill (Retired) Mr. Abdul Rashid	NDA	600	3.	Mr. Abdul Sattar Zafar	IND	1.185	3.	Mr. Abdur Razzaque	IND	110
	Mr. Khalid Iqhal Shad	IND	146	4.	Qureshi Qari Ghulam Sarwar	IND	71	4.	Hafiz Haque Nawaz	PAT	252	4.	Qureshi	PDP	1,957
	Mr. Muhammad Aslam	IND	377	5.	MR. MUHAMMAD	PPP	36,310	5.	Mr. Muhammad Munir	IND	115	5.	Mr. Abdul Ghafoor	PPP	27,983 32,267
5.	Suhota Mr. Muhammad Ashraf	PTI	567	6.	AFZAL SINDHU Mr. Muhammad Sharif	IND	1,834	6.	Barkat Ali	IND	82	6.	MR, ALI AKBAR MAZHAR WAINS Mr, Ali Muhammad	IND	
7.	Raza Mr. Muhammad Alzal	ppp	20,129	7.	Mr. Muhammad Azim Ullah	IND	2,373	7.	(Retired)	IND	63 49	76-	MI, All Mulanimas		
8.	Sindhu Mian Abdur Rasheed	IND	46	8. 9.	Mr. Moazam Ali Athur Maulvi Muhammad	IND	1,111	9.		PDP					
					Siddique			10.	The second of th	IND	- 31				co 200
		Valid Rejected	58,951 1,353				69,068 579				63,459 589				63,708 585
		Total	60,304				69,647				64,048	i).			64,293
	and the second contains	No.	1.45,609				1,28,657				1,21,752			8	1.20.548
	Registerede voters Percentage of votes poiled to registered voters		(41,41%)				(54.13%)			- 4	(52.61%	):			(53.33%)

	1997				1993				1990				1988		
SI.	Names of contesting cand with party affiliation		Votes polled	SI. No.			Votes polled	SI. No.	Names of contesting cane with party affiliation		Votes polled	ŠL No.			Votes polled
	PP-230 Bahawalnagar-VI				PP-230 Bahawalnagar-VI				PP-230 Bahawalnagar-VI				PP-230 Bahawainagar-Vl		
Į.	Ch. Shaukat Ali	IND	69	į.	Mr. Razaullah Sukhera	IND	224	j,	MR_MUHAMMAD BASHIR	Ш	37,589	Ь	Mr. Irshad-ni-Haq	IND	250
2.	Mr. Khalid Mahmood Akhtar	IND	79	2.	Sardar Muhammad Aslam Khan	PIF	2,275	2.	Mr. Muhammad Rauf Khalid	PDA	30,518	2.	Mr. Ashraf-ul-Islam	IND	147
3.	Mr. Zulfiqar Ali Buttar	IND	5,964	3.	Mr. Muhammad Javed Igbal	PML(N)	25.116	3.	Mr. Muhammad Zafarullah	IND	2.163	,3.	Mr. Iftikhar Ahmed	bbb	16,434
4.	Rana Aqeel-ur-Refirman Khan	PTI	568	4.	MR. MUHAMMAD RAUF KHALID	PPP	47,435	4.	Mr. Iftikhar Ahmad	IND	1.068	4.	Mr. Allah Yar	IND	8,224
5,	Rai Muhammad Aslam Kharal Qadri	PPP(SB		5.	Mr. Muhammad Siddique	NDA	634		Mr. Atta Muhammad	IND	320	5.	Ch. Muhammad Akbar	IND	1.656
6.	Mr. Raza Ullah	IND	142					6.	Mr. Arshad Ali	PAT	197	6.	Ch. Muhammad Siddique	LH	8.760
7.	Syed Abbas Haider Bukhari	IND	366									7.	Mst. Shahida Bano Begum	IND	260
8.	MR. MUHAMMAD ARSHAD	PML(N)	23,346									8.	Mr. Abdul Khaliq Chaudhry	IND	197
9.	Mr. Muhammad Ismail	IND	152									9.	MR. MUHAMMAD BASHIR	IND	27,682
10.	Mr. Muhammad Asghar	IND	366												
H:	Mr. Muhammad Bashir	IND	14,295						1.0						
12.	Mr. Muhammad Razaq Khan Mulkeera	IND	2,393												
13.	Mr. Muhammad Rauf Khalid	PPP	17.871										111		
14.	Mr, Muhammad Siddique	PSL	23					. ,							
		Valid	65,932				75,684				71,855				63,616
		Rejected					507				689				1.040
		Total	67,925				76,191				72,544				64,656
	Registerede voters Percentage of votes polled		1,50,437			,	1,47,552				1,32,048				1.30,661
	to registered voters		(45.15%)			(	51.64%)				(54.94%)				49,48%)

				-	1993				1990			1988		
SI.	1997 Names of contesting can		Votes polled	St. No.	Names of contesting card with party affiliation		Votes polled	Sl. No.	Names of contesting candidates with party affiliation	Votes polled	Sl. No.	Names of contening candid with party affiliation	0365	Votes polled
No.	with party affiliatio		ponteo	9,717	PP-231 Bahawalnagar-VII			7	PP-231 Bahawalnagar-VII			PP-231 Bahawalnagar-VII		
E C	PP-231 Bahawalnagar-VII haudhry Khadim Hussain tajwa	IND	1,021	l.	MR. TAHIR BASHIR CHEEMA	PPP	36,912	l.,	MR, MUHAMMAD III AKRAM Mr, Tahir Bashir Cheema PDA	31,060 24,224	1.	Ch. Abdul Rehman Kamboh Ch. Muhammad Yiqqoob	IND	2,09
2. H A 3. N	IAJI MUHAMMAD KRAM Ir. Sajjad Ahmad Ir. Tahir Bashir Cheema	IND	30,624 1,250 22,518	3. 4.	Mr. Muhammad Idrees  Mr. Muhammad Akram  Mr. Muhammad Javed Iqhal		(1) 23,154 439 634				3. 4.		IND PDP	4.3 2,0
				5.	Mr. Muhammad Shafiid	IND	0.59				6 7 8 9	MR. MUHAMMAD AKRAM Mr. Muhammad Ayub Mr. Muhammad Bashir Malik Saifullah Khan	IND IND IND	
		Valid Rejected	55.413 1,362				61,339 374			55,284 488	3			50
		Total	56,775				61,713			55,777	2			
	- a		1,21,485				1.10.487	-		1,06,42	7/			1.08
F	Registerede voters Percentage of votes polled to registered voters		(46,73%)				(55.86%)			(52.40%	)			(48.5

	1997				1993				1990				1988		
SI. No.	Names of contesting cand with party affiliation		Votes polled	SI.	Names of contesting cand with party affiliation		Votes polled	SI. No.	Names of contesting cand with party affiliation		Votes polled	SI. No.	Names of confesting ca with party affiliati		Votes
	PP-232 Rahimyar Khan-1				PP-232 Rahimyar Khan-I				PP-232 Rahimyar Khan-I				PP-232 Rahimyar Khan-l		
1.	Haji Ameer Nawaz	IND	5,789	Î.,	Khawaja Ghulam Sultan Mehmood Koreja	IND	70	l.	KHAWAJA MUHAMMAD ASGHAR KOREJA	Ш	21,329	Ťr	Jam Haji Khurshid Ahmad	PAI	586
2.	Khawaja Ahmad Ibraheem Koreja	PTI	421	2	KHAWAJA GHULAM MUHAMMAD AQIL KOREJA	PPP	36,756	2.	Mr. Ghulam Sultan Mchmood	PDA	14,733	2.	KH. MUHAMMAD ASGHAR KOREJA	IJĬ	17.977
3.	Khawaja Muhammad Asghar Koreja	PML(N	) 16,870	3.	Mr. Zaffar Ali Khan Langah	PML(N)	8,154	3.	Mr. Zafar Ali Khan Langah	IND	11,502	3.	Kh, Manzoor Ahmed	IND	196
4.	Sardar Zafar Ali Khun Langah	IND	6,294	4.	Mr. Muhammad Ali Khan	IND	198	4,	Mr. Dilawar Khan	PSP	144	4.	Mr. Siraj Ahmad	JUI(D)	1,102
5.	SYED MASOOD ALAM SHAH	PPP	19,500					5.	Malik Azeem Bukhsh	IND	138	5.	Sardar Nabi Bukshsh	IND	6,889
													Syed Ghulam Abid Mr. Zafar Ali Khan Langah	TNFJ PPP	33 14,168
												8.	Mr. Muhammad Nawaz (Retired)	IND	124
												9.	Malik Jindwada (Retired)	IND	506
		Valid Rejecte	48,829 d 2,203				45,178 508	H			47,846 601			7	41,581 666
		Total	51,032				45,686				48,447			151	42,247
	Registerede voters		1,44,307				1,40,947				1,21,658	×			1.21.628
	Percentage of votes polled to registered voters		(35.36%)				32.41%)				(39.82%)			.(	34.73%)

		1997				1993				1990				1988		
	SI. I	Names of contesting ca with party affiliati	ndidates on	Votes polled	S No			Votes polled	SI No	Names of contesting cand with party affiliation		Votas polled	SI. No.	Names of contesting candid with party affiliation	naces	Votes polled
	PP-2	233 Rahimyar Khan-l	1			PP-233 Rahimyar Khan-II				PP-233 Rahimyar Khan-II				PP-233 Rahimyar Khan-H		
	I. CHĀ ĀĦM	UDHRY MASOOD	PML(N)	38,689	Ĺ	Mr. Aftab Ahmed Bajwa	IND	41	1,	MR. MASOOD AHMAD	131	39,390		Ch. Abdul Rashid	IND	38
		Mahmood-ul-Hasan	IND	274	2.	Ch. Masood Ahmed	PML	(N) 29,520	2.	Rais Mushtaq Ahmad	PDA	29,632		Ch. Abdul Latif	IND	261
	3. Rai M	fushtaq Ahmed	IND	356	3.	RAIS MUSHTAQ AHMED	PPP	36,711						Haji Amir Nawaz	PPP	13,349
- 4	4. Rais N	Auhammad Iqbal	IND	156	4.	Syed Muhammad Azhar Shab	IND	1.363					4,	Haji Bashir Ahmad	IND	1.369
		Aushtaq Ahmad uhammad Samiullah	PPP IND	21,129 331	5, 6.	Syed Mazhar Ismail Mr. Abdul Latif	PIF	673 766						Rai Alllah Ditta (Retired)	IND	3,895 38
7	7. Major Hashn	(R) Farooq Ahmad ni	PTI	335	7.	Mr. Noor Muhammad Tanveer Awan	IND	568						Rais Ghulam Muhammad	IND	126
					8.	Mr. Waqar-ul-Hassan Shaheen	IND	41						Rais Mushtaq Ahmad	111	14,255
													10.	Syed Anwar Hussain Shamsi	IND TNF	
													11.		IND	362 257
													14		IND	
													15	, Mr. Noor Ahmed Tanveer	IND	365
			Valid Rejected	61,270 719				69,683 769		a		69,022 768			ď	54,894 796
			Total	61,989				70,452				69,790				55,690
		enede voters		1,87,530				1,81,443				1,60,269				1,52,286
		stered votes polled	(	33.05%)				(38.83%)				(43.55%)	19			(36,57%

_	1997				1993				1990				1988		
SI.	Names of contesting cand	, and the contract of	Votes offed	SI., No.	Names of contesting cand with party affiliation	idates	Votes polled	SI.	Names of contesting cano with party affiliation		Votes polled	SI. No.	Names of contesting cand with party affiliation		Votes polled
	PP-234 Rahimyar Khan-II				PP-234 Rahimyar Khan-II	I			PP-234 Rahimyar Khan-Il	П			PP-234 Rahimyar Khan-III		
	FF-254 Kamuryar Kuan-1. Khawaja Iqbal Farid	IND	73	I.	Dr. Muhammad Uhaid	PIF	1,560	1.	MIAN ABDUL SATTAR	HI	27.019	1.	Kh. Iqhal Fareed Koreja	PA1	11,625
	Koraija Mr. Rabnawaz Khan	IND	1,395	2.	Ullah SARDAR MUHAMMAD	PPP	29,284	2.	Sardar Muhammad Nawaz	PDA	17,123	2,	Syed Muhammad Azim Shah	LII	10.853
	Sardar Abdul Wahid Khan	IND	229	3.	NAWAZ KHAN Syed Masood Alam Shah	UM	8,213	3.	Khan Khawaja Iqbal Farced Koreja	IND	13,192	3,	Mr. Ghulam Asghar Khan Dashti	ppp	10.891
	Jatoie Sardar Muhammd Nawaz	ppp	26,257	4.	Mr. Mukhtar Ahmad	PSP	410		Kuleja			(4)	(Retired)	IND.	141
	Khan MR. ABDUL SATTAR	PML(N)	31,382	5.	Azad Jajvi Mian Abdul Sattar	PML(N	33,453					5.	MIAN ABDUL SATTAR	IND	17,330
6.	MIAN Mr. Ghulam Rasool	IND	282												
7.:	Mr. Muhammad Tariq Jatole	SNP	163												
8.	Mian Ishfaq Ahmed Qureshi	IND	56									_			50,84
		Valid Rejected	59,837 1 1,026				62,920 797				57,334 890				530
		Total	60,863				63,717				58,224				51,370
	Registerede voters	2000	1,46,289				1.41.479				1,28,230				1,28.22
	Percentage of votes polled to registered voters		(41.60%)				(45,04%)				(45.41%)				(40.06%

7007				1993		-		1990				7988		
St. Names of contestin	e candidates	Votes polici	St. No.	Names of confusting cand with party affiliation		Wiles	SI. No.	Names of contesting candid with party affiliation	lates	Votes polled	St. No.	Names of contesting candida with party affiliation		lotes folled
				PP-235 Rahimyar Khao-IV				PP-235 Rahimyar Khan-IV				PP-235 Rahimyar Khan-IV		
PP-235 Rahimyar Kh		743		SHEIKH MUHAMMAD		31,638	Į,	SH. MUHAMMAD	131	37,534	۲.	Mr. Ihsan Ahmed Sahri	NPP(K)	78
Sh Ahdur Rehman	HPG:		1122	ASLAM Mr. Ghulam Muhammad	IND	163	2.	ASLAM Ch. Atu Muhammad	PDA	13,133	2.	Ch. Atta Muhammud	PPP	8,336
SH, MUHAMMAD ASLAM	PML(N)			Fareedi Mr. Muhammad Arshad	IND	290	3.	Haji Ghulam Murtaza	JUP	620	3.	Haji Ian Muhammad	IND	25
Mr. Mehmood Arshad	PTI	894	34	Javaid	MDM	811	4.	Ch. Javed Rasool	(Noora	ni) 118	4.	Dr. Khalid Abdul	IND	21
Mian Muhammad Aslan Advocate	PPP	21,860	. 15	Malik Muhammad Yaqoob Mian Muhammad Aslam	PPP	29,400	5.		IND	44	5.	Rehman SH, MUHAMMAD	131	28,07
			5.	Minn Muhammad Asian	Cit	22.400	200	Rahi			6.	ASLAM Mian Abdul Haq	IND	19,96
										51,449	¥			56.92
	Valid Rejected	56.481 832				62,302 511				445				52
	Total	57.313	_			62,813				51.894				57,45
		1,60,828				1,52,594				1,36,824				1,36,80
Registerede voters Percentage of votes pol- to registered voters	ed	(35.64%)				(41.16%)				(37.93%)				(42,009

-	1997		-		1993				1990				1988		
SI.	Names of contesting cand with party affiliation		Votes polled	SI. No.	Names of contesting cand with party affiliation		Votes polled	SL No.	Names of contesting cane with party affiliation		Votes polled	Sl. No.	Names of contesting candi with party affiliation		Votes polled
_	PP-236 Rahimyar Khan-V				PP-236 Rahimyar Khan-V	1			PP-236 Rahimyar Khan-V	ri			PP-236 Rahimyar Khan-V		
	Mr. Saced Akhter	IND	207	Ís	Mr. Zahid Hussain	IND	328	1.	MAKHDOOM MUSHARAF HUSSAIN	BI	27,254	l.	Haji Muhammad Siddique	NPP(K)	
2.	Mukhdoom Ishfaq Ahmad	PPP	16,832 769	2.	Mr. Falik Shur Mr. Muhammad Hussain	IND PSP	216 117	2.	Makhdoom Altaf Ahmad Mr. Masood Ahmed	PDA IND	20,823 166	2. 3.	Mr. Zahid Hussain Surdar Muhammad	IND PPP	6,188 5,375
3. 4.	Mukhdoom Ijaz Ahmad MUKHDOOM KHUSROO			4.	Jatoi MAKHDOOM ALTAF	PPP	28,872	4.	Mr. Saeed Ahmad	IND	96	4.	Rashidullah Khan Syed Imam Mehdi Shah (Retired)	IND	121
	BAKHTIAR Mukhdoom Shamas-ud-	PTI	213	5.	AHMED Makhdoom Imad-ud-Din	PML	(N) 24,240					5.	Mr. Muhammad Salcem Gujjar	IND	20,44
6.	Din Mukhdoom Muhammad Israr Shah	IND	.58	6,	Mr. Haroon-ur-Rasheed	PIF	603					6.	MAKHDOOM ALTAF AHMAD Makhdoom Musharaf	PAI	11,18
7.	Mukhdoom Musharat Hussain	IND	10,470									7(0)	Hussain		
		Valid Rejecte	48,285 d 1,185				54,376 641				48,339 534				43,87 67
		Total	49,470				55,017				48,873				44.54
	Registerede voters		1,21,201				1,18,424				1.04,246	6			1,03,70
	Percentage of votes polled to registered voters		(40,81%)				(46.46%)				(46.88%)			-	(42.95%

					1993				1990				1988		
SL No:	Names of contesting cand with party affiliation		Votes polled	SI,	Names of contesting candio with party affiliation	intes	Votes polled	SI.	Names of contesting candi with party attitiation		Votes polled	Sl. No.	Names of contesting candida with party affiliation		Votes polled
	PP-237 Rahimyar Khan-V				PP-237 Rahimyar Khan-VI				PP-237 Rahimyar Khan-V	ı			PP-237 Rahimyar Khan-VI		
	Mr. Imtiaz Ahmed	PML(N)	44,119	1.	Alhaj Khalid Mahmood	IND	787	î.	CH, MUHAMMAD JAFFAR IQBAL GUJJAR	m	48,651	Ţ,	CHAUDHRY MUHAMMAD JAFFAR JOBAL	BI	37,84
		AQP	423	2.	Rahim MR, IMTIAZ AHMAD	PML(N	1) 42,851	2.	Dr. Muhammad Aslam	PDA	11.709	2.	Haji Munawar Ahmad	PAI	2,2
74	Ch. Ehsan Salcem Advocate	PTI	922	3.	Rais Sher Muhammad	PML(F	) 189	3.	Khan Narro Mr. Muhammad Yousaf	JUI(F)	332	3.	Mr. Abdul Rauf Rabbani	JUI(D)	2,4
	Ch. M. Ramzan Shama Advocate		123	4	Channa Mr. Abid Hussain Bajwa	PIF	1,396	4.	Ch. Iftikhar Ahmad	IND	254 89	4.	Mr. Irfan Abdullah	PPP	27.4
	Ch. Sultan Ahmed Dr. Tariq Mehmood	IND PPP	14,741	5.	Mr. Irfan Abdullah	ppp	27.862	5.	Mr. Mahmood Hussain	PSP	89				
	Chaudhry Mr. Muhammad Aslam	IND	588												
	Waraich Mr. Muhammad Faheem	HPG	742												
	Ahmed Mian Ijaz Amir	IND	120												70)
		Valid Rejected	61,778				73,085 530				61,035 420			- 1	
		Total	62.514				73,615				61,455				70,
		Tour	-				1.49.052				1,33,369				1.30,
	Registerede voters Percentage of votes polled to registered voters		(38.17%)				(49.39%)				(46,08%)				(54.12

_			100	_	1993				1990				1988		
SI.	Names of contesting candid with party affiliation		Votes polled	SI. No.	Names of contesting cand- with party affiliation	(dilion)	Votes offed	SI. No.	Names of contesting can with party affiliatio		Votes polled	Sl. No.	Numes of contesting can with party affiliation		Votes polled
_					PP-238 Rahimyar Khan-V	н			PP-238 Rahimyar Khan-V	711			PP-238 Rahimyar Khan-Vl	It.	
	PP-238 Rahimyar Khan-VII		**************************************		Mr. Pervez Allah Wasya	IND	964	Ĭ.	SYED ALI AKBAR	IJ1	37,306	,Î.	Sardar Ranjhe Khun	PPP	19,205
	MAHMOOD	PML(N)	38,690 12,359		Khan Jam Lai Bakhsh	IND	529	2.	MAHMOOD Mst Salma Gillani	PDA	16,923	2.	SYED AHMAD MAHMOOD	IND	34,996
2.	Malik Saced Manazar Muslim	PPP	12,359		Ch. Khadim Hussain	IND	106	3.	Syed Hussain Mahmood	IND	4,657	3.	Syed Ghulam Murtaza	IND	122
				1074	(Retired) Surdar Muhammad Aslam	ppp	23,967	4.	Mr. Allah Bakhsh alias	PSP	189	4,	Syeda Salma Geelani	IND	155
				579	Dahir Mr. Abdul Wahid	IND	76	5,	Faqir Muhammad Malik Saced Manzar	IND	90	5.	Mr. Ali Akber Mahmood	IND	24
				100	(Retired) MR, ALI AKBAR	PML(N	33,923	6.	Mr. Irshad Ahmad	JUI(F)	38	6.	Mr. Fatch Muhammad (Retired)	PAI	622
					MHMOOD Mr. Majid Amanat Ali	IND	426					7.:	Mr. Muhammad Ismail	IND	7
				8.	Makhdoom Athar	IND	89					8.	(Retired) Makhdoom Imad-ud-Din (Retired)	IND	[4]
				9.	Hussain Makhdoom Musharraf	IND	95					9,	Makhdoom Noor Ali	IND	4
				10.	Hussain Malik Muhammad Ishaq	MDM	3,203					10.	Shah (Retired) Malik Saeed Manzir (Retired)	IND	2
											59,203		(ASSISSED)		55,40
		Valid Rejecte	51,049 ed 1,122				63,378 811				605				55
		Total	52,171				64.189				59,808				55,95
	Registerede voters		1,44,093				1,41,721				1.29,503				1.29.350
	Percentage of votes polled to registered voters		(36.20%)				(45.29%)				(46.18%)				(43.26%

				1993				1990				1988		_
St. Names of contex to, with party	ing candidates	Votes polled	S		0.541-0.711-0	Votes offed	Sl. No.	Names of contesting cand with party affiliation		Votes polled	SL No.	Names of contesting candid with party altifiation	lates	Votes polled
		Invite-se.	11151		1711			PP-239 Rahimyar Khan-V	/IIII			PP-239 Rahimyar Khan-VII	i	
PP-239 Rahimyar	Khan-VIII			PP-239 Rahimyar Khan-				NAME OF TAXABLE PARTY.	IND	26,960	1	Mr. Bashir Ahmad	IND	254
Jam Abdul Karim	PTI	1,018	1.	Chaudhry Muhammad Sharif	IND	18	Skx	MR. SHAUKAT DAWOOD				Haji Faiz Muhammad	IND	60
Mr. Habib Ahmed R	han JND	10.438	2.	Mr. Habih Ahmad	IND	67	2.	Syed Ahmad Mehmood	131	24.464				9,449
Dhukkar MR, SHOUKAT	PML(N	36,027	3.	Dhukkar Mr. Hafeez Ahmed	IND	2.1	3.	Syed Mukhtar-ul-Hasan Gul	PDA	4.740	3.	Raja Mehfooz Ali	PP.	
DAWOOD		338	4.	Chaudhry Mr. Khalid Bin Saced	IND	17	4.	Sardar Muhammad Aslam	IND	100	4.	Rao Sajjad Ali	IND	26
Shaikh Abdul Halce			5.		PPP	720	5.	Dahir Rais Muhammad Bakhsh	IND	30	5	Rais Shabbir Ahmad	IND	13
Mr. Muhammad Aki Mirza	am HPG	1,166		Khan Leghan	IND	123	6.	Mr. Aziz Ahmad	IND	2.5	6.		IND	37
Mr. Muhammad Sha	rif IND	465	6.	Chaudhry Sharif					IND	16	7.	Leghari (Retired) Syed Ahmad Mehmood	IND	7.7
Mr. Muhammad Ab	sas IND	287	7.	MR. SHAUKAT DAWOOD	PML(N)	40,371	7.	Leghari				Syed Saleh Muhammad	IND	737
Abbasi			8		IND	612	8.	Raja Mehfooz Ali	IND	8	8.	Shah		15.018
			:9	Mr. Muhammad Amin	PIF	18,875					9.	SYED ALI AKBAR MEHMOOD	IND	
			110	Bajwa Mr. Mushtaq Ahmed	IND	30					10	Syed Mukhtar-ul-Hassan Gul	IND	390
			1/8/20	Khan Mughal							11	Syeda Salma Bibi	IND	1,70
											13		IND	13,82
											14	Bajwa Mr. Muhammad Taqi	IND	4
											15	Mr. Muhammad Siddique	IND	8
											17	10 TO	IND	2
												(Retired)		
						60.85	4			56,343				54,07
15	Valid Rejec	49,739 ted 864				57				449				
	Total	50,60	3			61,42	9			56,792				54,90
		1.44.19	_			1,41,38	8			1,19,730	Ŷ			1,17,4
Registerede voters Percentage of vote to registered voter		(35,09%				(43,45%	9)			(47,43%	)			(46.739

ø	т	7	7
k			

	1997				1993				1990				1988		
SI.	Names of contesting cand with party affiliation		Voies polled	St. No.			Votes polled	SI. No.	Names of contesting car with party affiliation		Votes polled	SI. No.	Names of contesting can with party affiliation		Votes
	PP-240 Rahimyar Khan-D	ķ	15		PP-240 Rahimyar Khan-IX				PP-240 Rahimyar Khan-l	ΙX			PP-240 Rahimyar Khan-IX		
Į.	Rais Mehbooh Ahmed	PML(N)	22,259	$\bar{I}_{\sigma}$	Sardar Anwar-ul-Haq Leghari	MDM	492	1.	MR. MUHAMMAD AZHAR	PDA	20,706	I,	Mr. Ahmad Nawaz (Retired)	IND	76
-	SARDAR RAFIQUE HAIDER LEGHARI	PPP	26,825	2,	Sardar Shafique Haider Khan Leghari	IND	84	2,	Sardar Muhammad Alamgir Khan	ш	15,992	2.	Rais Shabbir Ahmed (Retired)	IND	.44
3.	Sardar Shafique Haider Leghari	IND	672	3.	SARDAR MUHAMMAD AZHAR KHAN LEGHARI	PPP	33,311	3,	Sardar Rais Mehboob Ahmad	IND	8,521	3.	Sardar Rafiq Hyder Khan Leghari	UJI	444
4.	Sardar Muhammad Azhar Leghari	IND	313	4.	Syed Ahmed Mahmood	PML(N)	23,079	4,	Syed Abul Kalam Jilani	IND	403	4.	SARDAR MUHAMMAD AZHAR KHAN	ppp	25,449
5.	Sardar Nehal Khan Abbasi	IND	107	5.	Syed Kharib-un-Nahi Shah	PIF	130	5.	Mr. Nehal Khan Abbasi	IND	167	5.	Syed Ahmad Mehmood	IND	1.18
								6.	Sardar Rafiq Haider Leghari	IND	34	6.	Syed Khatib-un-Nabî (Retired)	IND	500
		2							-			7.	Syed Ali Akhar Mehmood (Retired)	IND	HON
												8,	Mr. Muhammad Alamgir Khan	IND	16,530
		Valid Rejected	50,176 818				57,096 511				45,823 531				43,263 565
		Total	50,994				57,607				46,354			Ŧ	43,828
	Registerede voters		1.35.343				1.24.726				1,12,371				1,12,043
	Percentage of votes polled to registered voters	-	37.67%)			. (	46.19%)				(41.25%)				(39.12%)

## DETAILED RESULTS OF ELECTIONS TO THE SEATS RESERVED FOR MINORITY COMMUNITIES IN THE PROVINCIAL ASSEMBLY OF THE PUNJAB

SI.		lates	Votes polled	SI. No.	Names of contesting candi- with party affiliation		Votes solled	SI. No.	Names of contesting candid with party affiliation	ates	Votes polled	St. No.	Names of contesting candida with party affiliation		Votes polled
-									West or defendancy a Page 1						
					SI	EATS RE			CHRISTIANS						
							(5 SE	ATS)							
										MAP	17,638	1	Mr. Aimal Khan	Pak.	7.214
9	Mr. Ashar Adial Sindhu	IND	1.743	1.	Mr. Ashar Adial Sindhu	IND	3.325	1.	BEGUM RAJ	Deleger.	155,495,505	***	AFARE FINESTER STREET	Masihi	
4,	Mit reside recide Constitution								HAMID GILL					Leagu	2
							1202		Mr. ADIL SHARIF GILL	PMI	15.146	2	Mr. Isreal Kniser	IND	3,587
2.	Mr. Eric Issac	APMP	8,701	2.	Mr. Afzal Khan	IND	815	2.	MR. JOHNSON MICHAEL		14,604	3.	Mr. Ashraf B. Gill	IND	2,251
	Mr. M. M. Shad	IND	1,501	3.	Mr. Iqbal Masih	IND	1,859	3.		IND	13,226	4.	Mr. Ijaz Masih alias Judge	IND	1,782
3.	Ms. Bashiran Bibi	IND	810	4.	Mr. Akram Sindhu	IND	878	4.	MR. PETER GILL	PUCE		5.	Mr. Iqbal Masih	IND	1.753
4:	BEGUM RAJ HAMID		13,959	5.	Mr. Alexander Gill	IND	317	5.	MR. QAISER IFRAHIM	POCI	10,577	37.	s/o Bhola Masih		
5.	GILL								SAROYA	IND	8,402	6.	Mr. Igbal Masih s/o	IND	759
	Mr. Pitris Ghani	IND	3,361	6.	Mr. Amin shahid Gill	IND	342	6.	Dr. Sheila B. Charles	LIND	0.404	200	Nawab Masih		
6.	Mr. Phris Cham	34340	24000						SOUR DE LA CASCACIO	AML	8,192	7.	Mr. Ilyas Javaid, Advocate	IND	5.197
_	MR. PETER GILL	IND	12,810	7.	Mr. Anwar Arther Bhatti	IND	2,899	7.	Ch. Haroon Futeh Jang	IND	7,995	8.	Mr. Alexander Gill	IND	7.48
7.		IND	1.037	8.	Mr. S. M. Dutt Chaudhary	IND	904	8.	Mr. Shamoon Qaiser		7,003	9	Mr. Amin Iqbal Gill	IND	324
81	Mr. Jeorge Mull	IND	18,242	9.	Mr. N. Naz	IND	3,931	9.	Mr, Simen Jacob	IND		10.	Mr. Anwar Taufique	IND	1,276
9.	MR. JOHSON MICHAEL	IND	2.380	10.	BEGUM RAJ HAMEED	MAP	13.131	10.	Padri Sharif Alam	PML	(H)6,434	132	Mr. Anwai murique	10000	
10;	Ch. Allah Ditta Masin	UND	4700	4.500	Gill					NA020	44.0		Mr. Anwar Jan Chaudhry	IND	435
		IND	1.105	11.	Mr. Pitras Ghani	IND.	4,999	13.0	Mr. Jan Khokhar	IND	5.711	11.	Mr. Eric Issac	IND	4.572
11.	Mr. Dani L.	IND	1.025	12.	Mr. Peter Sharif	IND	497	12.	Mr. Erick Isac	IND	5.347	12.	Miss Aelis alias Nighat	IND	446
12	Mr. Dilber Gill		2,626	13.	MR. PETER GILL	IND	13,363	13.	Mr. Noor Elahi	IND	5,021	13.	Mr. M. Paul Chaudhri	IND	1,69
13.	Mr. Zulifiqar Masih	IND	1,637	14	MR. JHONSON	IND	18,896	14.	Mr. Saleem Aftab	IND	4,755	14.	Mr. M. Paul Chaudini	111995	.1000
14.	Mr. Dawood F. Awan	IND	1,037	14.	MICHAEL.						10.000	85	NA NO INCIDENCE	IND	4.19
			19.994	15.	Mr. Javed S. Bhatti	IND	421	15.	Mr. Qeemti Yousaf Gill	IND	4,498	15.	Mr. M. Bashir Ishaq	IND	2.11
15.	MR. RUSTAM C. QAISER	PMP	1.748	16.	Ch. Diljeet Lal	IND	148	16.	Mr. Samuel Habib Gill	IND	4.035	16.	Mr. M. B. wilson	IND	50
16.	Mr. Rafiq Akhtar Bhatti	PMI		17.	Ch. Samson Samual	IND	307	17.	Mr. Khuram Mehdi Khan	IND	4,015	17.	Mr. Arther	UAL	200
17.	Mr. Sarwar Mashih	IND	3,078	10.25	Sindhu							19/00/	== 2 = 2	IND	1.23
			6.050	18.	Ch. Fatch Jang	IND	9,454	18.	Mr. Mehnga Masih	IND	3,920	18.	Babu Noor Masih	IND	3.14
18.	Mr. Saleem Aftab	IND	5.052	19.	Ch. William Masih	IND	2,965	19.	Mr. Zia Khokhar	APC		19.	Mr. Barkat Masih	IND	1.86
19.	Mr. Shamoon Qaiser Bhatti	IND	5,057	20.	Ch. Haroon Fateh Jang	IND	5.550	20.	Mr. Zafar Iqbal	IND	3,669	20.	Mr. Barkat Masih Khan	IND	
20.	Mr. Tariq Javed Tariq	IND	2,085	20.	Ch. Younis Joseph	IND	1.261	21.	Mr. Asghar Hayat	IND		21.	Mr. Bashir Kundan	IND	
21.	Mr. Tahir Shawal	IND	10,017		Mr. Hameed Sadiq	IND	1,960	22	Major (Retd.) Victor	IND	3,467	22.	BEGUM RAJ HAMID	IND	10,40
22	Mr. Tahir Naveed	IND	2,957	22	Mr. maniecu Saurq	42.00			Samuel				GILL	TATES	4.40
		-	50.0000	1600	Mr. Khawar Gull	IND	3,978	23.	Mr. Dilawaiz Shahid	PCN	IP(J) 3,371	23.	Padri Amos Maund	IND	4,40
23	Mr. Abid Sultan Masih	IND	7,373	23.	ME Knawar Gun	The	24.00							****	100
	Athwal			500	CANADO GARAGO SE ANTA MENANCIA CANADO	IND	664	24.	Mr. Nascer	IND		24.	Mr. Patris Musih	IND	
24	Mr. Abid Gill	IND	1.289	24.	Mr. Danial Tasleem	IND	99	25.	Ch. Nemat M. Masih	IND	2,912	25.	Mr. Peter Gill	IND	
25	The second section of the second section is	IND	14,653	25.	Dr. W. Shafique Khan	IND	9,673	26.	Mr. Younis Masih	IND	2,895	26.	Mr. John Khokhar	IND	6,03
26		IND	1,011	26.	DR. SHEELA B.	TMD	9,073	241.60	WATER AND MINISTER CO.						
46					CHARLES										

1990

1988

420

10

38,523

(36.28%)

					1993				1990				1988		
SI.	Names of contesting candic with purty affiliation	lates	Votes polled	SI. No.	Names of contesting cand with party affiliation		Votes polled	Sl. No.	Names of contesting cand with party affiliation	lidates n	Votes polled	SI. No.	Names of contesting candida with party affiliation	es	Votes polled
					SEAT RESERV	ED FO	OR HINDU	US A l' leat)	ND SCHEDULED CAS	TES					
1. 2. 3. 4. 5. 6. 7. 8. 9. 10. 11. 12. 13. 14. 15. 16. 17. 18.	Mr. Aatam Mr. Urjan Jee Mr. Andru Jee Mr. Andru Jee Mr. Bakhsha Ram Mr. Bakhsha Ram Mr. Bahya Ram Anjum Mr. Pannu Ram Mr. Jay Ram Mr. Dongar Das Mr. Rasham Lal Mr. Tota Jee S/o Tulshajee Mr. Kaan Jee Mr. Kisha Bam Mr. Gordhan Das Lala Mehr Lal Bheel Mr. Munawar Lal Mr. Hari Chand	E DE LE DE L	75	1. 2. 3. 4. 5. 6. 7. 8. 9. 10. 11.	Engineer Ashok Kamar Mr. Bherbal Ram Mr. Bherbal Ram Mr. Bhaya Ram Anjum Mr. Khanu Ji Dr. Pehlaj Ram Mr. Donger Das Mr. Raisham Lal Mr. Soorta Ram Mr. Kaloo Ram LALA MEHR LAL BHEEL Mr. Laloo Ram Mr. Murti Lal Mr. Murti Lal	INE	3,000 77 50 2,239 505 50 431 50 1,918 50 1,491 50 1,274 51 3,045 50 56 50 276	1. 2. 3. 4. 5. 6. 7. 8. 9. 10. 11.	MR. SURTA RAM Mr. Dongar Das Lalta Mehr Lal Bheel Mr. Raisham Lal Mr. Munshi Ram Mr. Aatam Mr. Lehlad Rai Premy Mr. Khaita Ji Mr. Arjin Jee Mr. Umar Lal Mr. Faqira Ram Mr. Pannu Ram Mr. Pannu Ram Mr. Birbal Ram	IND	5.375 3.927 2.104 1.891 1.532 1.209 787 35 27 25 20	1. 2. 3. 4, 5. 6. 7. 8. 9. 10.	Mr. Juma MR. DONGAR DASS Mr. Deya Ram Mr. Raisham Lal Mr. Sooria Ram Mr. Umar Lal Mr. Esa Ram Mr. Khaita Jee Mr. Qaiser Ram Lala Mehr Lal Bheel Mr. Munshi Ram	IND IND IND IND IND IND IND IND IND IND	404 3.281 120 2.415 3.192 20 122 966 69 1,912 1.309
	Va Reject	did ed	11,591				15.912 74				16,968				13,97

15,986

41,971

(38.09%)

11.711

43,654

(26.83%)

Total

Registered voters Percentage of votes polled to registered voters

39,029

(43.48%)

	1997				1993				1990				1988		
SI. No.	Names of contesting cand with party affiliation		Votes polled	SL No.	Names of contesting cand with party affiliation		Votes polled	SI. No.			Votes polled	St No			Votes polled
			SEA	TRES	SERVED FOR SIKH, B	UDHIS	T DADS	I CO	MAHINITHES AND OT	HED N	ON ME	CI IN	(e		
			Jure	I MIA	JEK TED TOK SIKIL, D	CDH		Seat)	WINTENNIES AND OT	THE R. IV	ONWO	SLIV	is		
1,	Mr. Oam Parkaysh Nirayan	IND	43	I.	Mst. Pathani Mehr Lal	IND	5	1.	MR. DARAYUS PESTONJI	IND	405	J <sub>e</sub>	MR. DARAYUS PASTONJI	IND	100
2.	Mr. Pathani Mehr Lal	IND	01	2.	MR. DARAYUS PESTONJI	IND	554	2.	Mrs. Pathani Mehr Lal	IND	270	2.	Mr. Rajinder Singh	IND	69
3.	MR. DARAYUS PESTONJI	IND	424	3.	Mr. Rajindar Singh	IND	31	3.	Mr. Khudadad Behram Irani	IND	30				
4	Mr. Rajander Singh	IND	2	4.	Mr. Rajoo Ram	IND	207								
5.	Mr. Raju Ram	IND	2												
6.	Mr. Naam Singh	IND	310												
7.	Mr. Nachal	IND	19												
	Vali Rejecte	id d	810				797	П			705				169
	Tota	1	810				797				705				169
	Registered voters Percentage of votes polled to		2,306				1,467				1.184				.417
	registered voters		28.27%)				(54.33%)				(59,54%)				40.53%)

								Contac				1988		
1997				1993				1990						
SL- No.			Votes polled	Sl. No.	Names of contesting candi with party affiliation	dates	Votes polled	51. No.	Names of contesting candid with party altitlation	ates	Votes polled	SI. No.	Names of contening candidor with party all illusion	y Votes polici
			şalı	SE	AT RESERVED FOR P LAHORI GRO	ERSON	HO CAI	NGI LL TI Seat)	NG TO THE QUADIAN HEMSELVES AHMADIS	GROS)	OUP OR			
E	Mr. M. A. Shahid	IND	85	E	Mr. Tanveur Ahmad Butt	IND	45	E	MALIK NAEEM-UD- DIN KHALID	IND	8.4	И	CH, PIR BAKHSH	Elected Un-apposed
		IND	13	2	Mst. Samina Kausar	IND	27	2.	Mr. Nacem Ahmed	IND	66			
	Dr. Nawazash Ali	IND	100	3	Mr. Rashid Ahmad	IND	3	3:	Mian Ashiq Hussain	IND	22			
	Mr. Riaz Ahmed	IND	491	4.	Mr. Navced Nazir	IND	38	4.	Mr. Khalid Hameed Khan	IND	8			
	Syed Muharak Ali Shah		24	5.	Mr. Muhammad Akhtar	IND	2	5.	Diffilly Tan articles over a contract of					
5.	Mr. Ghulam Shabbir	IND	2	6.	Mr. Muhammad Hanif	IND	1	6.	Mr. Abdul Rashid	IND	Ť			
$5_{\nu}$ .	Mr. Farooq Umar	10832	-	67,0	Raja									
	000 4 2442	IND	Y	199	Malik Abid Khan	IND	_	7.	Mr. Shahid Iqbal Butt	IND				
7	Mr. Muhammad Akhtar	IND	3	8.	MALIK NAEEM-UD-	IND	244							
8.	Mr. Muhammad Afzal	TIMES		.43%	DIN KHALID									
9.	MALIK NAEEM-UD- DIN KHALID	IND	526	9.	Mr. Muhammad Aslam Mangat	IND	206							
	-	e territal	1.040				566				182			
	Valid Rejected		1,070				8				-			
	Rejec	Ten.	.4.				_				100	-		
	Total		1.074				574				182			
	Registered voters Percentage of votes polled to registered voters		5,341				3,411				2,704	140		
			(15.35%)				(16.83%)				(6.73%)			